

THE **Essential**CHROMATOGRAPHY & SPECTROSCOPY CATALOG

2011 2012

LC AND LC/MS PAGES 710-1057





LC AND LC/MS



In this Chapter

Parts and Supplies

- **712** Bio-inert Supplies
- **716** General Supplies
- 739 Pump Supplies
- **752** Autosampler Supplies
- **758** Fraction Collector Supplies
- **762** Valve Supplies
- **772** TCC Supplies
- **775** Detector Supplies
- **787** LC/MS Supplies

LC and LC/MS Columns

- **796** HPLC Column Selection
- **806** Cartridge Column Systems
- 818 Columns for Analytical HPLC
- 891 Columns for Special Applications
- **916** Preparative HPLC Columns and Flash Chromatography
- **945** GPC/SEC Columns and Calibrants
- 996 Biosolutions and Columns for Biologic Characterization

LC and LC/MS Troubleshooting

1052 HPLC Troubleshooting

1056 LC/MS Troubleshooting

LC and LC/MS Applications

- **1059** BioPharmaceutical Applications
- **1076** Chemical/Industrial Applications
- **1079** Environmental Applications
- **1088** Food and Consumer Product Applications
- 1102 Pharmaceutical Applications





Agilent 1260 Infinity Bio-inert Quaternary LC Supplies



For your challenging bio-molecule analyses, the new 1260 Infinity Bio-inert Quaternary LC System sets new standards in performance, reliability, and robustness. Analysis of proteins and biotherapeutics usually presents the most challenging solvent conditions for any LC instrument. In addition, bio-molecules tend to bind unspecifically to surfaces, requiring tedious procedures. To address these needs, Agilent designed this application-specific LC instrument for bio-molecular analysis — without any compromise in performance — built on the proven Agilent 1200 Infinity platform technology.

100% Bio-inert

The Agilent 1260 Infinity Bio-inert Quaternary LC features bio-inertness for all components without exception. The sample flow path through autosampler, capillaries and a variety of detectors are completely metal-free, with only PEEK and ceramic components coming into contact with your bio-molecule. Thus, the uncertainty of secondary interaction for proteins and peptides with surfaces which can result in peak tailing, low recovery and decreased column lifetime is minimized – and your confidence maximized.

1260 Bio-inert Quaternary Pump Parts

Description	Part No.
Bio-inert purge valve	G5611-60061
Bio-inert active inlet valve	G5611-60025
Bio-inert cartridge for active inlet valve, 600 bar	G5611-60020
Bio-inert outlet ball valve	G5611-60067
Sapphire piston	5067-4695
Bio-inert piston seal	G5611-21503
Bio-inert wash seal	0905-1731
Bio-inert seal keeper	G5611-26210
Bio-inert support ring	G5611-63010

1260 Bio-inert High Performance Autosampler Parts

Description	Part No.
Bio-inert 2 position/6 port injection valve	5067-4131
Rotor seal, 3 grooves, max 600 bar	0101-1416
Bio-inert stator	5068-0060
Stator face, ceramic	0100-1851
Bio-inert needle assembly	G5667-87200
Tool for needle adjustment	G5667-40500
Bio-inert seat assembly, 0.17 mm ID, 100 mm	G5667-87017
Sapphire piston, 100 μL	5067-4695
Bio-inert piston seal	G5611-21503

1260 Bio-inert Valve Parts

Description	Use With	Part No.
Bio-inert rotor seal, PEEK	Bio-inert 2 position/6 port switching valve	0101-1409
Bio-inert stator	Bio-inert 2 position/6 port switching valve	5068-0060
Stator face, ceramic	Bio-inert 2 position/6 port switching valve	0100-1851
Bio-inert rotor seal, PEEK	Bio-inert 8 position/9 port switching valve	5068-0043
Bio-inert stator	Bio-inert 8 position/9 port switching valve	5068-0042
Bio-inert stator face	Bio-inert 8 position/9 port switching valve	5068-0091
Bio-inert rotor seal, PEEK	Bio-inert 4 column selection valve	5068-0045
Bio-inert stator	Bio-inert 4 column selection valve	5068-0044
Bio-inert stator face	Bio-inert 4 column selection valve	5068-0093

1260 Bio-inert 2 Position/6 Port Manual Injection Valve Parts

Part No.
5067-4158
0101-1409
0100-1851
5068-0060
0101-1241
0101-1240
0101-1239
0101-1238
0101-1242
0101-1237
0101-1236
0101-1235
0101-1234
0101-1230
0101-1227
0101-1226

1260 Bio-inert Detector Parts

Description	Use With	Part No.
Bio-inert standard flow cell, with RFID tag, 10 mm, 13 μL, 120 bar	G1315C/D and G1365C/D	G5615-60022
Bio-inert max light cartridge cell, 60 mm, 4.0 μL, 60 bar	G4212A/B	G5615-60017
Bio-inert max light cartridge cell, 10 mm, 1.0 μL, 60 bar	G4212A/B	G5615-60018
Bio-inert FLD flow cell	G1321B	G5615-60005
PEEK tubing, 0.18 mm ID, 1.5 m		0890-1763

1260 Bio-inert Fittings

Description	Part No.
Bio-inert union, 600 bar, 10-32 with PEEK insert	5067-4741

714

1260 Bio-inert Titan Capillaries

From	То	ID (mm)	Length (mm)	Material	Fittings/Connection	Part No.
Pump Autosampler		0.17	400	Titan	Pre-swaged	G5611-60500
		0.17	700	Titan	Pre-swaged	G5611-60501
Pump	Manual injection valve	0.17	900	Titan	Pre-swaged	G5611-60502
Injection valve	Metering device	0.17	160	Titan	Pre-swaged	G5611-60503
Damper	Pump head Piston 1	0.6	234	Titan	Pre-swaged	G5611-67301
Outlet ball valve	Damper	0.6	248	Titan	Pre-swaged	G5611-67300

1260 Bio-inert PEEK/Stainless Steel Capillaries

ID (mm)	Length (mm)	Material	Fittings/Connection	Part No.
0.17	100	PEEK/stainless steel	Without fitting	5067-4777
0.17	150	PEEK/stainless steel	Without fitting	5067-4778
0.17	200	PEEK/stainless steel	Without fitting	5067-4779
0.17	300	PEEK/stainless steel	Without fitting	5067-4780
0.17	400	PEEK/stainless steel	Without fitting	5067-4781
0.17	500	PEEK/stainless steel	Without fitting	5067-4782
0.17	100	PEEK/stainless steel	Male to male, pre-swaged	G5667-60502
0.17	150	PEEK/stainless steel	Male to male, pre-swaged	G5667-60503
0.17	200	PEEK/stainless steel	Male to male, pre-swaged	G5667-60504
0.17	300	PEEK/stainless steel	Male to male, pre-swaged	G5667-60505
0.17	400	PEEK/stainless steel	Male to male, pre-swaged	G5667-60500
0.17	500	PEEK/stainless steel	Male to male, pre-swaged	G5667-60501

Tips & Tools

More information is a click away. We have a variety of educational primers, application notes, maintenance guides, and literature available from Agilent for free.

To learn more, visit www.agilent.com/chem/OnlineLibrary



GENERAL LC SUPPLIES

Agilent offers a wide range of supplies for operation and maintenance of LC systems. These products have been carefully designed or selected by Agilent to work with your Agilent instruments for maximum performance and uptime.

LC Capillaries and Tubing

Stainless Steel Capillaries

- Made of flexible stainless steel (0.6 mm OD) with 1/16 in. OD tubing at both ends to accept standard fittings
- Pre-swaged fittings are assembled according to Swagelok specifications

Stainless Steel Capillaries for 1100/1200 LC Systems

From	То	ID (mm)	Length (mm)	Material*	Color Code	Fittings/Connection	Part No.
Pump	Autosampler	0.17	600	SS	Green	Pre-swaged	G1312-67305
		0.25	130	SS	Blue	Pre-swaged	01090-87308
Uni 1 m 1 m		0.25	320	SS	Blue	Pre-swaged	79835-87638
		0.17	500	SS	Green	Non-swaged	G1328-87600
	Manual valve	0.17	900	SS	Green	1 end pre-swaged	G1329-87300
	Universal	0.25	700	SS	Blue	1 end pre-swaged	01018-67305
	1 multi assembly	0.6	173	SS		Male to male	G1361-67300
	1 multi assembly	0.6	175	SS		Male to male	G1361-67301
	Restriction capillary			SS		A/A	G1312-67302
SSV/MCGV	AIV		Pre-swaged	PTFE		Pre-swaged	G1311-67304
OBV	Piston 2	0.6	230	SS		Pre-swaged	G1312-67300
Mixing capillary	Damper	0.17	495	SS	Green	Pre-swaged	G1312-67304
Damper	Mixer	0.25	130	SS	Blue	Pre-swaged	01090-87308
Damper	Purge valve			SS		A/A	G1312-67301
Filter	EMPV			SS		A/A	G1375-87400
Needle seat	Injection valve			SS		-C	G1329-87101
EMPV	Next module	0.6	400	SS		Male to male	G1361-67302
EMPV	Multi assembly	0.5	160	SS		Male to male	G1361-67303

^{*}SS = stainless steel

(Continued)

Stainless Steel Capillaries for 1100/1200 LC Systems

From	То	ID (mm)	Length (mm)	Material*	Color Code	Fittings/Connection	Part No.
Union	EMPV2	0.6	111	SS		Male to female	G1361-67304
Union	Mixer	0.6	40	SS		Male to female	G1361-67305
EMPV1	Union	367	0.6	SS		Male to female	G1361-67306
Autosampler	Column	0.12	180	SS	Red	1 end pre-swaged	G1313-87304
		0.12	280	SS	Red	1 end pre-swaged	01090-87610
		0.12	105	SS	Red	1 end pre-swaged	01090-87611
		0.17	180	SS	Green	1 end pre-swaged	G1313-87305
		0.17	280	SS	Green	1 end pre-swaged	01090-87304
		0.17	800	SS	Green	1 end pre-swaged	01048-87302
		0.17	130	SS	Green	1 end pre-swaged	01090-87305
		0.5	600	SS			G2260-87300
Manual valve	Column	0.17	500	SS	Green	Non-swaged	G1328-87600
Column compartment	Column	0.12	70	SS	Red	1 end pre-swaged	G1316-87303
Detector	Waste	0.17	90	SS	Green	Non-swaged	G1316-87300
Column	DAD	0.12	150	SS	Red	Pre-swaged	G1315-87312
		0.17	380	SS	Green	Pre-swaged	G1315-87311
Column	VWD	0.18	40	PEEK	Inlet capillary, 0.17 mm ID, 600 mm long	With fittings	5062-8522
		0.12	105	SS	Red	Without fittings	5021-1820
		0.12	150	SS	Red	Without fittings	5021-1821
		0.12	280	SS	Red	Without fittings	5021-1822
		0.12	400	SS	Red	Without fittings	5021-1823
		0.12	70	SS	Red	1 end pre-swaged	G1316-87303
		0.17	105	SS	Green	Without fittings	5021-1816
		0.17	150	SS	Green	Without fittings	5021-1817
		0.17	280	SS	Green	Without fittings	5021-1818
		0.17	400	SS	Green	Without fittings	5021-1819
		0.17	90	SS	Green	With fittings	G1316-87300
VWD	Waste	0.25	48	PEEK	Waste capillary, PEEK, 0.25 mm ID	Without fittings	5062-8535
Injector valve	Waste	0.25	120	SS	Blue		G1377-87301
Injector valve	Prep head	0.5	160	SS			G2258-87301
Description		ID (mm)	Length (mm)	Material*	Color Code	Fittings/Connection	Part No.
Stainless steel capillar	У	0.12	210	SS	Red	Pre-swaged	G1316-87328
Stainless steel capillar	У	0.17	250	SS	Green	Pre-swaged	G1367-87304
Stainless steel capillar	У	0.12	250	SS	Red	1 end pre-swaged	G1373-87300
*SS = stainless steel							

^{*}SS = stainless steel

Stainless Steel Capillaries for 1260 Infinity LC and 1200 Rapid Resolution LC Systems

From	То	ID (mm)	Length (mm)	Connection	Fittings	Part No.
Pump	Autosampler	0.17	400	Male to male	Pre-swaged	G1312-87303
	Cooled autosampler	0.17	700	Male to male	Pre-swaged	G1312-87304
Damper	Pressure sensor	0.17	150	Male to male	Pre-swaged	G1312-87305
Damper	Mixer	0.17	105	Male to male	Pre-swaged	G1312-87306
Mixer	Outlet valve					
Column	Flow cell	0.17	150	Male to female	Non-swaged	G1315-87303
Cell out	MS	0.12	500	Male to male	1 end pre-swaged	G1315-87307
DAD heat exchanger capillary	1	0.17	310	Male to male	1 end pre-swaged	G1315-87319
DAD heat exchanger capillary	1	0.12	310	Male to male	1 end pre-swaged	G1315-87339
Valve	Valve	0.12	100	Male to male	Non-swaged	G1316-27301
Micro valve	Regeneration pump	0.12	130	Male to female	Non-swaged	G1316-87304*
WPS	Micro valve	0.12	340	Male to male	1 end pre-swaged	G1316-87305 ³
Micro valve	Heat exchanger	0.12	75	Male to male	Non-swaged	G1316-87306 ³
TCC	MS	0.12	500	Male to male	1 end pre-swaged	G1316-87309
VWD						
Column	DAD cell	0.12	50	Male to female	Non-swaged	G1316-87312
		0.12	70	Male to female	Non-swaged	G1316-87313
		0.12	90	Male to female	Non-swaged	G1316-87314
		0.12	130	Male to female	Non-swaged	G1316-87315
		0.17	150	Male to female	Non-swaged	G1315-87303
WPS	TCC	0.12	170	Male to male	Non-swaged	G1316-87316
		0.12	210	Male to male	Non-swaged	G1316-87317

 $^{^{*}0.8 \}text{ mm OD}$ stainless steel capillaries — use 0.8 mm ID fittings

(Continued)

718

Stainless Steel Capillaries for 1260 Infinity LC and 1200 Rapid Resolution LC Systems

From	То	ID (mm)	Length (mm)	Connection	Fittings	Part No.
Cooled WPS	TCC	0.12	300	Male to male	Non-swaged	G1316-87318
		0.12	340	Male to male	Non-swaged	G1316-87319
Column	Cooler (50-150 mm column)	0.17	105	Male to male	Non-swaged	G1316-87321
	Cooler (20-30 mm column)	0.17	170	Male to male	Non-swaged	G1316-87323
Micro valve	Detector	0.12	75	Male to female	Non-swaged	G1316-87326*
Column	DAD cell	0.12	170	Male to female	Non-swaged	G1316-87327
WPS	10 port valve	0.12	210	Male to male	Pre-swaged	G1316-87328*
10 port valve	Column	0.12	100	Male to male	Non-swaged	G1367-87303*
WPS	TCC	0.17	250	Male to male	Pre-swaged	G1367-87304
Description		ID (mm)	Length (mm)	Connection	Fittings	Part No.
DAD heat exchanger of	apillary	0.17	310	Male to male	1 end pre-swaged	G1315-87319
DAD heat exchanger of	apillary	0.12	310	Male to male	1 end pre-swaged	G1315-87339
Absorber capillary, 500) μL	0.17	1770	Male to male	Pre-swaged	G1312-87300
Calibration capillary as	sembly					G1312-67500
Stainless steel restriction T-piece to pressure ser		0.17				G1312-87301
Column connecting ca	pillary with fittings	0.17	90	Male to male	Non-swaged	G1316-87300
Flexible capillary		0.17	280		Without fittings	5021-1818
Stainless steel capillary		0.17	230	Male to male	Pre-swaged	5067-1570
Stainless steel capillary	/	0.17	320	Male to male	Pre-swaged	5067-1571
Stainless steel capillary	/	0.17	150	Male to female	Pre-swaged	5067-1572

^{*0.8} mm OD stainless steel capillaries — use 0.8 mm ID fittings

Tips & Tools

Don't forget, we have special offers throughout the year.

To learn more, visit www.agilent.com/chem/specialoffers

Stainless Steel Connection Capillaries for 1290 Infinity LC

From	То	ID (mm)	Length (mm)	Fittings	Part No.
Pump	Autosampler	0.17	300	Pre-swaged	5067-4657
Pump	Thermostatted Autosampler	0.17	450	Pre-swaged	5067-4658
Autosampler	TCC	0.12	340	Non-swaged	5067-4659
TCC	DAD	0.12	220	Non-swaged	5067-4660
1290 LC System	CTC Autosampler	0.17	600	Pre-swaged	5067-4670
CTC Autosampler	Column	0.12	600	Non-swaged	5067-4669
Autosampler	Valve	0.12	340	Pre-swaged	5067-4647
Autosampler	Valve	0.12	340	1200 bar removable fitting	5067-4744
Autosampler	Valve (dual stack)	0.12	500	1200 bar removable fitting	5067-4745
Second pump	Valve	0.17	700	Pre-swaged	5067-4648
Valve	HX1-HX2	0.12	90	Pre-swaged	5067-4649
Valve	Heat exchanger	0.12	150	Pre-swaged	5067-4735
Column	Valve (short)	0.12	150	Non-swaged	5067-4650
Column	Valve (short)	0.12	170	Non-swaged	5067-4736
Column	Valve (long)	0.12	280	Non-swaged	5067-4651
Valve	Valve	0.12	120	Pre-swaged	5067-4652
Valve	Valve	0.12	150	Pre-swaged	5067-4737
Valve	Detector	0.12	200	Pre-swaged	5067-4653
Valve	Detector	0.12	200	1200 bar removable fitting	5067-4746
Filter	Purge valve	0.25	250	Pre-swaged	5067-4655
Pressure sensor	Purge valve	0.25	80	Pre-swaged	5067-4656
Mixer	Purge valve	0.17	140	Pre-swaged	G4220-87000
Valve	Metering device	0.17	160	Pre-swaged	G4226-60301

Flexible Stainless Steel Capillaries Without Fittings

ID (mm)	Length (mm)	Color Code	Volume (µL)	Part No.
0.12	105	Red	1.2	5021-1820
•	150	Red	1.7	5021-1821
	200	Red	2.3	5065-9935
	280	Red	3.2	5021-1822
-	400	Red	4.5	5021-1823
	500	Red	5.6	5065-9964
0.17	105	Green	2.4	5021-1816
-	150	Green	3.4	5021-1817
-	200	Green	4.6	5065-9931
•	280	Green	6.4	5021-1818
-	400	Green	9.1	5021-1819
-	600	Green	13.6	5065-9933
	700	Green	15.9	5065-9932
	900	Green	20.5	5065-9963
0.25	250	Blue	12.3	5065-9979
-	280	Blue	13.8	5022-6508
	320	Blue	15.8	5065-9980
	800	Blue	39.3	5065-9930
0.50	105	None	20.6	5065-9927
=	150	None	29.5	5022-6509
-	280	None	55	5022-6510
-	800	None	157	5065-9926

Peek Coated Fused Silica Capillaries

PEEK Coated Fused Silica Capillaries for use with 20 μL/min Flow Range

From	То	ID (µm)	Length (mm)	Fitting Type	Part No.
EMPV	Flow sensor	50	220	B/B	G1375-87301
Flow sensor	Injection valve	50	550	B/C	G1375-87310
Injection valve	Metering device	50	200	B/C	G1375-87302
Metering device	Needle	100	110	B/B	G1375-87303
Injection valve	Column	50	500	C/D	G1375-87304
Column	Detector	50	400	D/E	G1315-68703
Detector	Waste	75	700	E/-	G1315-68708
μ-switching valve	Column	50	280	C/D	G1375-87309

PEEK Coated Fused Silica Capillaries for use with 100 μ L/min Flow Range

From	То	ID (µm)	Length (mm)	Fitting Type	Part No.
EMPV	Flow sensor	100	220	В/В	G1375-87305
Flow sensor	Injection valve	100	550	B/C	G1375-87306
Injection valve	Metering device	100	200	B/C	G1375-87312
Metering device	Needle	100	110	B/B	G1375-87303
Injection valve	Column	75	500	C/D	G1375-87311
Column	Waste	75	400	D/E	G1375-87308
Detector	Detector	75	700	E/-	G1315-68708
μ-switching valve	Waste	50	280	C/D	G1375-87309

Tips & Tools

To learn more about Agilent's complete portfolio of services, please visit www.agilent.com/chem/services

PEEK Coated Fused Silica Capillaries for Nano LC

	•				
From	То	ID (µm)	Length (mm)	Fitting Type	Part No.
Switching valve	Column	25	100	C/D	G1375-87320
EMPV	Flow sensor	25	220	B/B	G1375-87321
Flow sensor	Injection valve	25	350	B/C	G1375-87322
Injection valve	Flow sensor	25	550	C/D	G1375-87323
Switching valve	Column				
Switching valve	Column	25	700	C/D	G1375-87324
Switching valve	Column	50	100	C/D	G1375-87325
Injection valve	Injector seat or 2nd pump	75	650	C/D	G1375-87327

Generic Connecting Capillaries for Capillary LC System

From	То	Fitting Type	Part No.
SSV	AIV		G1311-67304
OBV	Piston 2	A/A	G1312-67300
Pump	Restriction capillary	A/A	G1312-67302
Mixing capillary	Damper	A/A	G1312-67304
Damper	Mixer	A/A	01090-87308
Mixer	Filter	A/A	01090-87308
Filter	EMPV	A/A	G1375-87400
Needle seat	Injection valve	-C	G1329-87101



Tubing

PEEK Tubing

- Flexible and easy to cut to desired lengths
- Color coded for easy tracking
- Accepts both stainless steel and PEEK fittings
- 1/16 in. 0D

PEEK Tubing

ID (mm)	Length (m)	Color Code	Part No.
0.50	1.5	Orange	0890-1761
0.25	1.5	Blue	0890-1762
0.25	5	Blue	5042-6463
0.18	1.5	Yellow	0890-1763
0.18	5	Yellow	5042-6462
0.13	1.5	Red	0890-1915
0.13	5	Red	5042-6461

Other Tubing

Description	Length (m)	ID (mm)	OD (mm)	Part No.
PTFE tubing, FEP, primary use for valve solutions	5	0.7	1.6	5062-2462
PTFE solvent tubing, primary use for flow path from solvent bottle to degasser, to pump	5	1.5	3.1	5062-2483
Corrugated tubing, polypropylene	5	6.5		5062-2463
Silicone tubing	5	1	3	5065-9978
Clamps and micro clamps, 10/pk				5065-9976
Barbed Y-Connector PP for 3/16 in. ID tube, 10/pk				5065-9971
For G2258A 1100/1200 Series Dual Loop Autosampler				
Front seat tube, SS	0.1	0.5		G2258-87316
Back seat tube, SS	0.12	0.5		G2258-87315
Front seat tube, PTFE	0.1	0.2		G2258-87312
Back seat tube, PTFE	0.12	0.25		G2258-87313
Waste tube	0.15	8.0		G2258-87310
Waste tube	0.1	0.8		G2258-87311
Drawing tube assembly for flush solvent with filter and bottle cap				G2258-87307
Tubing assembly, solvent flush				G2258-87314
For G1313/27/29A 1100/1200 Series Autosampler				
Waste tube				G1313-87300
Waste tubing, 5 m, 6.5 mm ID, corrugated polypropylene	5	6.5		5062-2463
For G1387A 1100/1200 Series Micro Autosampler				
Waste tube, FEP		0.8	1.6	G1375-87326



Plastic tubing cutter, 8710-1930

Accessories

Description	Part No.
Plastic tubing cutter	8710-1930
Blades for plastic tubing cutter, 5/pk	8710-1931
Fitting screws, stainless steel, 10-32, 4 mm, 5/pk	5065-9948
PEEK ferrule and stainless steel ring for 2 mm tube, 5/pk	5065-9950
Union, PEEK for 1/8 in. OD tubing	0100-2410
Waste adapter, 1200 Series autosamplers, gray	G1313-43216



Fitting screws, 5065-9948

Rigid Capillary Tubing

- Squarely cut, pre-cleaned and ready to use
- Use with stainless steel fittings and ferrules (P/N 5062-2418) or PEEK fittings (P/N 0100-1516)



PEEK ferrules and SS rings, 5065-9950

Rigid Capillary Tubing

Length (mm)	ID (mm)	Unit	Part No.
100	0.17	10/pk	5061-3361
200	0.17	10/pk	5061-3362



Stainless steel fittings, 5062-2418



Stainless steel long fittings, 5065-4454



PEEK fittings, 5063-6591



PEEK long fittings, 5062-8541



Finger-tight PEEK fittings, 5065-4426



Double winged fitting, 5042-6500



PEEK RheFlex fittings, 0100-1631

LC Fittings, Ferrules and Unions

To ensure leak-free connections — and to prevent the loss of peak shape and resolution — always use the manufacturer's recommended fitting style with columns, valves, and unions. For example:

- Different columns have different fitting requirements (ZORBAX columns use standard Swagelok fittings)
- Agilent 1100/1200 modules use standard Swagelok fittings
- Rheodyne injection valves require Rheodyne fittings

Fittings for 1/16 in. OD Capillaries

Description	Contents	Unit	Part No.
1/16 in. stainless steel fitting	Includes nut, front and back ferrules	10/pk	5062-2418
1/16 in. stainless steel long fitting	Includes nut, front and back ferrules	10/pk	5065-4454
1/16 in. stainless steel extra long fitting	Includes nut, front and back ferrules	10/pk	5065-9967
1/16 in. stainless steel fitting		10/pk	5061-3303
1/16 in. stainless steel front ferrule		10/pk	5180-4108
1/16 in. stainless steel back ferrule		10/pk	5180-4114
1/16 in. finger-tight PEEK fitting	1 piece, beige	10/pk	5063-6591
1/16 in. finger-tight PEEK fitting	1 piece, beige	2/pk	0100-1516
1/16 in. finger-tight PEEK long fitting	1 piece, beige	10/pk	5062-8541
1/16 in. finger-tight PEEK fitting	1 each: yellow, blue, black, green, red	10/pk	5065-4426
1/16 in. double winged PEEK fittings	Includes nut and ferrule	10/pk	5042-6500
1/16 in. PEEK RheFlex fittings	Includes nut and ferrule	5/pk	0100-1631
1/16 in. PEEK RheFlex fittings	Includes nut and ferrule, colored	10/pk	0100-2175

(Continued)



ChromTrac identifiers, 0350-1402



1200 bar removable fitting, 5067-4733

Fittings for 1/16 in. OD Capillaries

Description	Contents	Unit	Part No.
ChromTrac identifiers	2 each: black, green, white; 4 each: yellow, blue, red	20/pk	0350-1402
1/16 in. stainless steel blanking nu	t		01080-83202
1/16 in. stainless steel nut, PEEK ferrule	Includes stainless steel nut and PEEK ferrule	6/pk	5067-1540
1/16 in. PEEK ferrule For use with 5067-1540 fitting		6/pk	5067-1547
1/16 in. plastic fitting			0100-1259
1/16 in. finger-tight polyketone fittings		10/pk	5042-8957
1/16 in. 0.8 mm ID stainless steel ferrule		6/pk	5067-1557
1/16 in. 0.8 mm ID stainless steel fitting, M4/4 mm		6/pk	5067-1558
1/16 in. 1200 bar removable fitting	g		5067-4733
1/16 in. 1200 bar removable long fitting			5067-4738
1/16 in. 1200 bar removable extra long fitting			5067-4739

Replacement Fittings and Ferrules for Capillary and Nano Flow System

Graphic	Description	Fitting Type	Part No.
	1/16 in. stainless steel fittings, front and back ferrules, 10/pk	А	5062-2418
	1/16 in. stainless steel fittings, male, 4 mm, 10/pk	В	5063-6593
	1/32 in. ferrule and stainless steel lock ring, 10/pk	В	5065-4423
	6 fittings, 2 plugs, PEEK for μ-valves	С	5065-4410
	Double winged PEEK nuts and 1/32 in. ferrules, 10/pk	D	5065-4422
	PEEK fitting, long for 1/32 in. OD capillary	D	5022-6536



ZDV union with fittings, 0100-0900



High flow union, 5022-2133



Micro T-connector, PEEK, 5042-8519

Unions

Ginone		
Description	Use With	Part No.
True ZDV union, no fittings	Nano LC	5022-2145
Universal ZDV union, stainless steel, no fittings	Capillary/Nano/Standard LC	5022-2184
ZDV union, with fittings	Standard LC	0100-0900
ZDV union, PEEK with fittings	Bio-applications	0100-2441
High flow union, no fittings	Prep LC	5022-2133
PEEK adapter 1/4-28 to 10-32		0100-1847
Adapter, PEEK int. 1/4-28 to ext. 10-32		0100-2298
Barbed Y-Connector PP for 3/16 in. ID tube, 10/pk		5065-9971
Adapter, female to female 1/4-28		5042-8517
Adapter, male luer to female 1/4-28		5042-8518
Adapter, female to male 10-32 to 1/4-28 stainless steel		5023-1803
T-connector, PEEK, swept volume 0.57 µL	For 1/16 in. OD tubing	5022-2144
Micro T-connector, PEEK, swept volume 29 nL, with 1/32 in. ID fittings		5042-8519

Tips & Tools

Agilent offers a variety of e-Seminars and on-site training to help you learn how to be a more effective chromatographer.

For more information, visit

www.agilent.com/chem/education



Capillary and Fittings Kits

Agilent starter kits contain the most often used capillaries and fittings. We included our genuine flexible stainless steel capillaries to make the best connection in your LC system, no matter the brand. The kits are for use with 3-4 or 1-2 mm ID columns, as well as for Micro LC columns. The free Cybertool, which contains over 30 tools, is useful in every laboratory.

Capillary and Fittings Kits

Description	Contents	Part No.
Capillary/fitting starter kit, 0.12 mm ID	Kit includes:	5065-9937
	Oty 1 — PEEK capillary, 0.13 mm ID, 1.5 m	
	Oty 4 – Stainless steel capillary, 105 x 0.12 mm	
	Oty 4 - Stainless steel capillary, 150 x 0.12 mm	
	Oty 2 - Stainless steel capillary, 170 x 0.12 mm	
	Oty 2 - Stainless steel capillary, 200 x 0.12 mm	
	Oty 2 – Stainless steel capillary, 220 x 0.12 mm	
	Oty 2 - Stainless steel capillary, 280 x 0.12 mm	
	Oty 1 – Stainless steel capillary, 400 x 0.12 mm	
	Oty 3 – Stainless steel ZDV union	
	Tubing cutter for PEEK capillaries	
	1/16 in. stainless steel fittings, 10/pk	
	1/16 in. PEEK fittings, color, 10/pk	
	1/16 in. PEEK fittings, 10/pk	
	Rheotool	
	Cybertool	
Capillary/fitting starter kit, 0.17 mm ID	Kit includes:	5065-9939
	Oty 1 — PEEK capillary, 0.18 mm ID, 1.5 m	
	Oty 4 - Stainless steel capillary, 105 x 0.17 mm	
	Oty 4 - Stainless steel capillary, 150 x 0.17 mm	
	Oty 2 - Stainless steel capillary, 200 x 0.17 mm	
	Oty 2 - Stainless steel capillary, 280 x 0.17 mm	
	Oty 1 – Stainless steel capillary, 400 x 0.17 mm	
	Oty 3 — Stainless steel ZDV union	
	Tubing cutter for PEEK capillaries	
	1/16 in. stainless steel fittings, 10/pk	
	1/16 in. PEEK fittings, color, 10/pk	
	1/16 in. PEEK fittings, 10/pk	
	Rheotool	
	Cybertool	

(Continued)

Capillary and Fittings Kits

Description	Contents	Part No.
Capillary/fitting starter kit for 1100 Capillary	Kit includes:	5065-9938
_C System	Oty 2 – Fused silica/PEEK capillary, 50 μm, 55 cm	
	Oty 1 – Fused silica/PEEK capillary, 50 μm, 20 cm	
	Oty 1 – Fused silica/PEEK capillary, 100 μm, 110 cm	
	Oty 2 – Fused silica/PEEK capillary, 50 μm, 50 cm	
	Oty 2 – Fused silica/PEEK capillary, 50 µm, 40 cm	
	Oty 4 – 4 mm stainless steel fitting, male 10-32	
	Oty 4 – 1/32 in. PEEK ferrule and stainless steel lock ring	
	Qty 4 — PEEK fittings for μ-valves	
	Oty 4 — Double winged PEEK nuts and 1/32 in. ferrules	
	Cybertool	
Rapid Resolution High Throughput	Kit includes:	5065-9947
capillary kit	Oty 1 — PEEK fitting long for 1/32 in. OD capillaries	3003-3347
Jupinary Kit		
	Oty 1 — Stainless steel capillary, 280 x 0.12 mm	
	Oty 1 – Stainless steel capillary, 150 x 0.12 mm	
	Oty 1 – Stainless steel capillary, 70 x 0.12 mm	
	Oty 1 — Needle seat capillary, 12 μL x 0.12 mm	
	Qty 1 – PEEK capillary, 550 x 0.125 mm	0.
1200 capillary kit for 0.12 mm ID	Kit includes:	G1316-68716
	Qty 1 — Stainless steel capillary, 130 x 0.12 mm	
	Oty 2 – Stainless steel capillary, 170 x 0.12 mm	
	Oty 1 – Stainless steel capillary, 210 x 0.12 mm	
	Oty 1 – Stainless steel capillary, 300 x 0.12 mm	
	Oty 3 — Stainless steel capillary, 500 x 0.12 mm	
	Oty 1 – Stainless steel capillary, 500 x 0.12 mm	
	Oty 1 – Stainless steel capillary, 700 x 0.12 mm	
	Oty 1 – Stainless steel capillary, 340 x 0.12 mm	
	Oty 1 — Low carry over seat	
	Oty 1 — DAD heat exchanger capillary, 310 x 0.12 mm	
Stainless steel flexible capillary tubing kit	Kit includes:	5061-3304
. , ,	Qty 10 - 1/16 in. stainless steel back ferrules	
	Oty 10 – 1/16 in. stainless steel front ferrules	
	Oty 10 – Stainless steel fittings	
	Oty 3 – Stainless steel capillary, 105 x 0.12 mm	
	Oty 1 – Stainless steel capillary, 150 x 0.12 mm	
	Oty 1 – Stainless steel capillary, 280 x 0.12 mm	
Stainless steel flexible capillary tubing kit	Kit includes:	5061-3315
stailliess steel flexible capillary tubility kit	Oty 2 – Stainless steel capillary, 35 x 0.12 mm	3001-3313
	Qty 3 – Stainless steel capillary, 35 x 0.12 mm	
P. 10 11.	Oty 1 – Stainless steel capillary, 280 x 0.12 mm	F007 4700
ow dispersion capillary kit	Kit includes:	5067-4729
	Oty 1 – Stainless steel capillary, 200 x 0.12 mm, with removable fitting	
	Oty 1 – Stainless steel capillary, 340 x 0.12 mm, with removable fitting	
	Oty 1 – Stainless steel capillary, 500×0.12 mm, with removable fitting	
	Oty 4 – Stainless steel capillary, 150 x 0.12 mm, with 1 long/1 short pre-swaged fittings	
	Oty 1 – Stainless steel capillary, 150×0.12 mm, with 2 long pre-swaged fittings	
	Oty 4 – Stainless steel capillary, 170 x 0.12 mm	

LC Tools

Your Agilent LC system arrives with a full complement of tools needed to perform general maintenance and operation procedures. Should you need additional or replacement tools, Agilent offers a selection of high-precision, high-quality, stainless steel tools, to avoid any deformation of the screws or nuts.

LC Tools

Description	Part No.
<u> </u>	
Tool kit hex keys, Rheotool	5064-8211
Includes 3 hex keys, 4 mm, 1.5 mm, and 9/64 in., with straight or T-handle plus Rheotool	
Torque wrench adapter	G1315-45003
Used with nanoliter flow cell for Diode Array Detector to mount capillaries of cell (P/N G1315-68714)	
Insert tool (seal wash option)	01018-23702
Mounting tool for flangeless nut	0100-1710
Tool for micro seat capillary mounting	G1377-44900
Simplifies the connection of micro seats with capillary	
Mounting clamp	5021-1866
Velocity regulator	5062-2486
USB memory stick	G4208-68700
Compact flash card	01100-68700
HPLC system tool kit	G4203-68708
Compact tool kit	G4296-68715



Mounting tool, 0100-1710



Capillary mounting tool, G1377-44900



HPLC system tool kit, G4203-68708



Semi-prep filter, 5064-8273



High pressure semi-prep filter, 5022-2165

HPLC In-Line Filters

Column inlet frit contamination can increase column back pressure and reduce efficiency. Microbore column blockages are a particular problem, due to the small diameter of the inlet frit. To prevent blockages, always use the appropriate filters in your LC system. Agilent offers two types of high pressure in-line filter kits for use with any HPLC system.

Universal Solvent Filter

Ideal for microbore, narrow-bore, high-speed or standard analytical columns

Universal solvent filters are installed between the LC pump and injector, so particles from the solvent can be removed before they reach the injector. The filter assembly consists of a 4.8 mm frit, two inserts and a two-piece holder. The frit is placed between the tapered edges of the inserts in such a way that the solvent is evenly distributed over the whole surface of the frit. This provides efficient filtration and extends the life of the frit.

Low-volume Column Inlet Filter

A high-capacity filter with built-in efficiency

The low-volume column inlet filter is positioned immediately before the LC column, so it can remove particles from both the injection system and the sample. With a frit diameter of only 2.1 mm - plus tapered inserts - this filter minimizes external band spreading while maximizing filtration capacity.



RRLC in-line filter, 5067-1551



Low dispersion in-line filter, 01090-68702

In-Line Filters

Low dispersion in-line filter

- Removes particles from the sample and injection system
- · Minimizes external band spreading due to frit diameter of only 2.1 mm and tapered inserts
- · Can be used with any microbore, high speed, or standard analytical columns

Universal in-line filter

- Positioned immediately before the LC column Installed between the LC pump and injector to remove particles from the solvent
 - Uses a high capacity filter
 - Frit is placed between the tapered edges of the inserts so the solvent is evenly distributed over the filtering frit



1290 Infinity in-line filter, 5067-4638

HPLC In-Line Filters

Description	Frit Porosity (µm)	Frit Inlet ID (mm)	Comments	Part No.	Replacement Frits
RRLC in-line filter	0.2	4.6	max 600 bar	5067-1553	5067-1562, 10/pk
4.6 mm, 0.2 µm pore size filter, connecting capillary, max 600 bar					
RRLC in-line filter	0.2	2.1	max 600 bar	5067-1551	5067-1555, 10/pk
2.1 mm, 0.2 µm pore size filter, connecting capillary, max 600 bar					
Low dispersion in-line filter	2	2.1	< 1 mL/min	01090-68702	280959-904, 10/pk
Includes two frits, 2.1 mm, 2 µm	0.5				280959-907, 10/pk
pore size filter holder with inserts, 60 x 0.12 mm connecting capillary					
Universal in-line filter	2	4.8	1-5 mL/min	01090-68703	01090-27609, 2/pk
Includes two frits, 4.8 mm, 2 µm pore size filter holder with inserts, 130 x 0.25 mm connecting capillary					
Semi-prep filter	0.5	12.7	1-5 mL/min	5064-8273	5022-2185
High pressure semi-prep filter	10	19	5-10 mL/min	5022-2165	5022-2166, 10/pk
Prep filter	10		10-100 mL/min	5065-4500	5065-9901
					Replacement Glass Cartridge
In-line filter for G1311A	Recommended who	en high salt concentra	tions are used	G1311-60006	
1290 Infinity in-line filter (0.3 μm)	0.3	2.0	1200 bar	5067-4638	5023-0271, 5/pk

Solvent Filters

Description	Recommended Use	Part No.	Frit Adapter	Part No.	Frit Inlet ID (mm)	Tube OD (mm)
Glass filter, solvent inlet, 20 µm pore size	Analytical scale, micro scale	5041-2168	Frit adapter, PTFE, 3 mm, 4/pk	5062-8517	5	3.2
Glass filter, solvent inlet, 40 µm pore size	Preparative LC	3150-0944	Frit adapter, PTFE, 4 mm	G1361-23204	7	4
Glass filter, solvent inlet, 40 µm pore size	For G2258A Dual Loop Autosampler	3150-0944	Frit adapter, PTFE for 1/8 in. OD tubing	G2258-23201	7	3.2
Solvent inlet filter, stainless steel	For use in capillary and nano systems	01018-60025				



Glass filter, 5041-2168



Solvent inlet filter, 01018-60025

Frits and Adapters

Description	Part No.
Solvent mixer, 1100 Series	G1312-87330
Solvent mixer, short, 200 µL	5067-1565
Frit adapter, PTFE, for 4.7 mm OD tubing	G1361-23205
Frit adapter, PTFE, for 1/8 in. OD tubing	G2258-23201
For G2258A Dual Loop Autosampler	
O-ring, Viton, 30 mm	0905-1516
Stainless steel filter assembly with PEEK ring, 2 µm pore size	5022-2192



Glass solvent filter degasser, 3150-0577

Solvent Filters/Degassers

An added benefit of filtering solvents is that degassing occurs at the same time. This is particularly beneficial if you do not have an on-line degasser in your system. The benefits of solvent filtration:

- Degasses eluents as particulates are removed
- Prevents the formation of spurious peaks within the detector due to solvent outgassing at the low-pressure end of the chromatograph
- · Increases solvent inlet lifetime
- Eliminates pump downtime caused by air locks and particulates in check valves
- Decreases piston wear, while increasing column life

Solvent Filters/Degassers

Description	Part No.
HPLC solvent filter/degasser assembly	3150-0577
Replacement Parts for 3150-0577	
Glass funnel, 250 mL	5188-2743
PTFE coated sieve	5188-2744
PTFE seal	5188-2745
Funnel base, glass	5188-2746
Filter Membranes	
Regenerated cellulose filter membranes	3150-0576
Diameter 47 mm, pore size 0.45 µm, 100/pk	
Nylon filter membranes	9301-0895
Diameter 47 mm, pore size 0.45 µm, 100/pk	
PTFE filter membranes	3150-0509
Diameter 47 mm, pore size 0.45 μm, 10/pk	

Biocompatibility Kit

Biocompatibility Kit

Description	Part No.
Biocompatibility kit	5065-9972
Needle seat PEEK without capillary, G1313A	G1313-87104
Needle assembly, for use with PEEK seat	G1313-87203
PEEK seat tubing, 0.17 mm ID, 100 mm, 2.3 μL	G1313-87302
PEEK capillary, 0.25 mm ID, 160 mm connecting valve with metering device of G1313 autosampler	G1313-87306
PEEK loop capillary for 100 μL sample	G1313-87309
Rotor seal, PEEK, 2-groove for G1367B, 400 bar	0100-2231
ZDV union, PEEK with fittings	0100-2441
1/16 in. PEEK RheFlex fittings	0100-1631
PEEK tubing, 0.25 mm ID, 1.5 m	0890-1762
PEEK tubing, 0.18 mm ID, 1.5 m	0890-1763
Solvent inlet filter, PTFE, 10 µm pore stepped tubing connector, metal free	3150-0958
1/16 in. finger-tight PEEK fitting	5063-6591



PEEK RheFlex fittings, 0100-1631



PEEK fittings, 5063-6591

Tips & Tools

Don't forget, we have special offers throughout the year.

To learn more, visit www.agilent.com/chem/specialoffers

LC Standards

LC Standards

Description	Part No.
Caffeine standards kit for LC 00/PV	8500-6762
Includes one 10 mL ampoule: 125.0 $\mu g/mL$; four 5 mL ampoules: 5.0, 25.0, 250.0	
and 500.0 μg/mL caffeine in water	
Caffeine standards kit for capillary OQ/PV	5065-4420
Includes 5 ampoules, 5 mL: 2.0, 4.0, 20.0, 100.0, 200.0 μg/mL caffeine in water	
Caffeine OQ/PV sample for dissolution test, 150 mg/L caffeine in water, 500 mL	5042-6476
Caffeine standard, 250 μg/mL	G4218-85000
Enterprise Edition caffeine standard kit	5190-0488
Fluorescence detector calibration sample, 1 g glycogen	5063-6597
RI detector OQ/PV test sample	5064-8220
Includes 5 ampoules, 5 mLl: 5, 10, 15, 25, and 50 mg/mL glycerin in water	
Isocratic and gradient standards	01080-68702
Contains 0.15% diethylphthalate, 0.01% biphenyl, and 0.03% terphenyl	
in MeOH (w/w). Gradient standard includes 0.32% dioctyl phthalate as well.	
Two 0.5 mL ampoules of each.	04000 00704
Isocratic standard, 0.5 mL ampoule	01080-68704
RRLC Check out sample, 1 mL ampoule	5188-6529
Chip cube high mass reference (HP-1221), 0.5 mL	G1982-85001
Chip cube high mass solvent (FC-70), 25 mL Fluorinert	G1982-85002
Chip cube low mass reference sample, 1 g Methyl stearate	G1982-85003
ESI+APCI LC demo sample	G1978-85000
Contains 5 x 1 mL ampoules with 033 ng/ μ L crystal violet, 77 ng/ μ L carbazole,	
300 ng/μL 9-phenanthrol, 1 ng/μL 1-hexanesulfonic acid sodium salt in	
water/methanol 60:40	04000 05000
ES-TOF biopolymer reference standard kit	G1969-85003
Contains 7 x 2 mL ampoules with 5 mM purine, 1 M ammonium forate, 0.5 mM HP-0285, 0.1 mM HP-0321,0.2 mM HP-1221, 0.2 mM HP-1821,	
0.5 mM HP-2421	
HSA peptide standard mix kit	G2455-85001
2 vials with 6 lyophilized peptides	



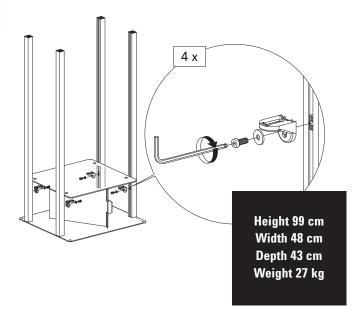
Agilent rack for LC systems, 5001-3726

Agilent Rack for LC Systems

Reclaim critical bench space with the stable, robust rack for LC systems. The sturdy and open design offers complete protection for your sensitive LC system and easy maintenance for fast, safe access to instruments and cables. It is designed for all Agilent LC modules stacks and features:

- Easy assembly saves time and expense (see diagram)
- Adjustable shelves allow full customization for all Agilent LC modules
- Open design ensures proper airflow management and distribution of equipment and cabling

Description	Part No.
Agilent rack for LC systems	5001-3726





Pump Supplies

Regular pump maintenance helps lower operating costs and generate precise results that make you feel confident.

You can count on Agilent isocratic, binary, quaternary, capillary, and preparative pumps for superior flow and composition stability. And by following a regular maintenance routine, you can also count on maximum uptime and a steady, accurate solvent flow for the life of the pump.

Pump Routine Maintenance Procedures

- Replace the seals and pistons
- Replace the PTFE frit
- Replace the cartridge in the Active Inlet Valve
- Clean the outlet ball valve
- · Clean or replace the solvent inlet frits

Routine pump maintenance should be done on a regular basis to keep your Agilent LC system performing at its optimum. You can perform all maintenance procedures at once or as needed. Some parts may need to be replaced more than others depending upon your application and solvent preparation procedures.

Pump Routine Maintenance Procedures					
Symptom	Cause	Solution			
Solvent dripping out of waste outlet when valve closed	Leak on pump head	Exchange the purge valve frit or the purge valve			
Pressure ripple unstable	Dirty active inlet valve cartridge	Run leak test for verification and exchange the active inlet valve cartridge			
	Leak on pump head	Run leak test for verification and exchange the outlet ball valve sieve or the complete valve			
Gradient performance problems, intermittent pressure fluctuations	Solvent filter is blocked	Change the solvent filter			
A pressure drop of $>$ 10 bar across the frit (5 mL/min H_2O with purge valve open) indicates blockage	Dirty frit	Exchange the purge valve frit or the purge valve			
Leaks at lower pump head side	High seal wear	Run leak test for verification and exchange			
Unstable retention time		the pump seals			
Pressure ripple unstable					
Seal lifetime shorter than normally expected	Scratch on plunger	Check plungers while changing the seals			
Loss of wash solvent	Leaky wash seals	Exchange the wash seals			

Purge Valves

Purge Valves

Description	Comments	Part No.
Purge valve assembly	For 1260 Infinity LC Iso/Quat/Bin/SFC pumps, includes PTFE frit	G1312-60061
Purge valve assembly	For 1220 Infinity LC pumps, includes PTFE frit	G4280-60061
Purge valve assembly	For 1120 pump, includes PTFE frit	G4280-60031
Purge valve assembly, 400 bar	For 1100/1200 pumps, 1260 Cap and Nano pumps, includes PTFE frit	G1311-60009
Purge valve assembly, 600 bar	For 1200 RRLC pump, includes PTFE frit	G1312-60023
5 position/7 port rotor seal	For 1290 Infinity LC purge valve	5068-0005
5 position/7 port stator	For 1290 Infinity LC purge valve	5068-0004
Purge valve actuator	For 1120 pump	G4280-60033
PTFE frits, 5/pk	For 1100/1120/1200/1200 RRLC and 1220/1260/1290 Infinity LC Pumps*	01018-22707
Seal for purge valve	For 1120 pump	0905-1192

^{*}Please note: the 1220 is not an Infinity LC pump



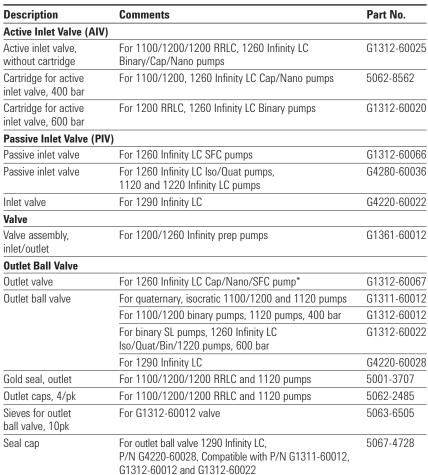
Purge valve assembly, G1311-60009



PTFE frits, 01018-22707

Inlet and Outlet Valves

Inlet and Outlet Valves



^{*}Does not require an extra gold seal



Active inlet valve, G1312-60025



Cartridge, 400 bar, 5062-8562



Outlet ball valve, G1311-60012



Sapphire piston and seals

Pistons and Seals

Agilent pistons are made from a high purity, monocrystalline sapphire for maximum durability. Although ceramic pistons can be manufactured at a lower cost, ceramic is a sintered, polycrystalline material, which can cause undesirable variations during the production process. Agilent sapphire pistons are:

- Meticulously cut at just the right angle, making them the most durable and longest lasting – pistons in the world
- Precisely aligned in their stainless steel holder to minimize wear on the piston and seal

Agilent seals are designed to fit snugly around our pistons, and are capable of adapting to a wide range of flow rates and pressures. Agilent piston seals are:

- Spring-loaded and engineered to deliver optimal performance over highly dynamic flow and pressure ranges
- Manufactured from a proprietary polymer blend, and feature a spring made from the same high-quality stainless steel that is used in our pump's flow path

The combination of our piston and seal has undergone extensive testing under temperature stress, with all common HPLC solvents, and in many instruments. More importantly, they yield consistent, reproducible results.

Pistons and Seals

Piston Description	Comments	Part No.	Seal Description	Part No.
Sapphire piston	For 1260 Infinity SFC pump	5067-4695	Piston seals, graphite filled PTFE (reversed phase), 2/pk	5063-6589
			Piston seals, polyethylene (normal phase)	0905-1420
Sapphire piston	For 1100/1200/1260 and 1120/1220 pumps	5063-6586	Piston seals, graphite filled PTFE (reversed phase), 2/pk	5063-6589
			Piston seals, polyethylene (normal phase)	0905-1420
Piston SSiC	For 1290 Infinity LC	5067-4603	Pump seal PE for 1290 Infinity Binary Pump	0905-1719
Sapphire plunger	For 1200 Prep Pump	G1361-22402	Piston seal for G1361A Preparative Pump	5022-2188

Tips & Tools

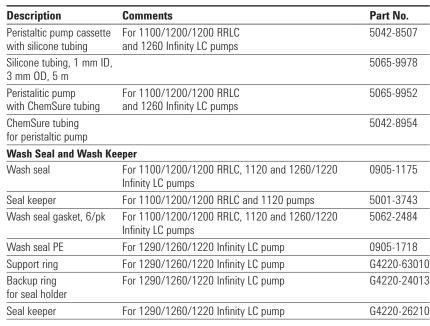
More information is a click away. We have a variety of educational primers, application notes, maintenance guides, and literature available from Agilent for free.

To learn more, visit www.agilent.com/chem/OnlineLibrary

Seal Wash

The routine use of highly concentrated buffer solutions (100 mM) will reduce the life of seals and pistons in your pump. Counteract the problem with one of Agilent's seal wash kits, which flush the backside of the seal with a wash solvent. Note: Water/isopropanol (90/10) is recommended as the wash solvent.

Seal Wash





Peristaltic pump, 5042-8507

80 FST 100 FST

Solvent reservoirs



Prep bottle, 5065-4421

Solvent Reservoir and Supplies

Solvent Reservoir and Supplies

Description	Part No.
Solvent Reservoir	
Solvent reservoir, 1 L	9301-1420
Solvent reservoir, 1 L, with cap	9301-1421
Solvent reservoir, 1 L, F29/32	9301-0656
Solvent reservoir, amber, 1 L	9301-1450
Solvent bottle, clear, 2 L, 2 inlets	5065-4421
Solvent bottle, amber, 2 L	9301-6341
Solvent bottle, clear, 2 L	9301-6342
Bottle Head Assembly	
Bottle head assembly for screw bottle	G1311-60003
Bottle head assembly for F29/32 tapered solvent bottle	G1312-68716
Bottle head assembly with tubing and filter	G1376-60003
For capillary and nano systems (with stainless steel solvent filter)	
Bottle head assembly for prep system	G1361-60022
Bottle head assembly	G4220-60007
Bottle cap with 3-hole insert	5063-6531



Safety Caps

Open or partially covered solvent bottles can lead to the evaporation of solvents and harmful solvent vapors. Prevent solvent evaporation and possible chemical spills with solvent safety caps from Agilent. These safety caps have been designed for optimal sealing with an integrated exhaust valve providing pressurization during solvent extraction and allowing proper solvent flow to your HPLC system. The exhaust valve contains a PTFE membrane to prevent contamination of your solvents from dirt and dust particles.

- Designed to fit all solvent bottles
- Constructed of PTFE and PFA for high chemical resistance
- Caps rotate freely, preventing tube twisting during bottle exchange
- Available in GL40, GL45, S60 and NS29/32 thread sizes

Safety Caps

Description	Kit Contents	Part No.	
Safety Cap II with 2 ports For NS29/32 ground neck bottles	Includes 2 fittings, PFA, 3.2 mm (1 blue, 1 red); 1 venting valve for SCAT safety caps, including air filter, 1 µm, PTFE membrane	5043-0221	
Safety Cap II with 2 ports For GL45 threaded bottles	Includes 1 basic cap with 2 ports, polypropylene, blue, GL45, with PTFE cone; 2 fittings, PFA, 3.2 mm (1 blue, 1 red); 1 venting valve for SCAT safety caps, including air filter, 1 µm, PTFE membrane	5043-0222	
Safety Cap I with 1 port For GL45 threaded bottles	Includes 1 basic cap with 1 port, polypropylene, blue, GL45, with PTFE cone; 1 fitting, PFA, 3.2 mm, black; 1 venting valve for SCAT safety caps, including air filter, 1 µm, PTFE membrane	5043-0223	

(Continued)



Safety Cap I, 5043-0223



Safety Cap II, 5043-0224



Safety Cap IV, 5043-0226



Safety Cap IV, 5043-0227



 $5\ L$ waste can assembly, GL45, 5043-0242

Safety Caps

Kit Contents	Part No.
Includes 1 basic cap with 2 ports and 2 shut-off valves, polypropylene, blue, GL45, with PTFE cone; 2 fittings, PFA, 3.2 mm (1 blue, 1 red); 2 fittings, PTFE, 3.2 mm, white; 1 venting valve for SCAT safety caps, including air filter, 1 µm, PTFE membrane	
Includes 1 basic cap with 1 port and 1 shut-off valve, polypropylene, blue, GL45, with PTFE cone; 1 fitting, PFA, 3.2 mm, black; 1 fitting, PTFE, 3.2 mm, white; 1 venting valve for SCAT safety caps, including air filter, 1 µm, PTFE membrane	5043-0225
Safety Cap IV with 4 ports and 1 leak port For GL45 threaded waste bottles Includes 1 basic cap with 4 ports and 1 port for leak hose, polypropylene, blue, GL45, with PTFE cone; 4 fittings, PFA (4 violet, 3.2 mm; 4 green, 1.6 mm); 1 leak hose, polypropylene Must be used with charcoal filter (P/N 5043-0230). Can be used with 2 port collector for leak connector, sidewise (spare part).	
Includes 1 basic cap with 4 ports and 1 port for leak hose, polypropylene, black, S60, with PTFE cone; 4 fittings, PFA (4 violet, 3.2 mm; 4 green, 1.6 mm); 1 leak hose, polypropylene Must be used with charcoal filter (P/N 5043-0230). Can be used with 2 port collector for leak connector, sidewise (spare part).	5043-0227
Includes safety cap IV with 4 ports and 1 leak port, GL45 (P/N 5043-0226) and 2 ports collector, PTFE (P/N 5043-0235)	5043-0242
Includes safety cap IV with 4 ports and 1 leak port, S60 (P/N 5043-0227) and 2 ports collector, PTFE (P/N 5043-0235)	5043-0243
	Includes 1 basic cap with 2 ports and 2 shut-off valves, polypropylene, blue, GL45, with PTFE cone; 2 fittings, PFA, 3.2 mm (1 blue, 1 red); 2 fittings, PTFE, 3.2 mm, white; 1 venting valve for SCAT safety caps, including air filter, 1 µm, PTFE membrane Includes 1 basic cap with 1 port and 1 shut-off valve, polypropylene, blue, GL45, with PTFE cone; 1 fitting, PFA, 3.2 mm, black; 1 fitting, PTFE, 3.2 mm, white; 1 venting valve for SCAT safety caps, including air filter, 1 µm, PTFE membrane Includes 1 basic cap with 4 ports and 1 port for leak hose, polypropylene, blue, GL45, with PTFE cone; 4 fittings, PFA (4 violet, 3.2 mm; 4 green, 1.6 mm); 1 leak hose, polypropylene Must be used with charcoal filter (P/N 5043-0230). Can be used with 2 port collector for leak connector, sidewise (spare part). Includes 1 basic cap with 4 ports and 1 port for leak hose, polypropylene, black, S60, with PTFE cone; 4 fittings, PFA (4 violet, 3.2 mm; 4 green, 1.6 mm); 1 leak hose, polypropylene Must be used with charcoal filter (P/N 5043-0230). Can be used with 2 port collector for leak connector, sidewise (spare part). Includes safety cap IV with 4 ports and 1 leak port, GL45 (P/N 5043-0226) and 2 ports collector, PTFE (P/N 5043-0237) and 2 ports collector,



Charcoal filter, 48 g, 5043-0230



Screw plug, 1/8 in., PTFE, 5043-0231



Venting valve with 1 μm PTFE membrane, 5043-0232



Screw plug, 1/4 in., PTFE, 5043-0233

Replacement Parts for Safety Caps

Description	Unit	Part No.
Fitting for 3.2 mm tube, PFA	6/pk	5043-0255
Fitting for 2.3 mm tube, PFA	5/pk	5043-0228
Fitting for 1.6 mm tube, PFA	5/pk	5043-0229
Charcoal filter, 48 g	·	5043-0230
Screw plug, 1/8 in., PTFE		5043-0231
Venting valve with 1 µm PTFE membrane*		5043-0232
Screw plug, 1/4 in., PTFE	5/pk	5043-0233
Thread adapter GL45-GL40, PTFE		5043-0234
2 ports collector, PTFE		5043-0235
5 L waste can, GL45		5043-0236
10 L waste can, S60		5043-0237
3 port collector		5043-0238
Adapter for two 3.2 mm tubes		5043-0239

^{*}Valve change is recommended every 6 months

Tips & Tools

More information is a click away. We have a variety of educational primers, application notes, maintenance guides, and literature available from Agilent for free.

To learn more, visit www.agilent.com/chem/OnlineLibrary



1200 Series Vacuum Degasser

Vacuum Degassers

A vacuum degasser is recommended for:

- Maximum sensitivity in the low UV wavelength range
- High injection precision
- High retention time reproducibility
- Flow rates below 0.5 mL/min

Vacuum Degasser Care

- To generally clean the vacuum degasser tubing, flush the system with isopropanol
- Flush the degasser with water after using buffers
- Speed solvent changes by drawing solvent through the degasser and tubing with syringe adapter kit



Plastic tubing cutter, 8710-1930



Ferrules and rings, 5063-6598



PPS nuts, 5063-6599

Vacuum Degassers

Description	Comments	Part No.
Tubing kit, degasser to pump, 4/pk, 30 cm pieces of tubing with screws and bushings	For G1322A, G1379A/B	G1322-67300
Mounting tool for flangeless nut	For G1322A, G1379A/B	0100-1710
Plastic tubing cutter	For G1322A, G1379A/B	8710-1930
Tefzel ferrules and SS lock rings, 1/8 in., 10/pk	For G1322A, G1379A/B	5063-6598
PPS nuts, 1/8 in., 1/4-28 thread, 10/pk	For G1322A, G1379A/B	5063-6599
Union, 1/4-28 thread, polypropylene	For G1322A, G1379A/B	5022-2155
PTFE solvent tubing, 5 m, 1.5 mm ID, 3 mm OD	For G1322A, G1379A/B	5062-2483
Disposable syringes, 20 mL, 10/pk	For G1322A	5062-8534
Syringe adapter, 1/16 in. OD, 2 in. long	For G1322A	9301-1337
Dual channel micro degasser vacuum chamber	For G1379A	G1379-60010
Micro vacuum degasser tubing kit	For G1379A	G1379-67310
Micro vacuum degasser tubing kit	For G1379B	5042-8922
Online degasser accessory kit	For G1322A, G1379A/B	G1322-68705
Includes 8 screws, 8 bushings, 4 markers, tubing, syringe and syringe adapter		

Pump Kits

Pump Kits

Description	Kit Contents	Part No.
Start-up Kits		
Pump start-up kit For 1100/1200/1220 RRLC pumps	Includes 1 outlet cap, 5 PTFE frits, 4 piston seals, 1 outlet gold seal, 2 glass solvent inlet filters, 20 µm, and 1 cartridge for active inlet valve	G1311-68710
Nanoflow LC start-up kit	Includes PEEK coated fused silica capillaries, column and fittings to start up a Nanoflow LC System	G2228-68700
Seal Wash Kits		
Active seal wash kit	Includes 2 wash seal gaskets, 2 pump seals, peristaltic pump (includes pump cassette and motor), 2 seal keepers, 2 support ring assemblies, seal insert tool and silicone tubing	G1311-68711
Active seal wash kit	Includes 4 wash seal gaskets, 4 pump seals, 2 peristaltic pumps (includes pump cassette and motor), 4 seal keepers, 4 support ring assemblies, seal insert tool and silicone tubing	G1312-68711
Continuous seal wash kit For 1100/1200/1200 RRLC pumps	Includes 2 wash seal gaskets, 4 m flex tubing, 2 pump seals, 1 flow regulator, 2 seal keepers, 2 support ring assemblies, 20 mL luer lock syringe, seal insert tool and abrasive paper	01018-68722
Seal wash PM kit For 1260 Infinity LC pumps	Includes 2 PTFE wash seals (P/N 0905-1175), 2 gasket wash seals (P/N 01018-07102)	G1310-68742
PM kit for seal wash option	Includes 2 wash seals and 1 pack of 6 wash seal gaskets	G1310-68731
Preventive Maintenance Kits		
For 1260 Infinity LC isocratic or quaternary and 1220 pumps	Includes 1 PTFE pump seal (P/N 0905-1503), PTFE frits, 5/pk (P/N 01018-22707), 1 seal cap (P/N 5067-4728)	G1310-68741
For 1260 Infinity LC binary pump	Includes 1 PTFE pump seals (0905-1503),PTFE frits, 5/pk (01018-22707), 1 seal cap (5067-4728), sieves for outlet valve, 10/pk (5063-6505)	G1312-68741
For 1100/1200 isocratic or quaternary pumps	Includes piston seal, PTFE frits, 2 gold seals and 2 outlet caps	G1310-68730

(Continued)



Pump start-up kit, G1311-68710

Maintenance Kits

Description	Kit Contents	Part No.	
Preventive Maintenance Kits			
For 1200 Isocratic and Quaternary pump	Includes 4 piston seals, PTFE frits, 3 gold seals, 2 sieves and 3 outlet caps	G1312-68730	
For G1376A Capillary Pump	Includes 4 pump seals, 4 stainless steel sieves, 4 gold seals, 1 stainless steel frit and 4 outlet caps	G1376-68710	
For 1100/1200 and 1260 Infinity LC prep pump	Includes 1 filter cup (P/N 3150-0942), 4 seal prep flange (P/N 5022-2188), 1 filter assembly (P/N 5022-2192), 1 peristaltic pump	G1361-68710	
For 1120 manual injector systems	Includes 1 piston seal, 5 PTFE frits, 2 gold seals, 4 outlet caps and 1 PEEK rotor seal	G4280-68710	
For 1220 manual injector systems	Includes piston seals, PTFE frits, gold seals and rotor seal	G4280-68750	
For 1220 automated injector systems	Includes piston seals, PTFE frits, gold seals, rotor seal, needle and needle seat	G4280-68770	
For 1120 automated injector systems	Includes 1 piston seal, 5 PTFE frits, 2 gold seals, 4 outlet caps, 1 Vespel rotor seal, 1 needle and 1 needle seat	G4280-68730	
Extended PM kit For 1100/1050/1200 pumps	Includes 2 piston seals (P/N 5063-6589), PTFE frits, 5/pk (P/N 01018-22707), cartridge active inlet valve (P/N 5062-8562), outlet ball valve (P/N G1311-60012) and 2 pistons (P/N 5063-6586)	5065-4499	
Accessory Kits			
1260 Infinity LC binary pump accessory kit	Includes 1 tubing assembly (P/N 5063-6527), 1 CAN cable (P/N 5181-1519), 1 RRLC system configurator, 1 stainless steel capillary, 400 x 0.17 mm (P/N G1312-87303), 1 stainless steel capillary, 700 x 0.17 mm (P/N G1312-87304)	G1312-68755	
1100/1200 pump accessory kit	Includes 3 wrenches, 5 PTFE frits, tubing, capillary and wrist strap	G1311-68705	
Pump configuration kit for G1312B with G1158B 2 position/6 port valve	Includes side cover with fixed rail, top and right cover for pump housing, and 6 connecting capillaries. Allows automatic switching between different delay volumes to optimize the system for 2.1 mm ID or 4.6 mm ID columns.	G1312-68726	
Capillary pump accessory kit	Includes purge valve and holder, hex keys 2.5 and 3 mm, 2 wrenches 1/2 in. x 1/16 in., wrenches 1/4 in. x 5/16 in. and 14 mm, wrist strap, torque adaptor and stainless steel frit, 0.5 μ m	G1376-68705	
Accessory kit prep pump/gradient G1361A	Includes stainless steel connecting capillaries, solvent mixer, 2 L solvent bottle, bottle head assembly, filter, glass stop valve, stainless steel union, tubing and other parts	G1361-68707	
Online degasser accessory kit	Includes 8 screws, 8 bushings, 4 markers, tubing, syringe and syringe adapter	G1322-68705	
Extended flow range kit, 100 µL/min	Includes all parts to go from 20 µL/min to 100 µL/min flow rate in a capillary LC system	G1376-68707	
Manual prep injection valve kit, stainless steel	Includes position sensing, 10 mL loop, 25 mL syringe, ring mounting bracket, start cable and SS connecting capillaries, 0.5 mm ID, 40 cm and 60 cm	5065-9922	



Autosampler Supplies

Your Agilent autosampler is designed to deliver accurate measurements, precise injection volumes, and high-quality data. And by following a regular schedule of preventive maintenance, you can ensure a lifetime of defensible results.

Autosampler Maintenance Schedule			
Procedure	Typical Procedure	Time Required	
Exchanging the needle assembly	When needle shows indication of damage or blockage	15 minutes	
Exchanging the seat assembly	When the seat shows indication of damage or blockage	10 minutes	
Exchanging the metering seal	When autosampler reproducibility indicates seal wear	30 minutes	



Needles and Needle Seats

The needle should be replaced when it becomes bent, burred or blunt, or when it is leaking or plugged. You should suspect a leak if you notice a trail of buffer crystals on the needle seat. The needle seat can become blocked if the sample contains particulates, as this is the first restriction that the sample experiences. If this occurs, try backflushing the needle seat capillary.

Needles and Needle Seats

Agilent Autosampler	Needle Assembly Description	Part No.	Compatible with Needle Seat	Part No.
G1313A, G1329A/B, 1120,	Needle assembly, standard autosampler	G1313-87201	Standard needle seat	G1313-87101
1220 Infinity LC			0.17 mm ID capillary, 2.3 μL	
(automated sampler only)			Standard needle seat	G1313-87103
			0.12 mm ID capillary, 1.2 μL	
G1313A, G1329A, 1120,	Needle assembly, for use with PEEK seat	G1313-87203	Standard needle seat, PEEK	G1313-87102
1220 Infinity LC			0.17 mm ID capillary, 2.3 μL	
(automated sampler only)				
G1313A, G1329A/B, 1120,	Needle assembly, 900 µL upgrade	G1313-87202	Standard needle seat	G1313-87101
1220 Infinity LC			0.17 mm ID capillary, 2.3 μL	
(automated sampler only)				
G1389A	Needle assembly, micro LC autosampler	G1329-80001	Micro LC Needle seat	G1329-87101
			100 μm ID capillary, 1.2 μL	
			Micro LC Needle seat	G1329-87103
			50 μm ID capillary, 0.3 μL	
G1367A/B	Needle assembly, well plate autosampler	G1367-87200	Needle seat, well plate autosampler	G1367-87101
	(green)		0.17 mm ID capillary, 2.3 μL	
	Needle assembly, well plate autosampler	G1367-87201	Needle seat, well plate autosampler	G1367-87102
	(blue)		0.12 mm ID capillary, 1.2 μL	

(Continued)

Needles and Needle Seats

Agilent Autosampler	Needle Assembly Description	Part No.	Compatible with Needle Seat	Part No.
G1367C SL and G1367D SL Plus	Needle assembly, well plate autosampler (black)	G1367-87202	Needle seat, 600 bar, with seat capillary 0.17 mm ID x 100 mm, 0.8 mm OD	G1367-87017
			Needle seat, 600 bar, with seat capillary 0.12 mm ID x 100 mm, 0.8 mm 0D	G1367-87012
G1367E	Needle assembly, 1290/1260 Infinity LC autosampler	G4226-87201	Needle seat, 600 bar, with seat capillary 0.12 mm ID x 100 mm, 0.8 mm 0D	G1367-87012
G1377A	Needle assembly, micro well plate sampler	G1377-87201	Micro needle seat with seat capillary, 100 µm	G1377-87000
			Micro needle seat with seat capillary, 75 µm	G1377-87001
			Micro needle seat with seat capillary, 50 µm	G1377-87002
G2258A	Needle assembly, dual loop autosampler	G2258-68710	Twin needle seat, dual loop autosampler	G2258-87102
G2260A	Needle assembly, prep autosampler	G2260-87201	Needle seat, prep autosampler 0.5 mm ID, 20 µL	G2260-87101
G4226A	Needle assembly, 1290/1260 Infinity LC autosampler	G4226-87201	Seat assembly, 0.12 mm, 1290 Infinity LC autosampler	G4226-87012

Accessories for Needle Assemblies

Description	Use With	Part No.
Seat adapter	G1313A, G1329A, G1389A, G2260A, 1120 and 1220 Infinity LC	G1313-43204
Finger caps, 15/pk	G1313A, G1329A, G1389A, G2260A, 1120 and 1220 Infinity LC	5063-6506
Tool for micro seal capillary mounting	G1377A	G1377-44900



Seat assembly for 1290/1260 Infinity LC, G4226-87012



Needle Assembly for 1290/1260 Infinity LC, G4226-87201

Metering Device Supplies

Infrequently, the metering device seal and piston may need replacement if you see loss in injection volume precision or metering device leaking.

Metering Device Supplies

Piston Description	Use With	Part No.	Seal Description	Part No.
Sapphire piston, 40 μL	G1367D, G1389A,	89A, 5064-8293 Piston seal, 2 mm, for G1367D, G1389A, G1377A		5022-2175
	G1377A, G4226A		Piston seal for G4226A	0905-1717
Sapphire piston, 100 μL	G1313A, G1329A/B, G1367A/B/C, G1367E	5063-6586	Piston seals, graphite filled PTFE (reversed phase), 2/pk	5063-6589
Sapphire piston, 900 μL	G1313A, G1329A/B, G1367E	5062-8587	Metering valve seal	0905-1294
Piston, 5 mL	G2258A	G2258-60003	Piston seal	0905-1599



Sample loop, 01078-87302



Loop capillary, 20 μL, G4226-60310

Loop Capillaries

Description	Agilent Autosampler	Part No.
Stainless steel loop capillary, 100 µL	G1313A	01078-87302
	G1329A/B	_
	1120	_
	1220 Infinity LC	_
	G1367A/B/C	G1367-87300
	G4226A	5067-4710
	G1367E	_
Stainless steel loop capillary, 900 µL	G1329A/B	G1313-87303
	G2260A	_
Loop capillary, 40 μL	G1367D	G1377-87310
	G4226A	5067-4703
	G1367E	_
	G1377A	G1377-87300
	G1389A	G1329-87302
Loop capillary, 20 µL	G4226A	G4226-60310
	G1367E	_
Loop capillary, 8 µL	G1389A	G1375-87303
	G1377A	G1375-87315
Loop capillary, 5 mL	G2260A	G2260-68711

Vial plate, G2255-68700



Vial plate, 5022-6539



Plate for safe lock tubes, 5022-6538

Autosampler Trays

Autosampler Trays

Autosumpior mays	
Description	Part No.
For G1313A, G1329A/B, 1120, 1220 Infinity LC samplers	
100 position tray for 2 mL vials	G1313-44510
100 position tray for 2 mL vials, thermostattable	G1329-60011
40 position tray for 2 mL vials	G1313-44512
15 position tray for 6 mL vials	G1313-44513
External vial tray for 17 vials (disposal position)	G1313-60004
Disposal tube for external vial tray	G1313-27302
For G1367A/B/C/D/E, G2258A, G4226A	
Well plate tray, 2 well plates, 10 vials (supports 50 mm plates)	G2258-60011
Vial plate for 54 x 2 mL vials, 6/pk	G2255-68700
Vial plate for 15 x 6 mL vials	5022-6539
For G1367A/B/C/D/E	
100 position tray for micro vials	G4226-60021
Also for G4226A	
Plate for 27 Eppendorf safe lock tubes, 0.5/1.5/2 mL	5022-6538
For G2257A	
8.5 in. well plate rack, 2/pk	G2255-68709
For 16 shallow well plates, 4 deep well plates (max 48 mm height) or 6 vial racks	
10 in. well plate rack, 2/pk	G2255-68710
For 20 shallow well plates (max height 16 mm), not compatible with deep well plate	S
8.5 in. well plate rack extension	G2255-68720
Includes 3 racks for 3 x 16 shallow well plates, 2 x 4 deep well plates (max 48 mm height) or 3 x 6 vial racks	
10 in. well plate rack extension	G2255-68730
Includes 3 racks for 3 x 20 shallow well plates (max height 16 mm), not compatible with deep well plates	
For G2250A	
205H rack, two 96-deep well plates	G2250-04504
200 rack, 13 x 100 mm tubes (9 mL), 96	G2250-04503
207 rack, 16 x 100 mm tubes (12 mL), 75	G2250-04502
209 rack, 12 x 32 mm tubes (12 mL), 96	G2250-04501
94A special holding 1100 tray	G2250-04500

Autosampler Kits

Autosampler Kits

Description	Kit Contents	Part No.
Preventive Maintenance Kits		
For G1329B autosamplers	Includes 1 PEEK rotor seal. 1 needle seat. 1 needle	G1313-68719
For G1313A, G1329A autosamplers	Includes 1 Vespel rotor seal, 1 needle seat, 1 needle, 2 metering seals and 15 finger caps	G1313-68709
For G1313A, G1329A samplers	Includes 1 Vespel rotor seal, 1 needle seat, 1 needle	G1313-68730
For G1367A/B autosamplers	Includes 1 Vespel rotor seal, 1 needle seat, 1 needle, 1 peristaltic pump cartridge, 1 seal tight nut	G1367-68730
For G1367E autosampler	Includes 1 PEEK rotor seal, 1 needle seat, 1 needle, 1 peristaltic pump cartridge, 1 metering seal	G1367-68741
For 1220 manual injector systems	Includes piston seals, PTFE frits, gold seals and rotor seal	G4280-68750
For 1220 automated injector systems	Includes piston seals, PTFE frits, gold seals, rotor seal, needle and needle seat	G4280-68770
For 1120 manual injector systems	Includes 1 piston seal, 5 PTFE frits, 2 gold seals, 4 outlet caps and 1 PEEK rotor seal	G4280-68710
For 1120 automated injector systems	Includes 1 piston seal, 5 PTFE frits, 2 gold seals, 4 outlet caps, 1 Vespel rotor seal, 1 needle and 1 needle seat	G4280-68730
Extended PM kit For G1313A, G1329A autosamplers	Includes 1 Vespel rotor seal, 1 needle seat, 1 needle, 1 metering seal, 1 stator face	5065-4498
Door Replacement Kits		
Cabinet upgrade kit for 1260 Infinity LC sampler	Includes side panel, top cover and front door	G1329-68736
Door replacement kit for 1260 Infinity LC sampler	Includes front and side doors	G1329-68737
Light protection kit for G1329A	Includes opaque front and side doors and front cover	G1329-68718
Door replacement kit for G1329A	Includes transparent front and side doors	G1329-68727
Upgrade Kits		
Multidraw upgrade kit for G1313A/G1327A/G1329A autosamplers	Includes 500 μL capillary, 1500 μL capillary and ZDV union	G1313-68711



Maintenance kit, G1313-68709



Fraction Collector Supplies

Agilent fraction collectors are designed to process data in real-time for instantaneous and precise fraction collection, while increasing throughput on your purification system. So you can be certain that you are getting the highest degree of recovery and purity for your fractions - even with low

Fraction Collector Maintenance Schedule	
Procedure	When to Perform
Analytical and Preparative Fraction Collector Maintenance	
Replace the inlet/waste tubing	Once per year – or when you notice signs of damage or wear
Replace the valve-to-needle tubing	Once per year — or when you notice signs of damage or wear
Exchange the preparative needle assembly	When the needle shows signs of damage or blockage
Exchange the analytical needle assembly	When the needle shows signs of damage or blockage, or when using the short needle assembly with tall test tubes (>45 mm)
Exchange the diverter valve	When the valve is leaking or not switching properly
Exchange the internal tray	When the flow delay sensor no longer works
Repair or exchange a funnel within the internal tray or funnel tray	When defective, leaky, blocked or contaminated
Micro Fraction Collector/Spotter Maintenance	
Replace fraction collector capillary	At least every six months or when worn, blocked or damaged
Exchange the capillary guiding assembly	When bent or damaged
Exchange the internal tray	When the flow delay sensor no longer works properly
Exchange the flap septum and waste tubing	At least every six months or when defective or contaminated



Funnel tray for G1364C fraction collector, G1364-84532

Collecting Tubes and Trays

Tray		No. of		Tube	
Part No.	Hole Diameter (mm)	Tubes	Tube Dimensions	Part No.	Unit
G1364-84523	30	40	30 x 100 mm	5042-6458	100/pk
			30 x 48 mm	5042-6470	100/pk
G1364-84524	25	60	25 x 100 mm	5042-6459	100/pk
G1364-84525	16	126	16 x 100 mm	5022-6532	250/pk
			16 x 48 mm	5022-6533	100/pk
G1364-84516	12	215	12 x 100 mm	5022-6531	250/pk
			12 x 48 mm	5022-6534	100/pk
G1364-84532	Funnel tray	40	Any size		

Well Plate Trays

Tray		Well Plate		
Part No.	Description	Part No.	Description	Unit
G1364-84521	Tray for 4 well plates, cooled	5042-1385	96-well plates, 0.5 mL, polypropylene	120/pk
		5042-1386	96-well plates, 0.5 mL, polypropylene	10/pk
G1364-84531	Tray for 4 well plates, adjustable, cooled	5042-6454	96-deep well plates, 1 mL, polypropylene	50/pk
		5042-1389	Closing mats for 96-well plates, silicone, pre-slit, fits 96-well plates P/N 5042-1385 and 5042-1386 only	50/pk
G1364-84522	Tray for 2 well plates, 10 funnels, cooled	5042-1388	384-well plates, 90 µL, polypropylene	30/pk
		5065-4402	96-deep well collection plates with glass inserts, caps, and septa, pre-assembled, 0.35 mL	
G1367-60001	Tray for 2 well plates,	5188-5321	Glass inserts, 350 μL	1000/pk
	10 vials, 2 mL	5042-8502	96-well plates, 150 μL, conical, polypropylene	25/pk
		G2255-68700	Vial plate for 54 x 2 mL vials	6/pk
		5022-6538	Plate for 27 Eppendorf safe lock tubes, 0.5/1.5/2 mL	-
		5022-6539	Vial plate for 15 x 6 mL vials	



 $\begin{array}{c} \text{Collection plate, showing 96-position closing mat,} \\ 5042\text{-}1389 \end{array}$



Vial plate, G2255-68700



Plate for safe lock tubes, 5022-6538

Fraction Collector Capillary Kits and Needles

Module	Max Flow Rate	Tube Size	Tubing Kit	Needle Length	Needle	Typical Use
G1364B	100 mL/min	0.8 mm ID	G1364-68711		G1364-87201	Tubes (max 100 mm)
G1364C	1 mL/min	0.15 mm ID	G1364-68723	50 mm	G1367-87200	Tubes (max 48 mm), well plates, vials
	10 mL/min	0.25 mm ID	G1364-68712	50 mm	G1367-87200	
	10 mL/min	0.25 mm ID	G1364-68712	20 mm	G1364-87202	Funnel tray (tubes max 75 mm)
	100 mL/min	0.8 mm ID	G1364-68711	20 mm	G1364-87202	
G1364D	4 μL/min	25 μm ID	G1364-87304			MALDI targets, well plates
	4-30 μL/min	50 μm ID	G1364-87305			
	30-100 μL/min	100 μm ID	G1364-87306			



MALDI spotting adapter, G1364-83205



Well plate adapter assembly, G1364-60021



MALDI plate carrier Bruker, 5022-6541



Calibration plate Bruker, 5023-0208

G1364D Micro Fraction Collector Supplies

Стоть постольной совтость сиррине	
Description	Part No.
MALDI spotting adapter for G1364D	G1364-83205
Well plate adapter assembly for G1364C/D	G1364-60021
Flap septum, PEEK, for internal tray	G1364-27107
Fused silica/PEEK capillary, 25 µm, 50 cm	G1364-87304
Fused silica/PEEK capillary, 50 µm, 50 cm	G1364-87305
Fused silica/PEEK capillary, 100 µm, 50 cm	G1364-87306
Waste tube, PTFE, 20 cm, 1.4 mm ID, 2.0 mm OD	G1364-86711
MALDI plate carrier Bruker	5022-6541
MALDI plate carrier Bruker PAC	5022-6546
MALDI plate carrier ABI	5022-6542
MALDI plate carrier ABI Opti-TOF	5023-0238
MALDI plate carrier Agilent	5022-6543
MALDI plate carrier Micromass	5022-6544
Target plate for AP-MALDI LC/MS	G1972-60025
Calibration plate Bruker	5023-0208
Calibration plate ABI 192	5023-0209
Calibration plate ABI 10x10 & 20x20	5023-0213
Calibration plate Agilent	5023-0214
Calibration plate Micromass	5023-0215
On-line matrix kit for MALDI spotting	G1364-68706
Includes BCD board/cable, syringe, needles, adapters, connector and capillary	
Adapter, female to female 1/4-28	5042-8517
Adapter, male luer to female 1/4-28	5042-8518
Syringe, glass, 1 mL, 1/4-28 connector	5181-1541
Micro T-connector, PEEK, swept volume 29 nL, with 1/32 in. ID fittings	5042-8519
MALDI spotting tips, PTFE, 10/pk	G1364-81701



Valve Supplies

Agilent's industry-leading Manual Injection Valves are designed to ensure trouble-free operation with your HPLC System.

Our valves also feature patented "Make-Before-Break" architecture that allows you to switch between LOAD and INJECT positions without interrupting the flow. So you can analyze more samples in less time.

Valve Maintenance Notes

- Vespel is a polyimide with low wear and high chemical resistance. Vespel tolerates a pH range of 0 to 10. More basic solutions dissolve Vespel, which damages the rotor seal.
- PEEK offers a high chemical resistance and versatility, and will tolerate the entire pH range from 0 to 14.
- Tefzel is recommended for use in applications where PEEK cannot be used, such as methylene chloride or DMSO in higher concentrations.

pH Range	0-7	7-10	10-14
Vespel			
PEEK			
Tefzel			

Injection Valves

Injection Valves

Valve	Use With	Part No.	RheBuild Kit	Rotor Seal Material	Rotor Seal	Stator	Stator Face
2 position/6 port	G1313A, G1329A,	0101-0921	0101-1257	Vespel	0100-1853	0100-1850	0100-1851
injection valve, 400 bar	G1367A/B, 1120			Tefzel	0100-1849		
				PEEK	0100-2231		
2 position/6 port micro injection valve, 400 bar	G1377A, G1389A	0101-1050		Vespel	0100-2088	0100-2089	
2 position/6 port injection valve, 600 bar	G1329B, G1367C SL, G1367D SL Plus, G1367E, 1220 Infinity LC	0101-1422		PEEK	0101-1416	0101-1417	
10 port, dual loop valve, 400 bar	G2258A	0101-1385		Vespel	0101-2415	0101-1390	
2 position/6 port MBB injection valve, 400 bar	G2260A	0101-1267	0101-1268	PEEK	0101-1268*	0100-2195	
2 position/6 port ultra high pressure valve, 1200 bar	G4226A	5067-4117		Vespel	5068-0007	5068-0006	

^{*}Includes seal and stator face



 $\begin{array}{c} 2 \text{ position/6 port ultra high pressure valve,} \\ 5067\text{-}4117 \end{array}$



2 position /6 port ultra high pressure valve, 5068-0006



Switching Valve Supplies

A set of valve types specially designed for Agilent HPLC systems allows you to extend your HPLC applications. New valve offerings give you:

- More flexibility in solvent selection and column selection
- New automation capabilities in sample preparation
- Increased sample throughput through alternating column regeneration
- Increased separation performance with multidimensional chromatography

External Switching Valve Replacement Parts

Description	Use With	RheBuild Kit	Rotor Seal Material	Rotor Seal	Stator
12 position/13 port preparative solvent selection valve	G1160A	0101-1288			0101-1365
6 position/14 port column selection valve (six column selector)	G1159A	0101-1290			0101-1364
2 position/10 port valve dual-sided MBB	G1157A	0101-1359 0101-1289			0101-1362
2 position/6 port switching valve	G1158A	0101-1358 (with PEEK rotor seal)	Vespel Tefzel PEEK	0100-1855 0100-1854 0100-2233	0100-1850
2 position/6 port switching valve, 600 bar	G1158B		HP PEEK blend	0101-1409	0101-1417
2 position/6 port micro switching valve	G1162A			0100-2087	0100-2089
2 position/10 port micro switching valve	G1163A			0101-1361	0101-1363
6 position/7 port selection valve	G1156A			0101-1361	0101-1410

Internal Switching Valves

Description	Use With	Complete Valve	Valve Head	Rotor Seal Material	Rotor Seal	Stator Face	Stator Head	Bearing Ring Isolation Seal	RheBuild Kit*
2 position/6 port,	G1316A/B	0101-0920		Tefzel	0100-1854	0100-1851	0100-1850	0100-1852	0101-1258
400 bar				Vespel	0100-1855				
				PEEK	0100-2233				
2 position/6 port ultra high pressure, 1200 bar	G1316C		5067-4117		5068-0008		5068-0006	1535-4045	
2 position/6 port micro, 400 bar	G1316A/B	0101-1051			0100-2087	0100-2089			
2 position/6 port, 600 bar	G1316B	0101-1420	5067-4137		0101-1409		0101-1417		
2 position/10 port ultra high pressure, 1200 bar	G1316C		5067-4118		5068-0012		5068-0011	1535-4045	
2 position/10 port, 400 bar	G1316A/B	0101-1343		PEEK	0101-1361		0101-1362		0101-1360
2 position/10 port, 600 bar	G1316B	0101-1419	5067-4144		0101-1415		0101-1421		
8 position/9 port low pressure, 400 bar	G1316C		5067-4108		5067-4113		5067-4112	1535-4045	5067-4113
8 position/9 port high pressure, 600 bar	G1316C		5067-4107		5067-4111		5068-0001	0100-1852	
8 position/9 port ultra high pressure, 1200 bar	G1316C		5067-4121		5068-0002		5068-0001	1535-4045	
WI I I I I I I I I I I I I I I I I I I									

^{*}Includes rotor and stator



Manual Injection Valves

Agilent provides the latest developments in LC injection technology from Rheodyne.

- Continuous flow path with "Make-Before-Break" design
- Sample capacity
- · Choice of stainless or PEEK flow path
- Easy access to fittings due to wide 30° port angles

Series 7725i and 9725i Analytical Injection Valves

Stainless steel (SS) 7725i and PEEK 9725i valves are the most popular injection valves for analytical HPLC. Features include:

- A 20 µL loop (installed). Loops are also available in stainless steel or PEEK from 5 µL to 5 mL (10 mL for PEEK)
- Make-Before-Break (MBB) technology allows switching without flow interruption
- Wide 30° port angles offer easier access to fittings
- Built-in position sensing switch provides the chromatograph with a reproducible start signal

Series 3725i-038 and 3725i Preparative Injection Valves

The series 3725i-038 (stainless steel) and 3725i (PEEK) are the most suitable manual valves for large sample volumes, high flow rates, and preparative columns sized 1.0-10 cm in diameter.

- Versatile ports accommodate 1/8 in. (3.2 mm) and 1/16 in. (1.6 mm) OD tubing. Note: 1/16 in. OD tubing requires an adapter, P/N 5067-1503
- 1.0 mm diameter passages allow flow rates up to 800 mL/min with virtually no pressure drop
- Make-Before-Break technology allows switching without flow interruption
- · High reproducibility for both partial-filling and complete-filling methods
- Sample range is 100 µL to 20 mL (10 mL loop is installed)
- Flow range is 10 to 800 mL/min
- Built-in position sensing switch gives the chromatograph a reproducible start signal

Manual Injection Valves with Position Sensing Switches

Description	Comments	Part No.	Rotor Seal Material	Rotor Seal	Stator	Stator Face	RheBuild Kit
7125		N/A	Vespel	0101-0623		0101-0624	
			Tefzel	0101-0620			
			PEEK	0101-1255			
7725i, stainless steel	Analytical scale	5063-6502	Vespel	0101-0623	0100-1860	0100-1859	0101-1254
9725i, PEEK	Analytical scale	0101-1253	Tefzel	0101-0620			
3725i, stainless steel prep valve	Preparative scale	0101-1232	PEEK	0101-1233			
3725i, PEEK prep valve	Preparative scale	0101-1231	PEEK	0101-1233			
7010/7000/7040		N/A	PEEK	0101-1256			
Manual prep injection valve kit, stainless steel	Includes position sensing, 10 mL loop, 25 mL syringe, ring mounting bracket, start cable and SS connecting capillaries, 0.5 mm ID, 40 cm and 60 cm	5065-9922					
2 position/6 port manual injection valve for 1120	Does not include 20 μL loop and needle port	5067-4104	PEEK	5067-4105	0100-1850		



7725i manual injection valve



Ring stand mounting bracket, 1400-3166

Manual Injection Valve Replacement Parts

- Rotor seals wear with use and need routine replacement
- Stators only need replacement if the ports are damaged
- PEEK rotor seals are incompatible with concentrated nitric and sulfuric acids

Manual Injection Valve Replacement Parts

Description	Comments	Part No.
Isolation seal	For Rheodyne Series 7725, 9725, 3725	1535-4046
Ring stand mounting bracket		1400-3166
PEEK adapter, 1/8 in. to 1/16 in.	For 3725i	5067-1503
Position sensor switch for manual valves		0490-1849

Tips & Tools

Don't forget, we have special offers throughout the year.

To learn more, visit www.agilent.com/chem/specialoffers

Manual Injection Valve Sample Loops

The right mix of injection valve sample loops are available for your application needs. Agilent offers factory-cut and finished loops of the highest quality.

- Stainless steel loops are square cut and free of burrs for a flush connection
- Flexible PEEK loops have a clean, straight cut for low dead volume connections



- Sample loops for Rheodyne 7725 Series and 7125 Series valves are not interchangeable due to the change in port angle
- · Actual volumes can differ due to tolerance of metal tubing bore
- Accuracy of large metal loops is ±5%, intermediate loops ±10%, small loops ±30%



PEEK Sample Loops

- Inert to most organic solvents
- Wall thickness, temperature, exposure time and concentration of organic solvents affect the durability of PEEK tubing
- Concentrated nitric acid and sulfuric acid weaken PEEK tubing
- THF, methylene chloride and DMSO cause PEEK to swell
- Actual volumes can differ because of tolerance of tubing bore
- Accuracy of large PEEK loops is $\pm 14\%$, intermediate loops $\pm 21\%$, small loops $\pm 65\%$





Manual Injection Valve Sample Loops

Volume	ID (mm)	Material	Use With	Part No.
5 μL	0.18	SS	7125 and 7010	1535-4860
	0.18	SS	7725	0101-1248
	0.18	PEEK	9725	0101-1241
10 μL	0.30	SS	7125 and 7010	0101-0376
	0.30	SS	7725	0100-1923
	0.25	PEEK	9725	0101-1240
20 μL	0.51	SS	7125 and 7010	0101-0377
	0.30	SS	7725	0100-1922
	0.25	PEEK	9725	0101-1239
50 μL	0.51	SS	7125 and 7010	0101-0378
	0.51	SS	7725	0100-1924
	0.51	PEEK	9725	0101-1238
100 μL	0.51	SS	7125 and 7010	0101-0379
	0.51	SS	7725	0100-1921
	0.51	PEEK	9725	0101-1242
200 μL	0.76	SS	7125 and 7010	0101-1252
	0.76	SS	7725	0101-1247
	0.51	PEEK	9725	0101-1237
500 μL	0.76	SS	7125 and 7010	0101-1251
	0.76	SS	7725	0101-1246
	0.76	PEEK	9725	0101-1236
1 mL	0.76	SS	7125 and 7010	0101-1219
	0.76	SS	7725	0101-1245
	0.76	PEEK	9725	0101-1235
2 mL	1.00	SS	7125 and 7010	0101-1250
	1.00	SS	7725	0101-1244
	0.76	PEEK	9725	0101-1234
	1.6	PEEK	3725	0101-1229
5 mL	1.00	SS	7125 and 7010	0101-1249
	1.00	SS	7725	0101-1243
	0.76	PEEK	9725	0101-1230
	1.6	PEEK	3725	0101-1228
10 mL	2.0	PEEK	3725	0101-1227
20 mL	2.0	PEEK	3725	0101-1226



Syringes for Manual Injection

Agilent syringes for manual injection valves have a blunt-tip point style needle to prevent damaging the valve's internal parts. They can be used with any type/brand of manual injection valve.

LC Manual Syringes with Fitted Plungers

Volume (µL)	Description	Unit	Needle	Part No.
5	Fixed		22 gauge/2 in./LC	5190-1480
10	Fixed		22 gauge/2 in./LC	5190-1484
	Removable		22 gauge/2 in./LC	5190-1485
	Replacement needle for 10 µL syringe	3/pk		5190-1486
25	Fixed		22 gauge/2 in./LC	5190-1494
50	Fixed		22 gauge/2 in./LC	5190-1501
100	Fixed		22 gauge/2 in./LC	5190-1508
250	Fixed		22 gauge/2 in./LC	5190-1515
500	Fixed		22 gauge/2 in./LC	5190-1522

LC Manual Syringes with PTFE-Tipped Plungers

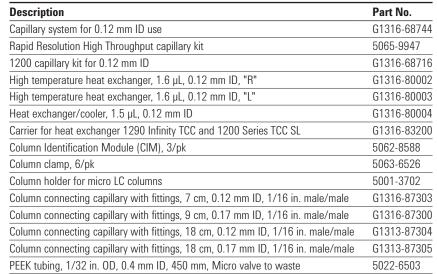
Volume (µL)	Description	Unit	Needle	Part No.
10	Removable		22 gauge/2 in./LC tip	5190-1492
	Replacement needle for 10 µL syringe	3/pk		5190-1486
	Replacement plunger with PTFE tip for 10 µL syringe			5190-1558
25	Removable		22 gauge/2 in./LC tip	5190-1499
	Replacement needle	3/pk		5190-1571
	Replacement plunger with PTFE tip for 25 µL syringe			5190-1560
50	Removable		22 gauge/2 in./LC tip	5190-1505
	Replacement needle	3/pk		5190-1571
	Replacement plunger with PTFE tip for 50 µL syringe			5190-1561
100	Removable		22 gauge/2 in./LC tip	5190-1512
	Replacement needle	3/pk		5190-1571
	Replacement plunger with PTFE tip for 100 µL syringe			5190-1562
250	Removable		22 gauge/2 in./LC tip	5190-1520
	Replacement needle	3/pk		5190-1571
500	Removable		22 gauge/2 in./LC tip	5190-1526
	Replacement needle	3/pk		5190-1571
	Replacement plunger with PTFE tip for 500 µL syringe			5190-1564



High temperature heat exchanger, G1316-80002

Thermostatted Column **Compartment Supplies**

Thermostatted Column Compartment Supplies





Heat exchanger/cooler, G1316-80004



Column Identification Module, 5062-8588

Capillary Tubing Kits

Capillary kits are available for easy ordering and setup of the switching valves. They include all capillaries and fittings for specific applications, as well as bulk PEEK capillaries and a capillary cutter to add maximum flexibility.

Capillary Tubing Kits

Application	Valve Kit	Part No.
Column regeneration	G1157A	G1156-68711
Capillaries: 0.17 mm ID		
Column regeneration	G1157A	G1156-68713
Capillaries: 0.25 mm ID		
Column regeneration	G1316A #057	G1316-68711
Capillaries: 0.17 mm ID		
Column selection	G1159A	G1156-68712
Capillaries: 0.17 mm ID		
Sample enrichment	G1316A #055	G1316-68710
Capillaries: 0.17 mm ID		
Sample enrichment	G1158A	G1156-68714
Capillaries: 0.17 mm ID		
Solvent selection	G1160A	G1160-68706
Flow rate up to 10 mL/min		5067-4601*


^{*}Use for method development applications. Kit contains longer tubing.

Tips & Tools

To learn more about Agilent's complete portfolio of services, please visit **www.agilent.com/chem/services**



PARTS AND SUPPLIES



Capillary Kits for Column Selection

Description	Use With	Part No.
Capillary kit	1290 Infinity TCC 2 pos/	5067-4646
Contains capillaries (0.12 mm ID) and low dispersion heat exchangers	6 port QuickChange valve	
Capillary kit	1290 Infinity TCC 2 pos/	5067-4682
Contains capillaries (0.12 mm ID) and low dispersion heat exchangers	10 port QuickChange valve	
Capillary kit	1290 Infinity TCC 2 pos/	5067-4730
Contains capillaries (0.17 mm ID)	10 port QuickChange valve	
Low dispersion capillary kit	1290 Infinity TCC 6 pos/ 14 port QuickChange valve	5067-4729
Method development capillary kit, low dispersion, short columns	1290 Infinity TCC 8 pos/ 9 port QuickChange valve	5067-1595
Contains capillaries (0.12 mm ID), fittings and low dispersion heat exchanger for up to 8 columns of up to 100 mm length		
Method development capillary kit, general purpose	1290 Infinity TCC 8 pos/	5067-1596
Contains capillaries (0.17 mm ID) and fittings	9 port QuickChange valve	
for up to 6 columns of up to 250 mm length		
Method development capillary kit, low dispersion, long columns	1290 Infinity TCC 8 pos/ 9 port QuickChange valve	5067-1597
Contains capillaries (0.12 mm ID), fittings and low		
dispersion heat exchanger for up to 6 columns		
of up to 250 mm length		



Detector Supplies

Agilent wavelength detectors combine exceptional flexibility with superior instrument control, data communication, and analytical capabilities. This section shows you how to maintain your detector's high level of selectivity and sensitivity.

Detector Maintenance Tips		
Symptom	What To Do	Additional Information
Lamp does not ignite	Exchange the lamp	Perform a wavelength calibration test and an intensity test after lamp replacement
Noise exceeds application limit	Exchange the flow cell	Perform a wavelength calibration test after flow cell replacement
Drift exceeds application limit	Exchange the lamp	Perform a wavelength calibration test and a pressure tightness test after flow cell replacement
Leaky flow cell (For G4212 only)	Exchange the flow cell	Perform a wavelength calibration test after flow cell replacement
Leaky flow cell (For all G1314/G1315/G1365 detectors)	Clean or exchange the flow cell	Perform a wavelength calibration test and a pressure tightness test after flow cell replacement
Lower intensity (For G4212 only)	Exchange the flow cell	Perform a wavelength calibration test after flow cell replacement
Lower intensity (For all G1314/G1315/G1365 detectors)	Clean or exchange the flow cell	Perform a wavelength calibration test and a pressure tightness test after flow cell replacement



Deuterium lamp, 1100DAD/MWD longlife – C

Certified Lamps

- · All lamps are tested for noise and drift specifications, correct operating voltage, light intensity and proper alignment
- Improved coating process increases Agilent lamp lifetimes up to 50%
- Agilent deuterium lamps are designed with a much narrower aperture providing increased light intensity and decreased noise - translating into an appreciably higher signal-to-noise ratio
- By providing higher sensitivity, Agilent lamps can extend detection capabilities and improve qualification at trace levels – for more than 2,000 hours of use

Agilent's lamps are manufactured in an ISO 9001 certified environment and are fully traceable throughout every step of the production process. Each lamp is then tested to ensure it meets Agilent's performance specifications. Test equipment is regularly calibrated using optical standards certified by NIST (National Institute of Standards and Technology) or PTB (Physikalisch-Technische Bundesanstalt).



Deuterium lamp, G1314-60100

Long life HiS Deuterium lamp, 5190-0917

Detector Lamps

Description	Comments	Part No.
Variable Wavelength Detector (VWD)		
Long life Deuterium lamp with RFID tag	For G1314D/E/F	G1314-60101
Long life Deuterium lamp	For G1314A/B/C, 1120 and 1220 Infinity LC	G1314-60100
Diode Array Detector (DAD)/Multiple	Wavelength Detector (MWD)	
Long life HiS Deuterium lamp (8-pin) with RFID tag	For G4212A/B	5190-0917
Long life Deuterium lamp with RFID tag	For G1315C/D and G1365C/D	2140-0820
Long life Deuterium lamp	For G1315A/B and G1365A/B	2140-0813
Long life Deuterium lamp	For G1315A/B and G1365A/B	5181-1530
Deuterium lamp	For G1315A/B and G1365A/B	2140-0590
Tungsten lamp	For G1315A/B/C/D and G1365A/B/C/D	G1103-60001



Variable Wavelength Detector (VWD)

VWD Flow Cell Selection						
Typical Column Length (cm)	Typical Peak Width	Recommended I	Flow Cell			
< = 5	0.025	Micro Flow Cell				High Pressure
10	0.05	0.05-0.2 mL/min	Semi-micro Flow	/ Cell		Flow Cell For
20	0.1			Standard Flow C	Cell	Pressure
> = 40	0.2					Above 100 bar
Typical Flow Rate		0.05-0.2 mL/min	0.2-0.4 mL/min	0.4-0.8 mL/min	1-2 mL/min	0.05-5 mL/min
Internal Column Diameter		1.0 mm	2.1 mm	3.0 mm	4.6 mm	

Flow Cell and Repair Kits for VWD

				Repair Kit
Description	Use With	Specifications	Part No.	Part No.
Standard flow cell, RFID	G1314D/E/F	10 mm, 14 μL, 40 bar	G1314-60186	G1314-65061
Standard "D" type flow cell	G1314A/B/C	10 mm, 14 μL, 40 bar	G1314-60086	G1314-65061
Semi-micro flow cell, RFID	G1314D/E/F	6 mm, 5 μL, 40 bar	G1314-60183	G1315-68713
Semi-micro flow cell	G1314A/B/C	6 mm, 5 μL, 40 bar	G1314-60083	G1315-68713
Micro flow cell, 3 mm, RFID	G1314D/E/F	2 μL, 120 bar	G1314-60187	G1315-68713
Micro flow cell, 3 mm	G1314A/B/C	2 μL, 120 bar	G1314-60087	G1315-68713
Micro flow cell, 5 mm	G1314A/B/C	1 μL, 40 bar	G1314-60081	G1314-65052
High pressure flow cell, RFID	G1314D/E/F	10 mm, 14 μL, 400 bar	G1314-60182	G1314-65054
High pressure flow cell	G1314A/B/C	10 mm, 14 μL, 400 bar	G1314-60082	G1315-68713

Capillaries for VWD Flow Cell

Flow Cell Description	Part No.	Inlet Capillary	Part No.	Outlet Capillary	Part No.
Standard flow cell, RFID	G1314-60186	Inlet capillary, 0.17 mm ID, 600 mm long	5062-8522	Waste capillary, PEEK, 0.25 mm ID	5062-8535
Standard "D" type flow cell	G1314-60086			1/16 in. finger-tight PEEK fitting, 2/pk	0100-1516
Semi-micro flow cell, RFID	G1314-60183	Inlet capillary, 0.12 mm ID, 400 mm long	5021-1823	Waste capillary, PEEK, 0.25 mm ID	5062-8535
Semi-micro flow cell	G1314-60083			1/16 in. finger-tight PEEK fitting, 2/pk	0100-1516
Micro flow cell, 3 mm, RFID	G1314-60187	Inlet capillary, 0.12 mm ID,	G1314-87301	Outlet capillary, 0.17 mm ID,	G1314-87302
Micro flow cell, 3 mm	G1314-60087	310 mm long		120 mm long	
Micro flow cell, 5 mm	G1314-60081	Inlet capillary, 0.12 mm ID, 400 mm long	5021-1823	Outlet capillary, 0.17 mm ID, 120 mm long	G1314-87302
High pressure flow cell, RFID	G1314-60182	Inlet capillary, 0.17 mm ID,	G1315-87311	Outlet capillary, 0.17 mm ID,	G1314-87302
High pressure flow cell	G1314-60082	380 mm long		120 mm long	

Tips & Tools

More information is a click away. We have a variety of educational primers, application notes, maintenance guides, and literature available from Agilent for free.

To learn more, visit www.agilent.com/chem/OnlineLibrary



Diode Array Detector (DAD)/ Multiple Wavelength Detector (MWD)

Cleaning or Replacing DAD/MWD Flow Cells

- A decrease in detector performance or unusual noise levels may mean you have dirty flow cell windows
- Clean and reassemble one side of the flow cell before beginning the other side to prevent mixing the front and rear gaskets, which have different hole diameters
- While cleaning or replacing flow cell windows, if the washers fall out of the window assembly, they must be inserted in the correct order with a PTFE ring to prevent any leaks from the flow cell window
- Clean the cell body with water or isopropanol
- After opening the cell you should always use a new gasket

Typical Column Length (cm)	Typical Peak Width	Recommended F	low Cell			
<= 5	0.025	80/500 nL Flow C	ell			High Pressure
10	0.05		Semimicro Flow	Cell		Flow Cell
20	0.1			Standard Flow C	Cell	
> = 40	0.2					
Typical Flow Rate		0.05-0.2 mL/min	0.2-0.4 mL/min	0.4-0.8 mL/min	1-2 mL/min	0.05-5 mL/mi
Internal Column Diameter		0.3-1 mm	2.1 mm	3.0 mm	4.6 mm	

Flow Cell and Repair Kits for DAD/MWD

Description	Use With	Specifications	Part No.	Repair Kit Part No.
Standard flow cell with RFID tag	G1315C/D, G1365C/D	10 mm, 13 μL, 120 bar	G1315-60022	G1315-68712
Standard flow cell	G1315A/B, G1365A/B	10 mm, 13 μL, 120 bar	G1315-60012	
Semi-micro flow cell, RFID	G1315C/D, G1365C/D	6 mm, 5 μL, 120 bar	G1315-60025	G1315-68713
Semi-micro flow cell	G1315A/B, G1365A/B	6 mm, 5 μL, 120 bar	G1315-60011	
Micro flow cell, RFID	G1315C/D, G1365C/D	3 mm, 2 μL, 120 bar	G1315-60024	G1315-68713
Micro high-pressure flow cell	G1315A/B, G1365A/B	6 mm, 1.7 μL, 400 bar	G1315-60015	
500 nL flow cell		10 mm, 50 bar	G1315-68724	
80 nL flow cell		6 mm, 50 bar	G1315-68716	
Preparative flow cell	G1315A/B, G1365A/B	3 mm, 120 bar, stainless steel	G1315-60016	G1315-68712
Preparative flow cell		0.3 mm, 20 bar, quartz	G1315-60017	
Preparative flow cell		0.06 mm, 20 bar, quartz	G1315-60018	
Max-light cartridge cell	G4212A/B Infinity LC DAD	10 mm, 1.0 μL, 60 bar	G4212-60008	
Max-light cartridge cell	G4212A/B Infinity LC DAD	60 mm, 4.0 μL, 60 bar	G4212-60007	
Max-light cartridge test cell	Must be used to perform detector build-in tests		G4212-60011	

Capillaries for DAD/MWD Flow Cell

Flow Cell Description	Part No.	Inlet Capillary	Part No.	Outlet Capillary	Part No.
Standard flow cell with RFID tag	G1315-60022	Inlet capillary with heat exchanger,	G1315-87321	Outlet capillary, 0.17 mm ID, 200 mm long	G1315-87302
Standard flow cell	G1315-60012	0.17 mm ID, 590 mm long			
Semi-micro flow cell with RFID tag	G1315-60025	DAD heat exchanger capillary, 0.17 mm ID, 310 mm long	G1315-87319	Outlet capillary, 0.12 mm ID, 200 mm long	G1315-87306
				Outlet capillary, 0.17 mm ID, 200 mm long	G1315-87302
Semi-micro flow cell	G1315-60011			Outlet capillary, 0.12 mm ID, 200 mm long	G1315-87306
				Outlet capillary, 0.17 mm ID, 200 mm long	G1315-87302
Micro flow cell with RFID tag	G1315-60024	DAD heat exchanger capillary, 0.12 mm ID, 310 mm long	G1315-87339	Outlet capillary, 0.12 mm ID, 200 mm long	G1315-87306
				Outlet capillary, 0.17 mm ID, 200 mm long	G1315-87302
Micro high-pressure flow cell	G1315-60015	Inlet capillary with heat exchanger, 0.12 mm ID, 290 mm long	G1315-87325	Outlet capillary, 0.12 mm ID, 200 mm long	G1315-87306



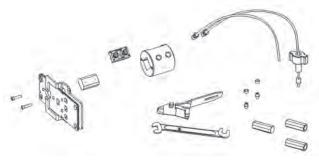
Max-light cartridge cell, G4212-60008

80 nL and 500 nL Flow Cell Supplies

Description	Unit	Part No.
Fitting screw	10/pk	5063-6593
Double winged nuts and 1/32 in. ferrules	10/pk	5065-4422
1/32 in. ferrule and stainless steel lock ring, lite touch	10/pk	5063-6592
Union adjustment tool	2/pk	5022-2146
Universal ZDV union, stainless steel, no fittings	2/pk	5022-2184
Torque wrench adapter		G1315-45003
Open end wrench, 4 mm		8710-1534

500 nL Flow Cell and Replacement Parts

Description	Comments	Part No.
500 nL flow cell	Contains quartz flow cell with 10 mm path length and 500 nL volume and connecting capillaries, max 50 bar pressure	G1315-68724
Sealing kit	Includes torque adapter, 2 cell seal assemblies, 5 lite touch front and back ferrules	G1315-68715
Quartz cell body, 10 mm		G1315-80001
Cell seal assembly, 500 nL		G1315-87101
Fused silica/PEEK capillary, 100 μm ID, 30 cm long	Inlet	G1315-87333
Fused silica/PEEK capillary, 50 µm ID, 40 cm long	Inlet	G1315-87323
Fused silica/PEEK capillary, 100 µm ID, 12 cm long	Outlet	G1315-87338
Fused silica/PEEK capillary, 50 µm ID, 12 cm long	Outlet	G1315-87328



500 nL flow cell and replacement parts

80 nL Flow Cell and Replacement Parts

Description	Comments	Part No.
80 nL flow cell	Contains quartz flow cell with 6 mm path length and 80 nL volume and connecting capillaries, max 50 bar pressure	G1315-68716
Sealing kit for 80 nL flow cell	Includes torque adapter, 2 cell seal assemblies, 5 lite touch front and back ferrules and 5 sleeves for 360 µm OD capillaries	G1315-68725
Quartz cell body, 80 nL, 6 mm path length		G1315-80002
Fused silica/PEEK capillary, 50 µm ID, 40 cm long	Inlet	G1315-87323
Fused silica/PEEK capillary, 50 µm ID, 12 cm long	Outlet	G1315-87328
Fused silica/PEEK capillary, 25 µm ID, 20 cm long	Inlet	G1315-87313
Fused silica/PEEK capillary, 25 µm ID, 60 cm long	Outlet	G1315-87318

Preparative Flow Cells and Replacement Parts

Description	Part No.
Preparative flow cell, 0.3 mm, 20 bar, quartz	G1315-60017
Preparative flow cell, 0.06 mm, 20 bar, quartz	G1315-60018
PTFE tubing, 0.8 mm ID, 2 m	G1315-67301
PTFE tubing, 0.5 mm ID, 0.8 m	G1315-67302
Cell housing	G1315-27705
1/16 in. finger-tight PEEK fitting, 2/pk	0100-1516
Quartz body, 0.3 mm	G1315-80004
Quartz body, 0.06 mm	G1315-80003
Prep flow cell, stainless steel, 3 mm, 120 bar	G1315-60016
Stainless steel connecting capillary, 0.5 mm, 250 mm	G1315-87305

Detector Maintenance Kits

Detector Maintenance Kits

Description	Kit Contents	Part No.
Variable Wavelength Detector (V	WD)	
Standard "D" type flow cell kit	Includes 2 windows, 2 gaskets #1, 2 gaskets #2	G1314-65061
Semi-micro flow cell kit	Includes 2 windows, 4 gaskets: 2 standard #1, 1 semi-micro #1, 1 semi-micro #2	G1314-65056
Micro flow cell kit	Includes 2 windows, 2 gaskets #1, 2 gaskets #2	G1314-65052
Cell repair kit, semi-micro	Includes window screw kit, 4 mm hexagonal wrench and seal kits	G1315-68713
High-pressure flow cell kit	Includes 2 windows, 2 Kapton gaskets and 2 PEEK rings	G1314-65054
Diode Array Detector (DAD)/Mul	tiple Wavelength Detector (MWD)	
Cell repair kit	Includes window screw kit, 4 mm hexagonal wrench and seal kit	G1315-68712
Cell repair kit, semi-micro	Includes window screw kit, 4 mm hexagonal wrench and seal kits	G1315-68713
Sealing kit for 500 nL flow cell	Includes torque adapter, 2 cell seal assemblies, 5 lite touch front and back ferrules	G1315-68715
Sealing kit for 80 nL flow cell	Includes torque adapter, 2 cell seal assemblies, 5 lite touch front and back ferrules and 5 sleeves for 360 µm OD capillaries	G1315-68725

Tips & Tools

Agilent offers a variety of e-Seminars and on-site training to help you learn how to be a more effective chromatographer.

For more information, visit

www.agilent.com/chem/education



1200 Series Evaporating Light Scattering Detector



Standard flow nebulizer, G4218-20000



Cartridge for gas regulator, G4218-40150

Other Detectors

G4218A 1200 Series Evaporating Light Scattering Detector Supplies

Description	Part No.
Standard flow nebulizer	G4218-20000
Semi-micro flow nebulizer	G4218-20001
Large flow nebulizer	G4218-20002
Micro flow nebulizer	G4218-20003
RRLC nebulizer	G4218-20004
Nebulization chamber, glass	G4218-40000
Black plastic nut, 13 mm diameter, glassware	G4218-40010
Black plastic nut, 22 mm diameter, glassware	G4218-40011
Black exhaust tube, 2.5 m	G4218-40110
Bulkhead	G4218-40130
Cartridge, 0.01 µm for gas regulator	G4218-40150
Pneumatic tube with stainless steel fitting	G4218-40220
Drain tube with stainless steel fitting	G4218-40100
Gas regulator with 0.01 µm filter and manometer	G4218-60100
Seal kit for nebulization chamber	G4218-68010
Caffeine standard, 250 μg/mL	G4218-85000

G1362A 1100/1200 Series Refractive Index Detector (RID) Supplies

Description	Part No.
Tubing kit	G1362-68709
Includes 300 mm recycle valve to recycle port, 200 mm recycle valve to waste port, 120 mm purge valve to recycle valve, 270 mm purge valve to sample cell, 170 mm purge valve to reference cell	
Interface tubing kit	G1362-68706
Includes 1/8 in. ferrule, 1/3 in. nut, PTFE tubing	
Interface capillary, 400 mm, 0.17 mm ID	G1362-87300
Restriction capillary, 0.17 mm ID	G1362-87301



Flow cell for G1321A fluorescence detector, G1321-60005



Stainless steel front ferrules, 5180-4108



Back ferrules 1/16 in., 5180-4114

G1321A 1100/1200 Series Fluorescence Detector (FLD) Supplies

Description	Part No.
Xenon flash detector lamp	2140-0600
Flow cell, 8 µL, 20 bar	G1321-60005
Cuvette kit, 8 µL, 20 bar	G1321-60007
Includes tubing, stainless steel fitting, front and back ferrule, PEEK fitting, syringe needle and syringe	
Cut-off filter kit:	
389, 408, 450, 500, 550 nm	5061-3327
380, 399, 418, 470, 520 nm	5061-3328
280, 295, 305, 335, 345 nm	5061-3329
Corrugated tubing, polypropylene, 6.5 mm ID, 5 m	5062-2463
PTFE tubing, FEP, 0.7 mm ID, 5 m	5062-2462
1/16 in. finger-tight PEEK fitting, 2/pk	0100-1516
Column connecting capillary with fittings, 380 x 0.17 mm	G1315-87311
1/16 in. stainless steel front ferrule, 10/pk	5180-4108
1/16 in. stainless steel back ferrule, 10/pk	5180-4114
1/16 in. stainless steel fitting, 10/pk	5061-3303
Fluorescence detector calibration sample, 1 g glycogen	5063-6597
Open end wrench, 1/4 and 5/16 in.	8710-0510
Glass syringe	9301-1446
Syringe needle	9301-0407

1100/1200 Series Chip LC Supplies

1100/1200 Series Chip LC Supplies

1100/ 1200 Octios Only 20 Ouppines	
Description	Part No.
Rotor, inner valve, 3 grooves, chip LC	G4240-23705
Rotor, outer valve, 5 grooves, chip LC	G4240-25206
PEEK fitting, special for chip LC	G4240-43200
Fused silica/PEEK capillary, 15 µm, 90 cm	G4240-87300
Nano pump to chip cube	
Fused silica/PEEK capillary, 25 µm, 105 cm	G4240-87301
Micro well plate sampler to chip cube	
Fused silica/PEEK capillary, 100 µm, 100 cm	G4240-87302
Chip cube to waste	
Fused silica/PEEK capillary, 75 µm, 100 cm	G4240-87303
Syringe pump to chip cube	
Fused Silica/PEEK capillary, 50 µm, 50 cm	G4240-87304
Inline micro filter kit, 0.5 µm, PEEK	5067-1582
Use with chip cube LC system	
Fitting with 0.5 µm PEEK frit, 10/pk	5067-1584
PEEK fitting for use with 1/32 in. OD, 10/pk	5067-1585
PEEK sample transfer capillary, 25 μm, 100 cm	G4240-87309
Micro inline filter to chip cube (Phospho-Chip application)	
PEEK capillary, 25 μm, 10 cm	G4240-87310
Micro well plate samper to micro inline filter (Phospho-Chip application)	

Tips & Tools

To learn more about Agilent's complete portfolio of services, please visit www.agilent.com/chem/services

LC/MS Supplies

Combined with Agilent's industry-leading LC systems, our single quadrupole, ion trap, triple quadrupole, TOF and Ω -TOF LC/MS solutions combine world-class performance with legendary reliability and ease-of-use.

This section contains all of the mass spectrometry supplies you need to keep your LC mass spectrometer running at peak performance.

LC/MS Maintenance Schedule			
Procedure	When to Perform		
Flush the nebulizer	Daily or at the end of each shift to flush traces of samples and buffers out of the tubing, valves, and nebulizer.		
Clean the electrospray spray chamber	Daily or anytime you suspect carryover contamination from one sample or analysis to another.		
Replace the electrospray nebulizer needle	When the needle is plugged. Common symptoms of a plugged needle are increased LC back pressure, off-axis spraying, or dripping from the nebulizer.		
Clean the APCI spray chamber	Daily or anytime you suspect carryover contamination from one sample or analysis to another.		
Replace the APCI nebulizer needle	When the needle is plugged. Common symptoms of a plugged needle are increased LC back pressure or off-axis spray from the nebulizer.		
Clean the multimode source	Daily or anytime you suspect carryover contamination from one sample or analysis to another, or when you must access the end cap and capillary cap for cleaning and inspection.		
Check calibrant levels	Monthly or weekly if you tune the LC/MS frequently.		





LC/MS Preventive Maintenance Kit

For your convenience, the LC/MS Preventive Maintenance Kit has the recommended common supplies needed for most Agilent LC/MS systems. Unique source parts should be ordered separately.

LC/MS Preventive Maintenance kit

Description	Part No.		
LC/MS Preventive Maintenance kit	5190-1443		
Foreline pump oil, Inland 45, 1 L, for E1M18/E2M28	6040-0834		
Oil mist filter element for E1M18/E2M28	1535-4970		
Filter element, 5 μm, 5/pk	0100-2051		
Spring, canted coil, 4/pk	1460-2571		
Big hydrocarbon trap, 1/4 in. fittings	BHT-4		
Rotor seal, Vespel, pH 0 to 10	0100-1855		

Tips & Tools

Save ordering time and money with the LC/MS PM Kit! It contains the common supplies specified in Agilent service engineer preventive maintenance procedure for LC/MS platforms.

LC/MS Supplies

Description	6100 Series Single Quadropole LC/MS	6200 Series TOF LC/MS	6300 Series Ion Trap LC/MS	6400 Series Triple Quadropole LC/MS	6500 Series Accurate- Mass Q-TOF LC/MS	Part No.
ES nebulizer assembly, original	*	♦	♦	*	*	G1946-60098
ES nebulizer needle (original) replacement kit	*	♦	♦	*	*	G2427A
ES nebulizer assembly, new	*	*	*	*	*	G1958-60098
ES nebulizer needle (new) replacement kit	*	♦	♦	*	*	G1958-60136
APCI nebulizer assembly	*	♦	*	*	*	G1946-60037
APCI nebulizer needle replacement kit	*	•	•	*	*	G2428A
Needle assembly APCI/Multimode	*	♦	♦		*	G1947-60103
Corona needle APCI/Multimode	*	♦	♦	*	*	G1947-20029
Capillary cap, high temperature, 3.0 mm	*	♦	*	*	*	G1946-20301
Capillary, 0.5 mm ID, dielectric*	*		•			G1946-80009
Capillary, 0.6 mm ID, dielectric*	*	♦	♦	*	*	59987-20040
Capillary, 0.6 mm ID, resistive, fast polarity switching*				*		G1960-80060
Spring, canted coil, 0.25 in. ID, 0.53 mm	*	*	•	*	*	1460-2571
1/6 in. tee, low dead volume, stainless steel		♦			*	0100-0969

^{*}Dielectric capillary supports standard polarity switching only. Resistive capillary supports fast polarity switching

(Continued)



Corona needle APCI, G1947-20029

Tips & Tools

ES nebulizer (original) is compatible with the following ion sources:

- ESI G1948A with Serial Number < US91801994
- ESI G1948B with Serial Number < US91201787
- Multimode G1978A with Serial Number < US90800804
- Multimode G1978B with Serial Number < US90700787
- Dual ESI G3251A with Serial Number < US91200355
- Dual ESI G3251B with Serial Number < US91200355



LC/MS Supplies

Description	6100 Series Single Quadropole LC/MS	6200 Series TOF LC/MS	6300 Series Ion Trap LC/MS	6400 Series Triple Quadropole LC/MS	6500 Series Accurate- Mass Q-TOF LC/MS	Part No.
Syringe adapter			•			9301-1291
Syringe pump			*			3162-0178
1/16 in. finger-tight PEEK fitting		•	*		*	0100-1516
Female luer to female 10/32 adapter		♦	♦		*	0100-2304
PEEK tubing		♦	*		*	0890-1915
Gas-tight syringe, PTFE luer lock		•	♦		*	5182-9710
High-throughput skimmer, 2 mm		♦		*	*	G1969-20302
Skimmer 1 (G1956A/B)	*					G1956-20302
HED assembly	*					G1946-80019
HED assembly (G6140A, G6460A, G6530A)				*		G2571-80103
HED assembly		♦				G1956-80000
Electron multiplier replacement horn	*	*		*		05971-80103
Replacement horn and dynode	•		*	*		G2441-80010

^{*}Dielectric capillary supports standard polarity switching only. Resistive capillary supports fast polarity switching





LC/MS Foreline Pump Supplies

Description	Part No.
Oil mist filter kit for E1M18/E2M28	3162-1056
Oil mist cartridge filter for MS40+	G1960-80039
Oil return kit	3162-1057
Foreline pump oil, Inland 45, 1 L, for E1M18/E2M28	6040-0834
Rotary pump oil, 4 L, for E1M18/E2M28	6040-0798
Foreline exhaust adapter	59980-20134
Hose clamp	1400-0563
Oil mist filter element for E1M18/E2M28	1535-4970
KF25 clamp, stainless steel	0100-0549
KF25 coseal (inside clamp)	0100-1597
Exhaust tubing	0890-1727
Pump oil drip pan	G1946-00034

LC/MS Chemicals

Description	6100 Series Single Quadropole LC/MS	6200 Series TOF LC/MS	6300 Series Ion Trap LC/MS	6400 Series Triple Quadropole LC/MS	6500 Series Accurate- Mass Q-TOF LC/MS	Part No.
ES/APCI positive ion performance standard, 5 x 1 mL ampoules	•	*		*	•	G2423A
Electrospray LC demo sample (Sulfamix)	•			*		59987-20033
ESI+APCI LC demo sample	•					G1978-85000
ES negative ion performance standard, 5 x 1 mL ampoules	•			*		G2424A
APCI negative ion performance standard, 5 x 1 mL ampoules	•					G2425A
ES/APCI positive ion performance standard	•					G1946-85004
Multiple-charge compound performance evaluation sample (horse heart myoglobin)	•					G2426A
Caffeine standards kit for LC/MS OQ/PV	•					8500-6917
ES/APCI positive ion performance standard, 5 x 1 mL ampoules	•					G2423A
ES-TOF reference mix, 6 x 2 mL ampoules		*			*	G1969-85001
ES-TOF biopolymer reference standard kit		♦				G1969-85003
Flushing solvent	♦	•	•	•	♦	G1969-85026
High purity water, 4 L	♦	♦	♦	♦	♦	8500-2236
Methyl alcohol, 1 L	♦	♦	♦	♦	♦	8500-1867
Ammonium formate	♦	♦	♦	♦	♦	G1946-85021
Formic acid, 5 mL	♦	•	•	•	*	G2453-85060
Acetonitrile, 1 L	•	•	•	•	♦	G2453-85050

^{*}Recommended item for familiarization

LC/MS Common Supplies*

Description	Part No.
Common Parts	
Filter element, 5 µm, 5/pk	0100-2051
Rotor seal, Tefzel, pH 0 to 14	0100-1854
Rotor seal, Vespel, pH 0 to 10	0100-1855
Inlet filter assembly	G1946-60180
SSV long drain tubing assembly	G1969-60086
Spring, canted coil	1460-2571
Cleaning Supplies	
Abrasive mesh, 4000 grit	8660-0827
Capillary cleaning wire for dip tube	G1946-80054
Cleaning powder, dielectric capillary, Alconox	5190-1401
Cloths, lint-free	05980-60051
Cotton swabs, 100/pk	5080-5400
Gas Purifiers	
Big hydrocarbon trap, 1/4 in. fittings	BHT-4
Big moisture trap, 1/4 in. fittings	BMT-4
Big universal trap, 1/4 in. fittings	RMSN-4
Big universal trap, 1/8 in. fittings, Nitrogen	RMSN-2
Tools	
LC/MS tool kit	G1946-60157
Nebulizer adjustment fixture	G1946-20215
Nebulizer 25X magnifier	G1946-80049
Plastic tubing cutter	8710-1930
Screwdriver, Torx T15	8710-1622
Screwdriver, Torx T20	8710-1615
Open end wrench, 1/4 and 5/16 in.	8710-0510
Wrench, 1/2 and 7/16 in.	8710-0806
Needle nose pliers, pointed serrated jaws	8710-0004
3 mm wrench for nebulizer needle adjustment	8710-2699

^{*}These parts are common to all LC/MS systems

Tips & Tools

More information is a click away. We have a variety of educational primers, application notes, maintenance guides, and literature available from Agilent for free.

To learn more, visit www.agilent.com/chem/OnlineLibrary





Quiet Cover

Quiet Cover

Agilent has a solution to the frequent maintenance and inherent noise of LC/MS rough pumps. The Quiet Cover II was designed for easy movement, maintenance, and better living with rough pumps used with Agilent and other LC/MS systems.

- · Locking castors to move heavy pump for maintenance
- No tools necessary to remove sectioned cover for easy access to pump
- · Built in lift-and-tilt lever raises end of pump to drain oil
- · Removable drip pan with well and hand holds to collect and transport oil
- Sound absorbing cabinet with resistant foam insulation to reduce pump noise
- Pump mounted on cushioned grommets to minimize vibration
- 2 Integrated fans maintain temperature inside cover
- LEDs and audible alarm if temperature exceeds 35°C limit
- Maximum ambient temperature of 35°C when airflow is neither restricted nor recycled
- Standard one-year warranty; installation and familiarization included with new LC/MS orders

The Quiet Cover II is compatible with these Agilent LC/MS Systems that use Edwards pumps:

- 6300 Traps: G2440DA, G2451AA, G4533AA, G2474SS
- 6410 QQQ: G6410AA
- 6210 TOF: G3250AA, G3252A
- 6510AA Q-TOF: G6510AA
- Any analytical system using BOC Edwards pumps (lbs/kg): E2M28, E2M18, E1M18

Please confirm rough pump used in your Agilent LC/MS system to ensure compatibility.

Quiet Cover II for Agilent LC/MS Systems

Description	Part No.
Quiet Cover II for Agilent LC/MS Systems	G3199B
12.5 W x 17.3 H x 33.5 L	

LC/MS Standards Kits

LC/MS Standards Kits

Description	Part No.
Caffeine standards kit for LC/MS 0Q/PV	8500-6917
Includes 5 ampoules, 5 mL each: 0.5, 1.0, 5.0, 25.0, and 50.0 μ g/mL in water	
Caffeine standards kit for LC/MS-Trap OQ/PV	5065-9908
Includes 5 ampoules, 5 mL each: 0.1, 0.5, 1.0, 5.0, 10.0, µg/mL caffeine in water	
Sulfa drug standards kit for LC/MS OQ/PV	5188-6523
5 x 2 mL ampoules with 4 sulfa drugs in water/methanol 70:30	

LC/MS Analyzer Kit Standards

Description	Part No.
LC/MS toxicology calibration mixture, 3 x 1 mL ampoules	5190-0470
Method EN12916/IP391 LC standard calibration kit, 4 x 1 mL ampoules	5190-0484
Method EN12916/IP391 system calibration standard kit, 2 x 1 mL ampoules	5190-0485
LC TOF/QTOF/QQQ pesticide test mixture, 2 solutions, 3 x 1 mL ampoules of each	5190-0469

LC/MS Calibrant Mixes

Description	Part No.
ESI tuning mix, 100 mL	G2421A
APCI/APPI calibrant solution, 100 mL	G2432A
ESI tuning mix for ion trap, 100 mL	G2431A
ES-TOF tuning mix, 100 mL	G1969-85000
APCI-L low concentration tuning mix, 100 mL	G1969-85010
MMI-L low concentration tuning mix, 100 mL	G1969-85020

Tips & Tools

Agilent offers a variety of e-Seminars and on-site training to help you learn how to be a more effective chromatographer.

For more information, visit www.agilent.com/chem/education

LC/MS Calibrant Mix and Source Compatibility Matrix

Source	6100 Series Single Quadropole LC/MS*	6140A/6150B Single Quadropole LC/MS	6200 Series TOF LC/MS	6300 Series Ion Trap LC/MS	6400 Series Triple Quadropole LC/MS	6500 Series Accurate-Mass Q-TOF LC/MS
ESI	G2421A	G1969-85000	G1969-85000	G2431A	G1969-85000	G1969-85000
APCI	G2432A	G1969-85010	G1969-85010	G2432A	G1969-85010 ²	G1969-85010 ²
APPI	G2432A	G2432A	G1969-85010	G2432A	G2432A ²	G1969-85010 ²
MMI	G2432A	G1969-85000	G1969-85020	G2432A	G1969-85020	G1969-85020
NanoESI			G1969-85000 ⁴	G2431A		G1969-85000 ⁴
HPLC chip cube		G1969-85000 ²	G1969-85000 ⁴	G2431A ¹	G1969-85000 ³	G1969-85000 ⁴

^{*}G6110A, G6120A/B, G6130A/B



¹5X dilution suggested

 $^{^2\}mbox{No}$ autotune

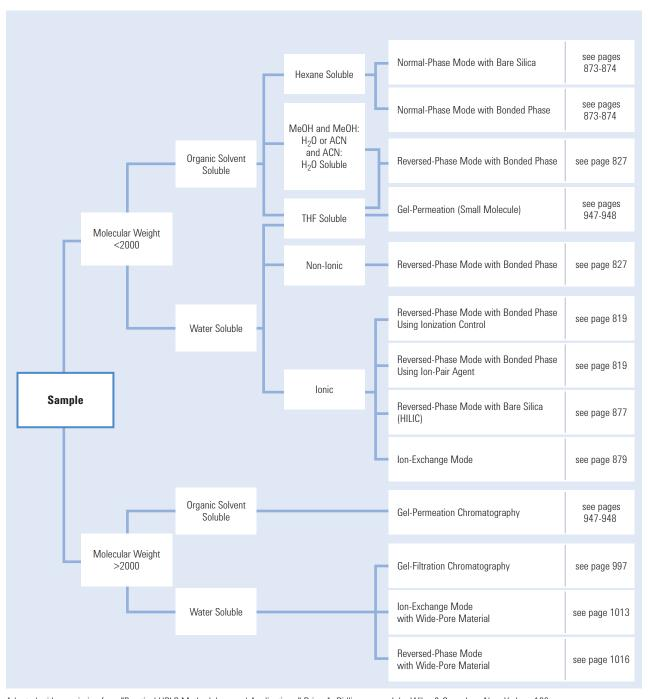
³ESI positive tune only

⁴Calibration only

LC and LC/MS Columns

HPLC Column Selection

To use the column selection guide diagram below, simply follow the path for your analyte and mobile phase. At the far right, follow your final column selection to the pages indicated.



Adapted with permission from "Practical HPLC Methodology and Applications," Brian A. Bidlingmeyer, John Wiley & Sons, Inc., New York, p. 109

Column and Mobile Phase Guidelines: Reversed Phase

HPLC columns consist of two parts: the column chemistry and hardware. For the proper column chemistry, consult the catalog section for each type of bonded phase. For choosing column hardware and particle sizes, consult the section on column sizes and rapid separations, including Agilent ZORBAX Rapid Resolution HT, Solvent Saver, Capillary and PrepHT columns.

Pore Size Selection

Choose a column packing with small pore (60-120Å) if the solute molecular weight is less than about 5000. Otherwise, use column packing with the 300Å pore size.

Particle Size Selection

The typical particle size for HPLC columns is 5 μ m with 3.5 μ m and smaller now common in method development. If high-speed analyses or higher resolution analyses are required, packing with 1.8 μ m and 2-3 μ m particles can be used. Shorter columns with these particles can produce faster high-resolution separations, with the 1.8 μ m particle size providing the highest efficiency and 2.7 μ m superficially porous providing similar results. With 1.8, 2.7, 3.5 and 5 μ m particle sizes to choose from, start with the smallest particle size for your HPLC or UHPLC – 400 bar, 600 bar, or 1200 bar – to achieve the best results.

Column Configuration

Choosing the best column size for method development has changed dramatically in the past few years. Smaller 3.0 mm ID or 2.1 mm ID columns are now used more than 4.6 mm ID to lower solvent use and achieve compatibility with MS detectors. And shorter 50, 75 and 100 mm long columns can be a great starting choice, with longer columns used only when more resolution is needed or when 3.5 and 5 μ m particle sizes are used.

Silica Type and Bonded Phase

Base Material

The base material for an LC column is most often high purity silica material with totally porous particles such as that used in most Agilent ZORBAX columns. However, more choices are available, including polymer material with high pH stability used in PLRP-S columns and superficially porous silica particles such as those used in Poroshell 120 columns. The high purity Type B silicas, including the ZORBAX Rx-Sil used in ZORBAX Eclipse Plus, and superficially porous Poroshell 120, are an excellent first choice for most methods. Type A silicas, such as ZORBAX SIL, used in Original ZORBAX columns, are still manufactured and used in many methods.

Bonded Phase

A good first choice for bonded phase is C18 or C8, and the recommended starting column choices are Eclipse Plus C18 or Poroshell 120 EC-C18. These two choices provide excellent peak shape and can be used over the pH range 2-9, accommodating most typical LC and LC/MS mobile phases. If the sample solutes of interest are not adequately separated on these columns, CN and Phenyl columns – including Phenyl, Phenyl-Hexyl and Diphenyl – may offer significant differences in selectivity from straight-chain alkyl phases to effect the separation.

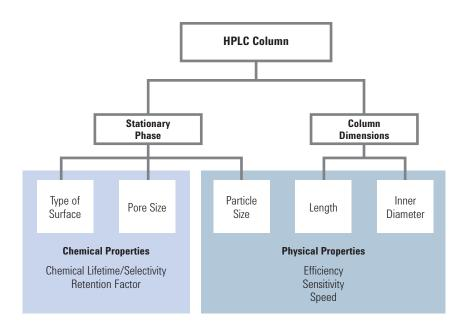
pH and Mobile Phase

The choice of mobile phase for a reversed-phase system starts with selecting the organic modifier. Acetonitrile is the most commonly used organic modifier. However, selectivity differences and sample retention will vary significantly among mobile phases containing acetonitrile, methanol, and tetrahydrofuran (THF). Sample solubility is likely to differ in such solvents and dictate use of a specific solvent or solvents. UV detection at certain wavelengths is not possible with certain modifiers (e.g., methanol at 200 nm).

Tips & Tools

Agilent offers a variety of e-Seminars and on-site training to help you learn how to be a more effective chromatographer.

For more information, visit www.agilent.com/chem/education

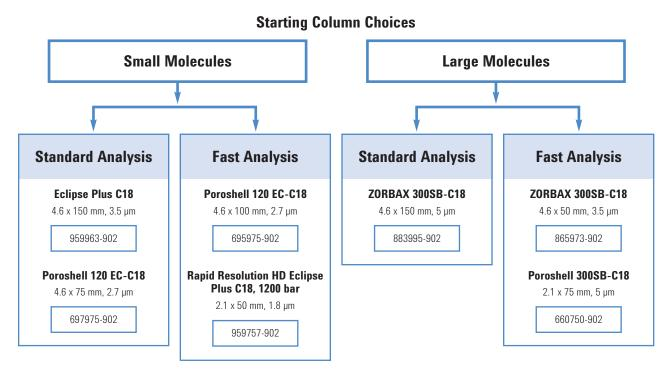


Column Choice Relative to Application Objective	
Application	Objective Column Diameter (mm)
Very high sensitivity, LC/MS, peptides and proteins	0.1, 0.075
Very high sensitivity, limited sample, LC/MS, peptides and proteins	0.3, 0.5
High sensitivity, limited sample, LC/MS	1.0
Save solvent; special low-volume instrumentation is available	2.1
Special detectors, e.g., mass spec	2.1
High sensitivity, limited sample	2.1
Save solvent; standard HPLC equipment available, LC/MS	3.0
Standard separations	4.6
Small-scale (mg) preparative separations	9.4
Large-scale preparative separations (100 mg-gram)	21.2
Large-scale preparative separations (up to 100 mg-gram)	30, 50

Consult the Column Hardware section for guard column configurations

Recommended Column Choices for Method Development





USP Designations

The US Pharmacopeia (USP) is a standard source for many pharmaceutical methods that specifies columns by packing materials rather than by manufacturer. Listed below are the recommended Agilent Technologies HPLC columns suitable for most LC methods listed with the USP.

USP Method	USP Packing Materials	Column	Particle Size (μm)	Page No.
L1	Octadecyl silane chemically bonded to porous silica	Poroshell 120 EC-C18	2.7	822
	or ceramic micro-particles, 1.5 to 10 μm in diameter	Poroshell 120 SB-C18	2.7	822
		ZORBAX Eclipse Plus C18	1.8, 3.5, 5	827
		ZORBAX Eclipse XDB-C18	1.8, 3.5, 5, 7	831
		ZORBAX SB-C18	1.8, 3.5, 5, 7	838
		ZORBAX Rx-C18	3.5, 5	854
		ZORBAX Extend-C18	1.8, 3.5, 5, 7	850
		ZORBAX ODS	3.5, 5, 7	870
		ZORBAX ODS classic	5	870
		Pursuit XRs C18	3, 5, 10	862
		Pursuit C18	3, 5, 10	860
		Polaris C18-A	3, 5, 10	867
		Polaris C18-Ether	3, 5	867
		SepTech ST60 C18	10	928
		SepTech ST150 C18	10	928
L2	Octadecyl silane chemically bonded to porous silica gel of a controlled surface porosity that has been bonded to a solid spherical core, 30 to 50 µm in diameter	N/A		
L3	Porous silica particles, 5 to 10 µm in diameter	ZORBAX SIL	5	873
		ZORBAX Rx-Sil	3.5, 5	873
		Pursuit XRs Si	3, 5, 10	862
		Polaris Si-A	5, 10	867
		MicroSpher Si	5	
		Microsorb 100 Si	5	
L4	Silica gel of controlled surface porosity bonded to a solid spherical core, 30 to 50 µm in diameter			
L5	Alumina of controlled surface porosity bonded to a solid spherical core, 30 to 50 µm in diameter	N/A		
L6	Strong cation-exchange packing: sulfonated fluorocarbon polymer coated on a solid spherical core, 30 to 50 µm in diameter	N/A		

USP Method	USP Packing Materials	Column	Particle Size (μm)	Page No.
L7	Octyl silane chemically bonded to totally porous	Poroshell 120 EC-C8	2.7	822
	microsilica particles, 1.5 to 10 μm in diameter	ZORBAX Eclipse Plus C8	1.8, 3.5, 5	827
		ZORBAX Eclipse XDB-C8	1.8, 3.5, 5, 7	831
		ZORBAX SB-C8	1.8, 3.5, 5, 7	838
		ZORBAX Rx-C8	1.8, 3.5, 5, 7	854
		ZORBAX C8	5	870
		Pursuit XRs C8	3, 5, 10	856
		Pursuit C8	3, 5, 10	856
		Polaris C8-A	3, 5	865
		Polaris C8-Ether	3, 5	865
		Microsorb 100 C8	5	
L8	An essentially monomolecular layer of aminopropylsilane	ZORBAX NH2	5	873
	chemically bonded to totally porous silica gel support,	Polaris NH2	5	865
	10 μm in diameter	20RBAX NH2 5 873		
L9	10 µm irregular, totally porous silica gel having a chemically bonded, strongly acidic cation exchange coating	ZORBAX SCX	5 spherical	879
L10	Nitrile groups chemically bonded to porous silica	ZORBAX CN	5	873
	particles, 3 to 10 μm in diameter	ZORBAX SB-CN	3.5, 5	838
		ZORBAX Eclipse XDB-CN	3.5, 5	831
		Microsorb 100 Cyano	5	
L13	Trimethylsilane chemically bonded to porous silica particles, 3 to 10 µm in diameter	ZORBAX TMS	5	
L14	Silica gel 10 µm in diameter with a chemically	ZORBAX SAX	5	879
	bonded, strongly basic quaternary ammonium anion exchange coating	IonoSpher A		
L15	Hexyl silane chemically bonded to totally porous silica particles, 3 to 10 μm in diameter	MetaSil C6		
L16	Dimethyl silane chemically bonded to totally porous silica particles, 3 to 10 µm in diameter	N/A		
L17	Strong cation exchange resin consisting of sulfonated cross-linked styrene-divinylbenzene copolymer in the hydrogen form, 7 to 11 µm in diameter	Hi-Plex H	8	881
L18	Amino and cyano groups chemically bonded to porous silica particles, 5 to 10 µm in diameter	N/A		
L19	Strong cation exchange resin consisting of sulfonated	Hi-Plex Ca	8	881
	cross-linked styrene-divinylbenzene copolymer in the calcium form, 9 µm in diameter	Hi-Plex Ca (Duo)	8	881
L20	Dihydroxypropane groups chemically bonded to porous silica particles, 3 to 10 µm in diameter	LiChrospher Diol	5	

USP Method	USP Packing Materials	Column	Particle Size (μm)	Page No.
L21	A rigid, spherical styrene-divinylbenzene copolymer,	PLgel	3, 5, 10, 20	947
	5 to 10 μm in diameter	PLRP-S 100Å	3, 5, 8	1027
		PLRP-S 300Å	3, 5, 8	1027
		PLRP-S 1000Å	5, 8	1027
L22	A cation exchange resin made of porous polystyrene gel with sulfonic acid groups, about 10 μm in size	Hi-Plex H	8	881
L23	An ion exchange resin made of porous polymethacrylate or polyacrylate gel with quaternary ammonium groups, about 10 µm in size	N/A		
L24	A semi-rigid hydrophilic gel consisting of vinyl polymers with numerous hydroxyl groups on the matrix surface, 32 to 63 µm in diameter	N/A		
L25	Packing having the capacity to separate compounds with a MW range from 1,000 to 5,000 da (as determined by the polyethylene oxide), applied to neutral, ionic and cationic water-soluble polymers	PL aquagel-OH	5, 8	974
L26	Butyl silane chemically bonded to totally porous silica particles, 5 to 10 µm in diameter	MicroSorb C4	5	
L27	Porous silica particles, 30 to 50 µm in diameter	Bondesil Silica		204
L28	A multifunctional support, which consists of a high purity, 100Å, spherical silica substrate that has been bonded with anionic (amine) functionality in addition to conventional reversed-phase C8 functionality	N/A		
L29	Gamma alumina, reversed phase, low carbon percentage by weight, alumina-based polybutadiene spherical particles, 5 µm diameter with a pore diameter of 80Å	N/A		
L30	Ethyl silane chemically bonded to a totally porous silica particle, 3 to 10 µm in diameter	N/A		
L31	A strong anion-exchange resin-quaternary amine bonded on latex particles attached to a core of 8.5 µm macroporous particles having a pore size of 2000Å and consisting of ethylvinylbenzene cross-linked with 55% divinylbenzene	N/A		
L32	A chiral ligand-exchange packing L-proline copper complex covalently bonded to irregularly shaped silica particles, 5 to 10 μm in diameter	N/A		
L33	Packing having the capacity to separate proteins by	ZORBAX GF-250	4	1001
	molecular size over a range of 4,000 to 400,000 da. It is spherical, silica-based, and processed to provide	Bio SEC-3	3	997
	pH stability	Bio SEC-5	5	999

USP Method	USP Packing Materials	Column	Particle Size (μm)	Page No.
L34	Strong cation exchange resin consisting of sulfonated cross-linked styrene-divinylbenzene copolymer in the lead form, 9 µm in diameter	Hi-Plex Pb	8	881
L35	A zirconium-stabilized spherical silica packing	ZORBAX GF-250	4	1001
	with a hydrophilic (diol-type) molecular monolayer bonded phase	ZORBAX GF-450	6	1001
L36	L-Phenylgylcine-3,5-dinitrobenzoyl on 5 μm amino propyl silica	N/A		
L37	Polymethacrylate gel packing having the capacity to separate proteins by molecular size over a range of 2,000 to 4,000 da MW	N/A		
L38	Methacrylate-based size exclusion packing for water solubles	N/A		
L39	Hydrophilic polyhydroxymethacrylate gel of totally porous spherical resin	N/A		
L40	Cellulose tris-3,5-dimethylphenylcarbamate coated porous silica particles, 5 to 20 µm in diameter	N/A		
L41	Immobilized alpha-acid glyco-protein on spherical silica particles, 5 μm in diameter	N/A		
L42	Octylsilane and octadecylsilane groups chemically bonded to porous silica particles	N/A		
L43	Pentafluorophenyl groups chemically bonded to silica particles 5 to 10 μm in diameter	Pursuit PFP	3, 5	856
L44	A multifunctional support, which consists of a high purity, 60Å spherical silica substrate, that has been bonded with a cationic exchanger, sulfonic acid functionality in addition to a conventional reversed phase C8 functionality	N/A		
L45	Beta cyclodextrin bonded to porous silica particles, 5 to 10 µm in diameter	ChiraDex Chiral	5	915
L46	Polystyrene/divinylbenzene substrate agglomerated with quaternary amine functionalized latex beads, 10 µm in diameter	N/A		
L47	High capacity anion exchange microporous substrate, fully functionalized with a trimethyl-amine group, 8 µm in diameter	N/A		
L48	Sulfonated, cross-linked polystyrene with an outer layer of submicron, porous, anion-exchange microbeads, 15 µm in diameter	N/A		
L49	Amylose tris-3,5-dimethylphenyl-carabamate-coated, porous, spherical, silica particles, 5 to 10 µm in diameter	N/A		

USP Method	USP Packing Materials	Column	Particle Size (μm)	Page No.
L50	A strong cation exchange resin made of porous silica with sulfopropyl groups, 5 to 10 μm in diameter	ZORBAX 300SCX	5	879
L51	A reversed-phase packing made by coating a thin layer of polybutadiene on to spherical porous zirconia particles, 3 to 10 μm in diameter	N/A		
L52	Multifunction resin with reversed-phase retention and strong anion-exchange functionalities. The resin consists of ethylvinyl-benzene, 55% cross-linked with divinylbenzene copolymer, 3 to 15 µm in diameter, and a surface area of not less than 350m2/g, substrate is coated with quaternary ammonium functionalized latex particles consisting of styrene cross-linked with divinylbenzene.	N/A		
L53	An anion-exchange resin consisting of rigid, spherical styrene-divinylbenzene copolymer with trimethylammonium groups at a loading of about 2 meq per g, 3 to 29 µm in diameter	Bio SAX	3, 5, 10	1006
L54	Strong cation-exchange resin consisting of sulfonated cross-linked styrene-divinylbenzene copolymer in the sodium form, about 7 to 11 µm diameter	N/A		
L55	Weak cation-exchange resin consisting of ethylvinylbenzene, 55% cross-linked with divinylbenzene copolymer, 3 to 15 μm diameter. Substrate is surface grafted with carboxylic acid and/or phosphoric acid functionalized monomers. Capacity not less than 500 μeq/column	N/A		
L56	Propyl silane chemically bonded to totally porous silica particles, 3 to 10 μm in diameter	SB-C3	3, 5	838
L57	A chiral-recognition protein, ovomucoid, chemically bonded to silica particles, about 5 µm in diameter, with a pore size of 120 angstroms	Ultron ES-0VM	5	913
L58	Strong cation-exchange resin consisting of sulfonated	Hi-Plex Na	10	881
	cross-linked styrene-divinylbenzene copolymer in the sodium form, about 6 to 30 µm in diameter	Hi-Plex Na (Octo)	8	881
L59	Packing having the capacity to separate proteins by molecular weight over the range of 5 to 7000 kDa. It is spherical (5-10 µm), silica-based, and processed to provide hydrophilic characteristics and pH stability	N/A		
L60	Spherical, porous silica gel, 10 µm or less in diameter,	Bonus-RP	1.8, 3.5, 5	846
	the surface of which has been covalently modified with alkyl amide groups and endcapped	Polaris Amide-C18	3, 5	865

■ CARTRIDGE COLUMN SYSTEMS

Cartri	dge Selection Guide		
con*	Type of Cartridge	Features	Benefits
\$	Agilent HPLC Cartridge	Can reverse collets in the end fitting to add guard cartridges	Inexpensive Extends column lifetime Permits rapid column changes Can use 2, 3, 4 and 4.6 mm cartridges
		Cartridges have a unique filter and sieve at each end	Helps prevent blockage
600	ZORBAX Guard Cartridge: Standalone system	High efficiency, standalone, low dead volume cartridge	Seals up to 400 bar
	•	Polymeric cartridge designed for leak-tight seals against metal surfaces	No gaskets required More solvent-resistant than PEEK
		Reusable fittings	Adapt for connections to 1/16 in. LC fittings
RIP	ZORBAX Rapid Resolution and Rapid Resolution HT Cartridge Columns: 3.5 µm and 1.8 µm packings, standalone system	For high throughput LC/MS, LC/MS/MS and combinatorial separations	
		Packed with Eclipse XDB for pH use from 2-9	For all analyte types
		Packed with StableBond for low pH use	Low bleed
		Sold individually or as three-packs	
P	ZORBAX Semi-Preparative Guard HPLC Hardware Kit: Standalone system	Easy, low-dead-volume assembly	Seals up to 2000 psi (135 bar, 13.5 MPa)
		Tubing (polyphenylene sulfone) designed for leak-tight seals against metal surfaces	No gaskets required
		Reusable fittings	Adapt for connections to 1/16 in. LC fittings
<u>a</u>	ZORBAX and Agilent Prep	Easy, low-dead-volume assembly	Extends column lifetime
	Preparative Cartridge Column	Reusable fittings	Permits rapid column changes
	and Guard HPLC System: Standalone and integral hardware options	Hardware options for integral and external guards	Can use with 21.2 and 30 mm ID columns
CS	ChromSep Column Hardware:	Easy, no-dead-volume assembly	Economical format
	Complete systems		No tools required
	and replacement cartridges		Modular flexibility

^{*}Look for these icons on subsequent pages to help you select the proper guard cartridges and columns.

on	Column Type	Guard Cartridge Holder	ID (mm)	Phases
A.C	Cartridge column cartridge holder	Guard cartridge (internal system) cartridge holder	2.0	Asahipak
•	5021-1845	5021-1845	3.0	LiChrosphe
			4.0	Nucleosil
	110	100	4.6	Purospher
	· col	. 46		Superspher
				ZORBAX
œ	Standard fitting	Column guard cartridge (standalone)	2.1	ZORBAX
		cartridge holder	3.0	
		820999-901	4.6	
RR	Rapid Resolution cartridge holder 820555-901	No guard cartridge holder	4.6	ZORBAX
P	Semi-preparative column	Semi-prep guard cartridge (standalone) cartridge holder	9.4	ZORBAX
		840140-901		
<u>P</u> L	PrepHT	Guard cartridge 820444-901	21.2	ZORBAX Agilent Pre
		020777-001		Ayllellelle

^{*}Standalone guard cartridges fit all cartridge and standard fitting columns available from Agilent. All columns without icons are standard fitting columns.



Look for this icon identifying Agilent cartridge columns in column ordering tables



Guard cartridge installed



No guard cartridge installed

Cartridge Column Systems

Agilent offers a variety of popular HPLC packing materials in economical, easy-to-use cartridge configurations.

Agilent Cartridge System

Agilent's flexible cartridge system has been thoroughly tested to ensure that the design and hardware meet Agilent's quality standards. Finger-tight connections allow rapid column changes without removing capillaries from end fittings. The same convenient, easy-to-use cartridge holder accommodates 2, 3, 4 and 4.6 mm diameter cartridges of varying lengths. The cartridge columns have a unique filter and sieve at each end that help prevent blockage.

By reversing the collets in the end fitting, an inexpensive guard cartridge can be added to further extend column lifetime.

Hardware

Description	Unit	Part No.
Cartridge holder for 2, 3, 4 and 4.6 mm ID cartridges	2/pk	5021-1845
Replacement filters for 4 and 4.6 mm ID cartridges	10/pk	5063-6574
Replacement filters for 2 and 3 mm ID cartridges	10/pk	5063-6519
Mounting tool for replacement filters		5021-1846
Replacement collets	2/pk	5021-1849

Tips & Tools

More information is a click away. We have a variety of educational primers, application notes, maintenance guides, and literature available from Agilent for free.

To learn more, visit www.agilent.com/chem/OnlineLibrary



This icon identifies standalone guard cartridges for ZORBAX analytical columns



ZORBAX High Performance Guard Cartridge

The ZORBAX High Performance Guard Cartridge series has been developed to provide convenient, cost-effective protection for high performance analytical columns. The cartridge components assemble quickly and easily to provide a high efficiency, low dead volume column that seals, with hand tightening, up to 5000 psi (340 bar) or 3000 psi with a PEEK fitting.

The reusable guard column end fitting with integrated 1/16 in. OD tubing adapts the cartridge guard column for direct connection to standard 1/16 in. LC fittings and provides a standalone guard column system for 2.1 to 4.6 mm ID columns. There are two different end fitting options to allow the use of other connecting tubing.

The polymeric guard cartridges used in this holder are specifically designed to make leak-tight seals against metal surfaces without requiring gaskets. This polymeric material (polyphenylenesulfone) is also more solvent resistant than PEEK.

Guard cartridges are available for almost every ZORBAX bonded phase and can be found in the ordering information for each type of column.

Hardware

Description	Part No.
Guard fittings kit	820999-901
Includes low-volume guard holder, inlet end fitting (2), outlet end fitting with integrated column connector, and PEEK fingertight fitting	
Inlet end fitting, also used as alternate outlet end fitting	820340-001
Exit end fitting with integrated column connector	820345-001
1/16 in. finger-tight PEEK fitting, 2/pk	0100-1516
Perfluoro-Elastomer Seals, 2/pk	820370-901



Rapid Resolution and Rapid Resolution HT Cartridge Columns are marked with this icon



Rapid Resolution and Rapid Resolution HT Cartridge Column System (400 bar)

For fast, clean high throughput LC/MS, LC/MS/MS and combinatorial separations, we recommend ZORBAX Rapid Resolution (3.5 μm) and Rapid Resolution HT (1.8 μm) Cartridge Columns. These cartridges are packed with ZORBAX Eclipse and StableBond bonded phases that provide excellent separations.

Cartridge dimensions are 4.6 x 15 mm, 4.6 x 30 mm or 4.6 x 50 mm and 2.1 x 15 mm, 2.1 x 30 mm or 2.1 x 50 mm. All 15 and 30 mm cartridges are available in both Eclipse and StableBond phases in both the 3.5 μm and the very high efficiency 1.8 μm particles. The 1.8 µm particles are available as 50 mm cartridges and as 50 mm columns with fixed endfittings. Choose the Eclipse XDB bonded phases for most methods and when using LC/MS mobile phase additives such as formic acid or acetic acid. The StableBond phases are ideal for different selectivity and for long lifetime with TFA-containing mobile phases. Additional bonded phases can be packed upon request.

These economical and easy-to-use cartridge columns are offered individually and in convenient three-packs.

One cartridge holder kit includes all components for use with Rapid Resolution or Rapid Resolution HT columns.

Hardware

Description	Part No.
Hardware Kit for RR and RRHT Cartridges	820555-901
Includes cartridge holder 15 mm, cartridge holder 30 mm, cartridge holder 50 mm (1 ea), and end fitting assemblies (2)	
Cartridge holder, 15 mm	820315-015
Cartridge holder, 30 mm	820330-030
Cartridge holder, 50 mm	820320-050
Perfluoro-Elastomer Seals, 2/pk	820370-901
End fitting assembly, two required for one system	820311-001



This icon identifies preparative guard columns



Preparative guard system

ZORBAX Semi-Preparative Guard Column Hardware Kit

The ZORBAX Semi-Preparative Guard Column has been developed to provide convenient, cost-effective protection for high-performance lab-scale semi-preparative columns. The cartridge components assemble quickly and easily to provide a high-efficiency, low-dead-volume column that seals at pressures up to 2000 psi (135 bar, 13.5 MPa).

The guard column housing made from polyphenylene sulfone is specifically engineered to make leak-tight seals against metal surfaces, without requiring gaskets. The reusable guard-column end fittings adapt the cartridge guard column for connection to standard 1/16 in. LC fittings and provide a standalone guard column system. The ZORBAX materials used in preparative cartridges are matched with chemistry chosen for compatibility with a wide range of applications.

Hardware

Description	Part No.
Preparative guard column hardware kit*	840140-901
Includes inlet fitting, outlet end fitting, column connector	

^{*}The semi-preparative guard column hardware is available only as a kit.



This icon identifies prep preparative cartridge and guard columns



Guard Cartridge, 820444-901




Prep external guard hardware kit, assembled, 420420-901

ZORBAX PrepHT and Agilent Prep Preparative Cartridge and Guard Column Hardware

The ZORBAX PrepHT and Agilent Prep Preparative Cartridge and Guard Column hardware kits have been developed to provide a convenient preparative 21.2 mm ID cartridge design. The 21.2 mm ID preparative cartridge columns (actual ID 17 mm to fit into holder) are reusable and allow rapid change of column lengths from 50 to 250 mm for optimizing sample loadability. This easy-to-use cartridge hardware design is used for both ZORBAX PrepHT and Agilent Prep materials and can be finger-tightened up to 5000 psi (350 bar).

The cartridge hardware can be used standalone or with an integral guard column. The integral guard column holder is a stainless steel body and is used with a PTFE sealing gasket to ensure a tight, leak-free and extremely low-dead-volume seal against the 21.2 mm ID cartridge body. The external guard system seals finger-tight up to 2000 psi (135 bar). The reusable guard holder is ready-to-use with standard 1/16 in. LC fittings. Both ZORBAX and Agilent Prep guard cartridges are available to use with this holder and are selected to match the preparative column used in the application.

The 21.2 mm ID guard columns can be used with 30 mm ID Agilent Prep columns. For this application, select the external preparative guard column hardware kit.



PrepHT cartridge columns have a unique design that makes them easy to install and seal finger-tight up to 5000 psi. The cartridge design allows for an integral guard column to be used, which prolongs the life of the purification column. This cartridge configuration is economical to use since the column cartridge and/or the guard cartridges are replaced independently. The end fittings are used many times.

Hardware

Description	Part No.
PrepHT cartridge column hardware	820400-901
Includes cartridge column end fittings (2), polymeric seals (2)	
PrepHT guard column hardware kit	820444-901
Includes guard column end fitting, polymeric seal, and seal insertion tool (seal holder and seal pusher)	
Agilent Prep external guard hardware kit, Includes guard holder, guard column end fitting, polymeric seal (2), seal insertion tool, and connector tubing	420420-901
Replacement polymeric seals, 2/pk	820385-901



This icon identifies ChromSep column hardware

ChromSep HPLC Column Hardware

The ChromSep system combines simplicity with extraordinary flexibility and considerable savings on column and operating costs. The ChromSep 316 stainless steel column-housing hardware is a durable one-time investment. Once you have purchased the complete basic system of a holder, analytical cartridge and guard column, you will only need to replace the cartridges or replacement guard columns, both of which are available in economical packages: 3-pack analytical column replacements and 5-pack guard column replacements for added value.

Unlike other modular column systems, ChromSep is extremely flexible. Column housings are available in lengths of 10, 30, 50, 100, 150 and 250 mm, and cartridges are available in various IDs ranging from 2 to 4.6 mm. You can use any combination of cartridge columns to match the column length with the separation you need and minimize your analysis time.

Tips & Tools

Guard columns and filters help protect your column and instrument from particulates that can cause blockages, which increase system pressure and negatively impact performance. Learn more about this common problem at

www.agilent.com/chem/lctroubleshooting

HPLC Column Protection

Column Protection

Guard columns and in-line filters are inexpensive and easy-to-use tools for column protection. They can improve the accuracy of your results and improve analytical column lifetime while enhancing reliability. Column protection is available for all sizes of columns with any particle size packed into the column.

Guard Columns

Guard columns provide protection against contamination with minimal impact on column efficiency. Prepacked ZORBAX cartridge columns are available for most types of ZORBAX material. Guard cartridges are available in different internal diameters to provide high efficiency protection to all types of columns. Guard columns are also available for many non-Zorbax columns. See the respective column listings for available guard columns.

Low Volume In-line Filters

Low volume in-line filters are recommended for every column and provide column protection from particulate materials. An in-line filter will increase analytical column lifetime by preventing particulates (from unfiltered samples and/or eluents) from plugging the analytical column frit. Using guard columns can compromise the efficiency of very low volume columns and/or columns with very small particle sizes. For these columns, low volume in-line filters are strongly recommended. A small, 0.5 µm frit should be used to maximize column efficiency.

Replacement Column Inlet Frits

If HPLC columns are used without a guard column on in-line precolumn filters, the analytical column may become plugged. Due to the high efficiency packing processes used today, replacing the column inlet frit is discouraged. Column efficiency may be compromised if the frit is replaced. PEEK-encapsulated replacement frits are available for ZORBAX columns packing in 2.1, 3.0, 4.6, and 9.4 mm standard column hardware.

Replacement Inlet Frits (PEEK Encapsulated) for Standard Hardware Columns

Description	Diameter (mm)	Unit	Part No.
Narrow Bore	2.1	10/pk	280959-904
Solvent Saver	3.0	1/ea	280959-006
Analytical	4.6	10/pk	280959-905
Semi-Preparative	9.4	1/ea	280959-001

Agilent ZORBAX Silica

ZORBAX Silica Manufacturing Process – the Making of a Rugged, High-Purity Silica

All Agilent ZORBAX columns are built from porous silica microspheres (PSM) based on silica sols. The silica particle is made of tiny, solid sol microparticles agglutinated in a patented polymerization process, then fused together at very high temperatures to form the final particle (Figure 1). These strong, durable silica particles are called ZORBAX Rx-SIL or ZORBAX SIL and are the base silicas for ZORBAX columns.

The ZORBAX Rx-SIL process produces ultra-pure (99.995%) particles, with very low metal content. The final silica particle is fully hydroxylated and of low acidity. The Rx-SIL process also allows careful and reproducible control of pore size and particle size. These key features — purity (low acidity), strength, and careful control of pore and particle size — are critical to excellent chromatographic results and are the building blocks of superior ZORBAX bonded phases.

The table compares the processes used to make the ZORBAX Rx-SIL particles to a second process — the Xerogel process — commonly used to make silica particles for HPLC columns. To produce silica with the key features that maximizes chromatographic performance — purity, strength, controlled pore and particle size, plus higher pH resistance — the Agilent ZORBAX process is an excellent choice.

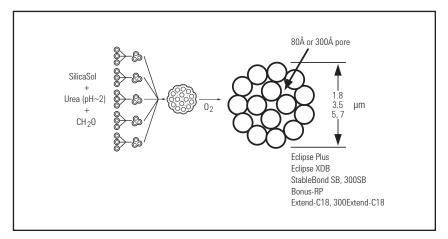
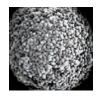


Figure 1. Formation of ZORBAX porous silica particles



ZORBAX Rx-SIL uniform sub particles



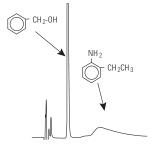
Xerogel "sponge-like" polymeric network

Characteristics of ZORBAX Rx-SIL and a Contrasting Type of Silica Structure **ZORBAX Rx-SIL (Sol-type)** Xerogel (SIL-type) Purity High (99.995%) Low to High High Moderate Strength Pore Size, Particle Size Distribution Broad Narrow $80\text{Å}/180 \text{ m}^2/\text{g}$ $100\text{Å}/300 \text{ m}^2/\text{a}$ Pore Size/Surface Area Porosity (%) 70 Poor High pH Resistance Good

The Benefit of Silica Purity – Reduced Peak Tailing

Peak tailing of basic compounds can be a major chromatographic problem. Peak tailing reduces chromatographic efficiency and the accuracy and precision of results. The major cause of peak tailing is interactions between analytes and the silica surface (Figure 2). Typically the presence of acidic silanol sites on the silica surface cause this type of peak tailing. Trace metals in silica increase silanol acidity and peak asymmetry. These silanol interactions are reduced or eliminated by choosing a less acidic, ultra pure (99.995%) silica, such as ZORBAX Rx-SIL. The improvement in chromatography is dramatic. Figure 3 shows the reduction in peak tailing for a basic analyte using ZORBAX Rx-SIL versus a more acidic silica.





Highly Purified ZORBAX Rx-SIL

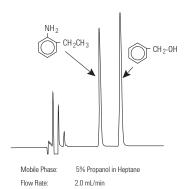


Figure 3. Chromatographic improvement using highly purified ZORBAX Rx-SIL

Figure 2. Potential secondary interactions with silica silanols and ionizable compounds

The Benefits of Strong Particles – Greater Efficiency and Durability

During the silica manufacturing process, the agglutinated sol particles are sintered for increased strength. This improved mechanical stability allows ZORBAX columns to be packed at high pressures when needed — up to 14,000-15,000 psi. This results in a packed column with an exceptionally stable column bed that will not compress under normal or even high operating pressures — up to 18,000 psi (1200 bar). This packed bed stability increases column lifetime using ZORBAX 1.8, 3.5, 5 or 7 um particles. When ZORBAX Rapid Resolution HD or HT 1.8 μ m and Rapid Resolution 3.5 μ m silica particles are used as the underlying support, high speed, high efficiency chromatography is possible without compromising column lifetime.

The Benefits of Careful Pore Size and Particle Size Control — High Efficiency and Better Reproducibility with More Column Choices

Accurate and closely monitored particle and pore size control for ZORBAX Rx-SIL produces reproducible retention behavior from column-to-column and lot-to-lot. The narrow, consistent particle size distribution of ZORBAX Rx-SIL particles maximizes efficiency and column bed stability. Column pressure is never unusually high due to "fines" — smaller particles at the low end of the particle size distribution. Accurate and precise control of particle size allows specific 1.8, 3.5, 5 and 7 μ m particles to be produced. The small 3.5 μ m and 1.8 μ m particle sizes are the basis for the Rapid Resolution and Rapid Resolution HD and HT, high-speed analysis columns designed to maximize resolution in shorter column lengths — ideal for LC/MS or any application demanding shorter analysis times. The 5 μ m particles are an industry standard and provide high resolution in a wide variety of column dimensions. This particle size also provides high efficiency in a short preparative configuration — the PrepHT column — because careful particle size control means consistent pressure expectations within normal operating limits. The 7 μ m particle size provides the ideal balance between efficiency and operating pressure for longer preparative columns.

ZORBAX Rx-SIL – The Foundation for Many Bonded Phases

With such strong performance characteristics, ZORBAX Rx-SIL particles have been developed into many effective bonded phases for solving key analytical problems. These include columns that can be used at extremes of pH, unmatched by any other silica-based columns. Because silica-based columns have different limitations at low and high pH, specific bonded-phase chemistries are required to provide longer column life over different pH ranges. As a result, Agilent ZORBAX RP-HPLC bonded phases are designed to give extended column lifetime and reproducibility in the pH ranges that provide optimum and long-lasting resolution, all starting with high performance ZORBAX Rx-SIL.

AGILENT COLUMNS FOR ANALYTICAL HPLC

Achieve excellent peak shape and resolution — and eliminate "false starts"

Good news for analysts who do not have time to "make columns work" for a particular application: Agilent columns let you choose the right column based on your sample and mobile phase — eliminating any guesswork.

Additionally, Agilent's ZORBAX silica is manufactured by Agilent — not purchased from outside suppliers. And that means we control every step of the manufacturing process, ensuring lot-to-lot consistency, superior performance, and long-term, reliable results.

In this section, you will find a diverse range of columns designed for optimum resolution over a wide pH range, including:

- Poroshell 120 HPLC Columns
- ZORBAX Reversed-Phase HPLC Columns
- Pursuit HPLC Columns
- Polaris HPLC Columns
- ZORBAX Normal-Phase HPLC Columns
- ZORBAX and Hi-Plex Ion Exchange HPLC Columns
- ZORBAX Method Development and Validation Kits



Tips & Tools

All ZORBAX and Poroshell conventional columns (non-cartridge) come with a QC chromatogram. Run a standard sample of QC components or key analytes from your lab on each new column before use, and keep this chromatogram in your log book. Periodically re-run this test to see how your column has aged. Learn how this can help with troubleshooting issues by watching the videos at www.agilent.com/chem/lctroubleshooting

Agilent Reversed-Phase Columns

The following table summarizes the unique bonding chemistry of ZORBAX RP-HPLC columns. Each is designed for long column lifetime and resolution that lasts.

Agilent RP-HPLC Column Chemistry Side Group Structure Modern Columns* Silica Type **Particle Type Endcapping** on Silane **Polar Group** Page No. Poroshell 120 EC В 822 Superficially porous Double Dimethyl None Poroshell 120 SB В Superficially porous None Diisobutyl 822 None Eclipse Plus В Totally porous Double Dimethyl None 827 Eclipse XDB В Double Dimethyl 831 Totally porous None StableBond В Totally porous None Diisopropyl (C8, C3, CN, None 838 phenyl), diisobutyl (C18) Bonus-RP В 846 Totally porous **Triple** Diisopropyl Amide Extend-C18 В Unique bidentate 850 Totally porous Double None structure Rx-C18 В Totally porous None Dimethyl None 854 Pursuit В Totally porous Single Dimethyl None 856 Pursuit XRs В Totally porous Single Dimethyl None 862 Polaris A В Totally porous Single Dimethyl Yes 865 В 865 Polaris Ether Totally porous Dimethyl Single Ether Polaris Amide В Totally porous Single Dimethyl Amide 925 Original ZORBAX Columns** **ZORBAX** Totally porous Single Dimethyl 870 Α None ZORBAX ODS Classic 870 Α None Dimethyl Totally porous None

^{*}Type B silica: low acidity, low metal content; these bonded phases use ZORBAX Rx-SIL

^{**}Type A silica: more acidic, higher metal content

Modern RP-HPLC Columns	Recommended Uses and Applications	Page No.
Poroshell 120	 Superficially porous particles for high efficiency at low pressure Sub-2 µm efficiency with a 2.7 µm particle Endcapped and non-endcapped C18 and C8 phases for selectivity optimization Compatible with 400 bar and 600 bar LC's 	822
Eclipse Plus	 Excellent first choice for method development Long life from pH 2-9 for reliable separations of basic, acidic and neutral compounds Superior peak shape with basic compounds High resolution and efficiency with 1.8, 3.5 and 5 μm columns Rigorous QA/QC testing for greater long-term reproducibility 	827
Eclipse XDB	 Four selectivity choices for flexible method development High performance over a wide pH range (2-9) Good peak shape for acids, bases and neutrals Long lifetime with extra dense bonding and double endcapping Fast, ultra-fast, and high resolution separations using 1.8 and 3.5 µm columns Choices from capillary to prep 	831
StableBond (SB)	 Basic, acidic, neutral compounds Exceptional stability at low pH (1-2) Use of high temperature (up to 90°C for C18, 80°C for C8, C3, Phenyl, CN, and Aq) and low pH as an added selectivity tool Widest selection of bonded phases for different selectivity (C18, C8, C3, CN, Phenyl, Aq) Uses mobile phases for LC/MS with formic acid, acetic acid, or TFA Uses mobile phases with TFA for peptide and protein separation Rapid separations using 1.8 and 3.5 µm columns 	838
Bonus-RP	 Separating basic compounds in higher aqueous mobile phases General separation of basic, neutral, acidic compounds at mid-range pH or low pH; especially stable at low pH Separating peptides for different selectivity Rapid separations using 3.5 µm columns 	846

Quick Guide to A	gilent Reversed-Phase Bonded Phases	
Modern RP-HPLC Columns	Recommended Uses and Applications	Page No.
Extend-C18	 Separating basic compounds above their pKa in free base form; separation of basic, acidic, neutral compounds at high pH; up to pH 11.5 Uses ammonium hydroxide as mobile phase additive with LC/MS with small molecules or peptides Separating at high, mid-range and low pH for selectivity changes Rapid separations using 3.5 µm columns 	850
ZORBAX Rx	 General separation of basic, acidic and neutral compounds at low pH with different selectivity than SB columns Rx-C8 is the same as SB-C8 	854
Pursuit	 Good separations of a wide range of analytes Diphenyl and Pentafluorophenyl bonded phases for unique selectivity 200Å pore size for separations of larger molecules 	856
Pursuit XRs	 High carbon load for excellent retention and resolution Basic, acidic, and neutral compounds Unique diphenyl bonded phase for separations based on pi-pi selectivity 	862
Polaris A	Good for polar acids, polar bases and non-polar compounds High aqueous compatibility	865
Polaris Ether	Additional selectivity for H-bond donors High aqueous compatibility No "phase collapse"	865
Original ZORBAX Columns	Recommended Uses and Applications	Page No.
ZORBAX	 General separation of basic, acidic, neutral compounds at low pH with different selectivity than SB columns; higher number of active silanols than SB "Mixed mode" separation at more neutral pH values 	870
ZORBAX ODS Classic (non-endcapped)	General separation of basic, acidic, neutral compounds at mid-range to low pH with different selectivity than SB or XDB columns	870



Poroshell 120

- Up to 90% of the efficiency of sub-2 μm
- 2X the efficiency of 3.5 μm
- Up to 50% less pressure than sub-2 µm columns
- Ideal for use up to 600 bar for HPLC and UHPLC
- Three bonded phases with excellent selectivity and peak shape

Agilent Poroshell 120 columns are a 2.7 µm particle with a 1.7 µm solid core and 0.5 µm porous outer layer. This small particle size provides high efficiency, similar to sub-2 µm columns, but with 40-50% less pressure. These high efficiency, high resolution columns can be used on any type of LC. The porous outer layer and solid core limit diffusion distance and improve separation speed while the narrow particle size distribution improves efficiency and resolution. The solid core limits diffusion distance and improves separation speed. The columns can support high pressure and multiple columns can be used for the highest resolution and efficiency possible. The same principles are used in Poroshell 300 columns, ideal for fast, high resolution separations of biomolecules.

Column Specifications								
Bonded Phase	Pore Size	Temp. Limits	pH Range	Endcapped	Carbon Load			
SB-C18	120Å	90°C	1.0-8.0	No	8%			
EC-C18	120Å	60°C	2.0-8.0	Double	10%			
EC-C8	120Å	60°C	2.0-8.0	Double	5%			

Specifications represent typical values only.



Tips & Tools

Method transfer from a conventional 3.5 or 5 μm column is easy, and often requires only minor adjustments to your method and no revalidation. Learn more at

www.agilent.com/chem/poroshell120video



Poroshell 120

		Particle			
Description	Size (mm)	Size (µm)	SB-C18 USP L1	EC-C18 USP L1	EC-C8 USP L7
Analytical	4.6 x 150	2.7	683975-902	693975-902	693975-906
Analytical	4.6 x 100	2.7	685975-902	695975-902	695975-906
Analytical	4.6 x 75	2.7	687975-902	697975-902	697975-906
Analytical	4.6 x 50	2.7	689975-902	699975-902	699975-906
Analytical	4.6 x 30	2.7	681975-902	691975-902	691975-906
Solvent Saver	3.0 x 150	2.7	683975-302	693975-302	693975-306
Solvent Saver	3.0 x 100	2.7	685975-302	695975-302	695975-306
Solvent Saver	3.0 x 75	2.7	687975-302	697975-302	697975-306
Solvent Saver	3.0 x 50	2.7	689975-302	699975-302	699975-306
Solvent Saver	3.0 x 30	2.7	681975-302	691975-302	691975-306
Narrow Bore	2.1 x 150	2.7	683775-902	693775-902	693775-906
Narrow Bore	2.1 x 100	2.7	685775-902	695775-902	695775-906
Narrow Bore	2.1 x 75	2.7	687775-902	697775-902	697775-906
Narrow Bore	2.1 x 50	2.7	689775-902	699775-902	699775-906
Narrow Bore	2.1 x 30	2.7	681775-902	691775-902	691775-906

Tips & Tools

Agilent offers a variety of e-Seminars and on-site training to help you learn how to be a more effective chromatographer.

For more information, visit www.agilent.com/chem/education

Superficially porous particles provide similar performance to sub-2 µm particles

This Van Deemter curve shows that Poroshell 120a superficially porous, 2.7 µm particle column - can deliver reduced plate heights similar to a 1.8 μm column for similar efficiency.

× Agilent Poroshell 120 EC-C18

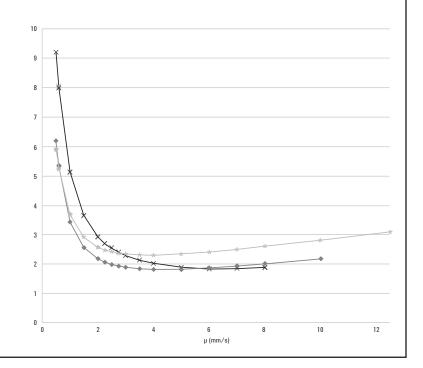
3.0 x 100 mm, 2.7 μm (USCFX01009) P/N 695975-302

Agilent ZORBAX Eclipse Plus C18

3.0 x 100 mm, 1.8 µm (USUYB01455) P/N 959964-302

Agilent ZORBAX Eclipse Plus C18

3.0 x 100 mm, 3.5 μm (USUXV01435) P/N 959961-302



UHPLC efficiency at HPLC pressures

Column A: Poroshell 120 EC-C18

695975-302

3 x 100 mm, 2.7 µm

Column B: **Eclipse Plus C18**

959964-302

3.0 x 100 mm, 1.8 µm

Mobile Phase: 60% Acetonitrile:40% Water

Flow Rate: 0.58 mL/min Temperature: 60°C Injection Volume: $4 \, \mu L$

DAD Sig = 254,4 nm Detector:

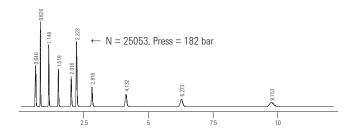
Ref = 360,100 nm

(PN 5188-6529) spiked w/50 μ L Sample:

> 2 mg/mL Thiourea in water/acetonitrile (65:35)

For this sample of neutral alkylphenones, the Poroshell 120 column delivered >90% of the efficiency attained by the 1.8 μm column. Also note that the pressure on the Poroshell 120 column is about 50% of the pressure on the 1.8 µm column.

A Agilent Poroshell 120 EC-C18, 3.0 x 100 mm, 2.7 μm PN 695975-302



B Agilent Eclipse Plus C18, 3.0 x 100 mm, 1.8 μm PN 959964-302



The simpler the manufacturing process, the more consistent the column

A single-step shell process creates a highly reproducible column, as you can see in this lot-to-lot comparison.

Agilent Poroshell 120 EC-C18 4.6 x 100 mm, 2.7 μm P/N 695975-902 - from 4 Different Lots



Poroshell 120 EC-C8 is less retentive for faster analysis of non-polar compounds

Column A: Poroshell 120 EC-C18

699975-302

3 x 50 mm, 2.7 µm

Column B: Poroshell 120 EC-C8

699975-306

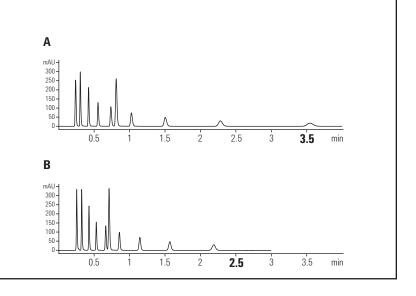
3.0 x 50 mm, 2.7 μm

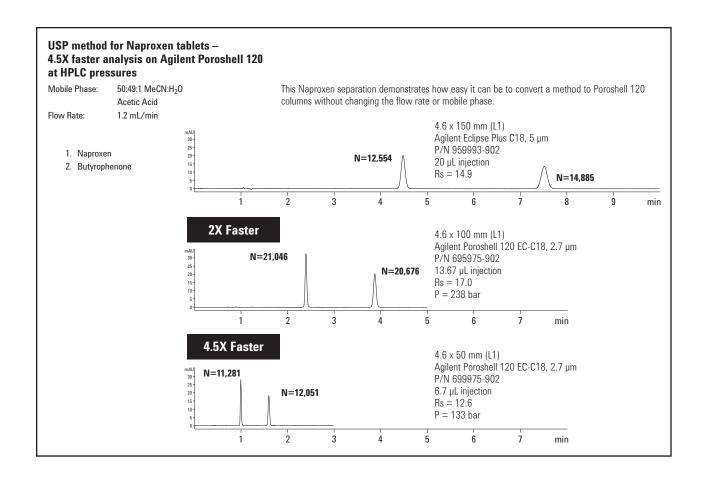
Mobile Phase: 60% CH₃CN:40% H₂O

Flow Rate: 0.85 mL/min
Temperature: 26°C
Detector: 254 nm

Sample: 2 µL of RRLC Checkout Sample

(PN 5188-6529), alkylphenones

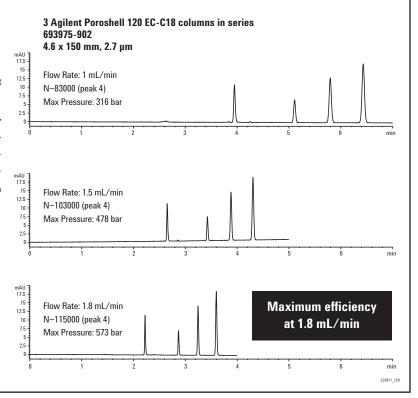




Agilent Poroshell 120 columns in series deliver the highest efficiency at HPLC and UHPLC pressures

Because low backpressure is one of the advantages of Poroshell 120 columns, you can couple several columns in series to achieve the highest separation power per unit time. This enables better separation of complex samples.

Peak #	Compound	Plates	k′
2	Acetophenone	114120	0.29
3	Benzene	109931	0.46
4	Touene	114800	0.65





ZORBAX Eclipse Plus

- Excellent peak shape for basic compounds
- High level of performance peak shape, efficiency, resolution, and lifetime with all sample types: acids, bases and neutrals
- Superior reproducibility with more rigorous QA/QC testing
- Improved, patented silica manufacturing with start-to-finish product control
- \bullet Available in 1.8, 3.5 and 5 μm particle sizes for all analytical, high resolution, and fast LC analyses

Agilent ZORBAX Eclipse Plus columns provide the ultimate in performance for silica-based columns. Peak shape is excellent for the most challenging basic compounds, improving efficiency and resolution with these sample types. These results are achieved by improvements in the silica manufacturing and bonding technology, which is completely controlled by Agilent.

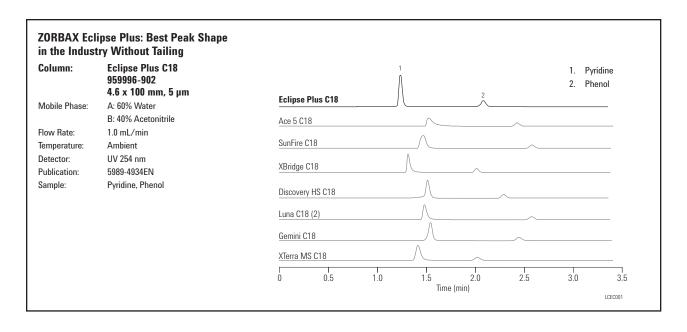
Because of their high level of performance, Eclipse Plus columns are the ideal first choice for method development of all samples. If you need to achieve fast method development and superior productivity, then choose a column with high-resolution 1.8 μ m particles. For standard methods, conventional 5 μ m and Rapid Resolution 3.5 μ m columns are your best choice. With all particle sizes, easy method transfer is possible.

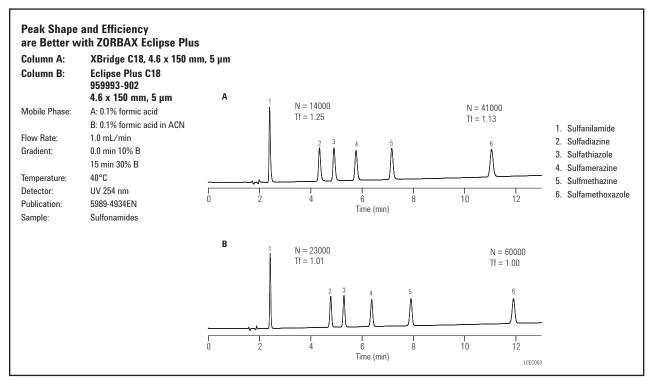
With more rigorous QA and QC testing, column lot-to-lot reproducibility is also improved, resulting in long-term reliable results for all analyses.

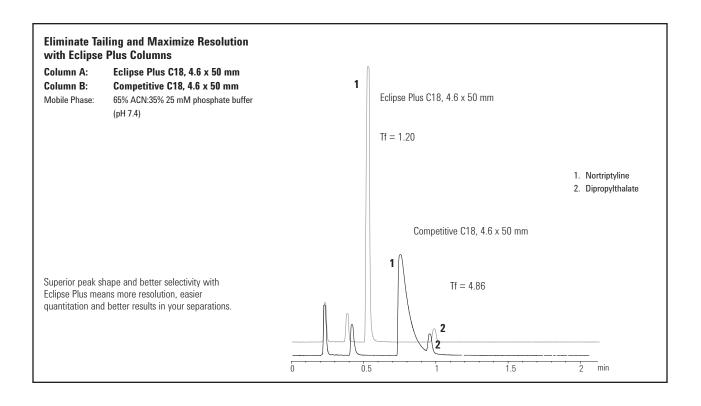
Column Specifications										
Bonded Phase	Pore Size	Surface Area	Temp. Limits	pH Range*	Endcapped	Carbon Load				
ZORBAX Eclipse Plus C18	95Å	160 m ² /g	60°C	2.0-9.0	Double	9%				
ZORBAX Eclipse Plus C8	95Å	160 m ² /g	60°C	2.0-9.0	Double	7%				
ZORBAX Eclipse PAH	95Å	160 m ² /g	60°C	2.0-8.0	No	14%				
ZORBAX Eclipse Plus Phenyl-Hexyl	95Å	160 m ² /g	60°C	2.0-8.0	Double	9%				

Specifications represent typical values only.

^{*}Column lifetime will be reduced significantly at pH >7 and temperature >40°C. At pH 6-9, highest column stability for all silica based columns is obtained by operating at temperatures <40°C and using lower buffer concentrations in range of 0.01-0.02 M, especially with phosphate and carbonate buffers.









ZORBAX Eclipse Plus

Hardware	Description	Size (mm)	Particle Size (µm)	Eclipse Plus C18 USP L1	Eclipse Plus C8 USP L7	Eclipse Plus Phenyl-Hexyl USP L11	Eclipse PAH USP L1
	Analytical	4.6 x 250	5	959990-902	959990-906	959990-912	959990-918
	Analytical	4.6 x 150	5	959993-902	959993-906	959993-912	959993-918
	Analytical	4.6 x 100	5	959996-902	959996-906	959996-912	959996-918
	Analytical	4.6 x 50	5	959946-902	959946-906		
	Rapid Resolution	4.6 x 150	3.5	959963-902	959963-906	959963-912	959963-918
	Rapid Resolution	4.6 x 100	3.5	959961-902	959961-906	959961-912	959961-918
	Rapid Resolution	4.6 x 75	3.5	959933-902	959933-906	959933-912	
	Rapid Resolution	4.6 x 50	3.5	959943-902	959943-906	959943-912	959943-918
	Rapid Resolution	4.6 x 30	3.5	959936-902	959936-906	959936-912	
	Rapid Resolution HT, 600 bar	4.6 x 100	1.8	959964-902	959964-906	959964-912	959964-918
	Rapid Resolution HT, 600 bar	4.6 x 75	1.8	959951-902			
	Rapid Resolution HT, 600 bar	4.6 x 50	1.8	959941-902	959941-906	959941-912	959941-918
	Rapid Resolution HT, 600 bar	4.6 x 30	1.8	959931-902	959931-906	959931-912	959931-918
	Solvent Saver	3.0 x 250	5				959990-318
	Solvent Saver	3.0 x 150	5	959993-302	959993-306		
	Solvent Saver Plus	3.0 x 150	3.5	959963-302	959963-306	959963-312	
	Solvent Saver Plus	3.0 x 100	3.5	959961-302	959961-306	959961-312	
	Solvent Saver RRHD, 1200 bar	3.0 x 150	1.8	959759-302	959759-306		
	Solvent Saver RRHD, 1200 bar	3.0 x 100	1.8	959758-302	959758-306		
	Solvent Saver RRHD, 1200 bar	3.0 x 50	1.8	959757-302	959757-306		
	Solvent Saver HT, 600 bar	3.0 x 100	1.8	959964-302	959964-306	959964-312	
	Solvent Saver HT, 600 bar	3.0 x 50	1.8	959941-302	959941-306	959941-312	
	Narrow Bore	2.1 x 250	5				959790-918
	Narrow Bore	2.1 x 150	5	959701-902	959701-906	959701-912	959701-918
	Narrow Bore	2.1 x 50	5	959746-902	959746-906		
	Narrow Bore RR	2.1 x 150	3.5	959763-902	959763-906	959763-912	
	Narrow Bore RR	2.1 x 100	3.5	959793-902	959793-906	959793-912	959793-918
	Narrow Bore RR	2.1 x 50	3.5	959743-902	959743-906	959743-912	
	Narrow Bore RR	2.1 x 30	3.5	959733-902	959733-906	959733-912	
	Narrow Bore RRHD, 1200 bar	2.1 x 150	1.8	959759-902	959759-906		
	Narrow Bore RRHD, 1200 bar	2.1 x 100	1.8	959758-902	959758-906		
	Narrow Bore RRHD, 1200 bar	2.1 x 50	1.8	959757-902	959757-906		
	Narrow Bore RRHT, 600 bar	2.1 x 100	1.8	959764-902	959764-906	959764-912	959764-918
	Narrow Bore RRHT, 600 bar	2.1 x 50	1.8	959741-902	959741-906	959741-912	959741-918
	Narrow Bore RRHT, 600 bar	2.1 x 30	1.8	959731-902	959731-906	959731-912	
600	Guard Cartridges, 4/pk	4.6 x 12.5	5	820950-936	820950-937	820950-938	820950-939
669	Guard Cartridges, 4/pk	2.1 x 12.5	5	821125-936	821125-937	821125-938	821125-939
600	Guard Hardware Kit			820999-901	820999-901	820999-901	820999-901

eXtra Densely Bonded and Double Endcapped Eclipse XDB Bonded Phase

- Four selectivity choices for method development optimization
- · Good peak shape for basic, acidic and neutral compounds
- High performance over a wide pH range pH 2-9
- Particle sizes from 1.8 μm to 7 μm
- · Long lifetime with extra dense bonding and double endcapping

Agilent ZORBAX Eclipse XDB columns — C18, C8, Phenyl and CN — provide four bonded phase choices for method development optimization. These columns provide good peak shape over a wide pH range (2-9) for additional method development flexibility with one family of columns. Eclipse XDB columns can be used for method development at low pH (2-3) and the same column can be used for method development in the mid pH (6-8) region. In the mid pH region residual silanols are more active and tailing interactions are more likely. To overcome these interactions, Eclipse XDB columns are eXtra Densely Bonded and double endcapped through a proprietary process to cover as many active silanols as possible. The result is superior peak shape of basic compounds from pH 2-9. Eclipse XDB columns are available in 1.8, 3.5, 5 and 7 μ m particle sizes for high speed, high resolution, analytical and prep scale separations.

Column Specifications									
Bonded Phase	Pore Size	Surface Area	Temp. Limits	pH Range*	Endcapped	Carbon Load			
ZORBAX Eclipse XDB-C18	80Å	180 m²/g	60°C	2.0-9.0	Double	10%			
ZORBAX Eclipse XDB-C8	80Å	180 m²/g	60°C	2.0-9.0	Double	7.6%			
ZORBAX Eclipse XDB-Phenyl	80Å	180 m ² /g	60°C	2.0-9.0	Double	7.2%			
ZORBAX Eclipse XDB-CN	80Å	180 m ² /g	60°C	2.0-8.0	Double	4.3%			

Specifications represent typical values only.

^{*}Eclipse XDB columns are designed for operation over a wide pH range.At pH 6-9, highest columns stability for all silica based columns is achieved by operating at temperatures <40°C and using low buffer concentrations in the range of 0.01-0.02 M.

Good Peak Shape Over a Wide pH Range with ZORBAX Eclipse XDB

Eclipse XDB-C8 Column:

993967-906

4.6 x 150 mm, 5 μm

Mobile Phase: A: pH 3.0 75% 25 mM phosphate buffer

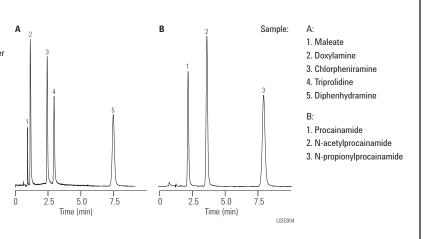
25% ACN

B: pH 7.0 90% 20 mM phosphate

10% ACN

Flow Rate: 1.5 mL/min Temperature: 40°C

ZORBAX Eclipse XDB columns provide good peak shape over a wide pH range and are an excellent choice for method development from pH 2-9.



Column Stability Testing at pH 3 and 60°C

ZORBAX SB-C8 Column:

883975-906

4.6 x 150 mm, 5 μm

Eclipse XDB-C8 Column:

993967-906

4.6 x 150 mm, 5 µm

Mobile Phase: **Purge Conditions:**

70% 50 mM NaAc-HCI, pH 3.0

30% ACN

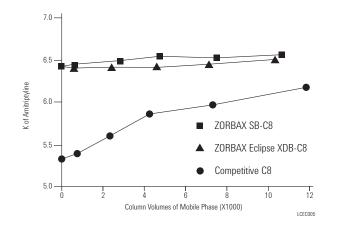
Retention Test Conditions:

65% Methanol 35% Water

Flow Rate: 1.0 mL/min

Temperature:

Sample: Tricyclic Antidepressants



Eclipse XDB columns are stable over a wide pH range. At low pH an Eclipse endcapped column is extremely stable and shows equivalent stability to a nonendcapped column, SB-C8, at pH 3. The columns were purged with a pH 3 mobile phase at 60°C. Then they were tested with a strongly basic compound to determine if the endcapping or bonded phase had been hydrolyzed from the silica surface. The Eclipse XDB column was very stable, as shown by the consistency of the retention of amitriptyline over the 12,000 column volumes of the test. Another endcapped column shows less stability under these same conditions.

Column Stability Testing at pH 7.0

Column A: Competitive C8

SIL-type

After 1826 Column Volumes

Column B: Eclipse XDB-C8

993967-906 4 6 x 150 mm 5 i

4.6 x 150 mm, 5 μm

Sol-type

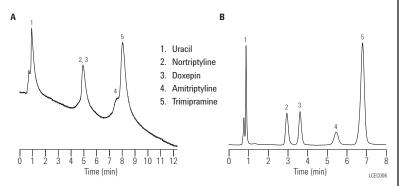
After 1843 Column Volumes

Mobile Phase: 60% ACN

40% 250 mM Phosphate Buffer, pH 7.0

Flow Rate: 1.5 mL/min Temperature: 60°C

Sample: Tricyclic Antidepressants



Double endcapping, dense bonding and the durable Rx-Sil particles (sol-type) combine to provide long lifetime at pH 7 when compared to single endcapped sil-gel columns used here. The conditions used for this test — high temperature (60°C) and high salt concentration (250 mM), accelerate the dissolution of silica, causing premature failure of the sil-gel type column.

Selectivity Changes for Basic Compounds with Eclipse XDB and StableBond

Column A: Eclipse XDB-C8

966967-906

4.6 x 75 mm, 3.5 μm

Column B: ZORBAX Rx/SB-C8

866953-906

4.6 x 75 mm, 3.5 μm

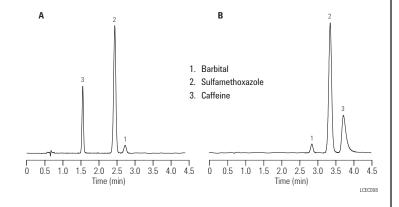
Mobile Phase: $70\% 25 \text{ mM NaH}_2\text{PO}_4, \text{ pH } 3.0$

30% Methanol

Flow Rate: 1.0 mL/min Temperature: 35°C

iemperature. 55 G

Eclipse XDB and StableBond columns are based on the same silica but have different bonding and endcapping. Therefore, they can have very different selectivity for the same sample under the same conditions, as this example shows.



Optimize Separations with Eclipse XDB Selectivity Options: Analysis of Sunscreens

Column A: **Eclipse XDB-Phenyl**

963967-912

4.6 x 150 mm, 3.5 µm

Column B: **Eclipse XDB-C8**

963967-906

4.6 x 150 mm, 3.5 µm

Eclipse XDB-C18 Column C:

963967-902

4.6 x 150 mm, 3.5 µm

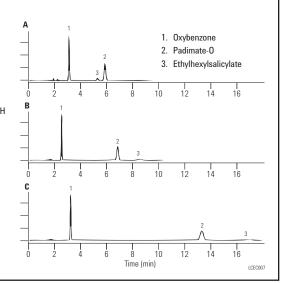
Mobile Phase: 15% H₂0:85% MeOH

Flow Rate: 1.0 mL/min

35°C Temperature:

Sample: Sunscreens

This separation of sunscreens on all three Eclipse XDB bonded phases - C18, C8 and Phenyl – shows that different bonded phases can be used to optimize a separation. While all three bonded phases provide an adequate separation, the Eclipse XDB-Phenyl provides a different peak elution order and a much shorter overall analysis time. All three bonded phases also provide excellent peak shape with no mobile phase additives.



Selectivity for Urea Pesticides

Column A: **Eclipse XDB-C18**

993967-902

4.6 x 150 mm, 5 µm

Column B: **Eclipse XDB-CN**

993967-905

4.6 x 150 mm, 5 μm

Column C: **Eclipse XDB-C18**

993967-902

4.6 x 150 mm, 5 µm

Mobile Phase: A. 60:40 MeOH:Water

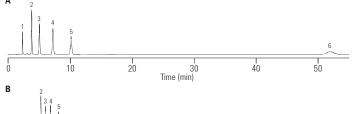
B. 60:40 MeOH:Water

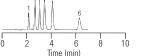
C. 77:23 MeOH:Water

Flow Rate: 1.0 mL/min

25°C Temperature:

Sample: Urea pesticides





1. Fenuron Monuron

MonoLinuron

4. Diuron

5. Linuron

6. Pencycuron

LCEC010

The Eclipse XDB-CN column reduces retention time and provides good selectivity for Urea pesticides when compared to an Eclipse XDB-C18 column.

Hardware	Description	Size (mm)	Particle Size (µm)	Eclipse XDB-C18 USP L1	Eclipse XDB-C8 USP L7	Eclipse XDB-Phenyl USP L11	Eclipse XDB-CN USP L10
	olumns (no special hardware		,				
	Semi-Preparative	9.4 x 250	5	990967-202	990967-206		
	Analytical	4.6 x 250	5	990967-902	990967-906	990967-912	990967-905
	Analytical	4.6 x 150	5	993967-902	993967-906	993967-912	993967-905
	Analytical	4.6 x 50	5	946975-902	946975-906		
	Rapid Resolution	4.6 x 150	3.5	963967-902	963967-906	963967-912	963967-905
	Rapid Resolution	4.6 x 100	3.5	961967-902	961967-906		961967-905
	Rapid Resolution	4.6 x 75	3.5	966967-902	966967-906	966967-912	966967-905
	Rapid Resolution	4.6 x 50	3.5	935967-902	935967-906	935967-912	
	Rapid Resolution	4.6 x 30	3.5	934967-902	934967-906		
	Rapid Resolution	4.6 x 20	3.5	932967-902	932967-906		
	Rapid Resolution HT, 600 bar	4.6 x 100	1.8	928975-902	928975-906		
	Rapid Resolution HT, 600 bar	4.6 x 50	1.8	927975-902	927975-906		
	Rapid Resolution HT, 600 bar	4.6 x 30	1.8	924975-902	924975-906		
	Rapid Resolution HT, 600 bar	4.6 x 20	1.8	926975-902	926975-906		
	Solvent Saver	3.0 x 250	5	990967-302	990967-306	990967-312	990967-305
	Solvent Saver	3.0 x 150	5	993967-302	993967-306	993967-312	993967-305
	Solvent Saver Plus	3.0 x 150	3.5	963954-302	963954-306	963954-312	963954-305
	Solvent Saver Plus	3.0 x 100	3.5	961967-302	961967-306	961967-312	
	Solvent Saver Plus	3.0 x 75	3.5	966954-302			
	Solvent Saver RRHD, 1200 bar	3.0 x 150	1.8	981759-302			
	Solvent Saver RRHD, 1200 bar	3.0 x 100	1.8	981758-302			
	Solvent Saver RRHD, 1200 bar	3.0 x 50	1.8	981757-302			
	Solvent Saver HT, 600 bar	3.0 x 100	1.8	928975-302	928975-306		
	Solvent Saver HT, 600 bar	3.0 x 50	1.8	927975-302	927975-306		
	Solvent Saver HT, 600 bar	3.0 x 30	1.8	924975-302	924975-306		
	Solvent Saver HT, 600 bar	3.0 x 20	1.8	926975-302	926975-306		
	Narrow Bore	2.1 x 150	5	993700-902	993700-906	993700-912	993700-905
	Narrow Bore	2.1 x 50	5	960967-902	960967-906	960967-912	960967-905
	Narrow Bore RR	2.1 x 150	3.5	930990-902	930990-906		
	Narrow Bore RR	2.1 x 100	3.5	961753-902	961753-906		961753-905
	Narrow Bore RR	2.1 x 75	3.5	966735-902			
	Narrow Bore RR	2.1 x 50	3.5	971700-902	971700-906		
	Narrow Bore RR	2.1 x 30	3.5	974700-902	974700-906		
	Narrow Bore RR	2.1 x 20	3.5	972700-902	972700-906		
	Narrow Bore RRHD, 1200 bar	2.1 x 150	1.8	981759-902			
	Narrow Bore RRHD, 1200 bar	2.1 x 100	1.8	981758-902			
	Narrow Bore RRHD, 1200 bar	2.1 x 50	1.8	981757-902			

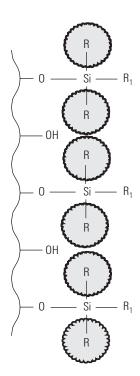
Hardwaro	Description	Size (mm)	Particle Size (µm)	Eclipse XDB-C18 USP L1	Eclipse XDB-C8 USP L7	Eclipse XDB-Phenyl USP L11	Eclipse XDB-CN USP L10
	olumns (no special hardware	. , ,	raiticle Size (µiii)	USF LI	USF LI	OSF ETT	USF LIU
otanuaru o	Narrow Bore RRHT, 600 bar	2.1 x 100	1.8	928700-902	928700-906		
	Narrow Bore RRHT, 600 bar	2.1 x 50	1.8	927700-902	927700-906		
	Narrow Bore RRHT, 600 bar	2.1 x 30	1.8	924700-902	924700-906		
	Narrow Bore RRHT, 600 bar	2.1 x 20	1.8	926700-902	926700-906		
	MicroBore RR	1.0 x 150	3.5	963600-902	963600-906		
	MicroBore RR	1.0 x 50	3.5	965600-902	965600-906		
	MicroBore RR	1.0 x 30	3.5	961600-902	961600-906		
	MicroBore Guard, 3/pk	1.0 x 17	5	5185-5921	5185-5921		
അ	Guard Cartridges, 4/pk	4.6 x 12.5	5	820950-925	820950-926	820950-927	820950-93
600	Guard Cartridges, 4/pk	2.1 x 12.5	5	821125-926	821125-926	821125-926	821125-93
മ്മ	Guard Hardware Kit			820999-901	820999-901	820999-901	820999-90
PrepHT Car	rtridge Columns (require endf	ittings kit 820	400-901)				
A	PrepHT Cartridge	21.2 x 250	7	977250-102	977250-106		
A	PrepHT Cartridge	21.2 x 150	7	977150-102	977150-106		
A	PrepHT Cartridge	21.2 x 150	5	970150-902	970150-906		
<u>A</u>	PrepHT Cartridge	21.2 x 100	5	970100-902	970100-906		
<u> </u>	PrepHT Cartridge	21.2 x 50	5	970050-902	970050-906		
<u> </u>	PrepHT Guard Cartridge	17 x 7.5	5	820212-925	820212-926		
<u> </u>	Guard Cartridge Hardware			820444-901	820444-901		
<u> </u>	PrepHT endfittings, 2/pk			820400-901	820400-901		

Unless indicated, column pressure limit is 400 bar.

ZORBAX Eclipse XDB

Hardware	Description	Size (mm)	Particle Size (µm)	Eclipse XDB-C18 USP L1	Eclipse XDB-C8 USP L7
Agilent Car	tridge Columns (require hardware kit 5021-1845)				
AC	Analytical	4.6 x 250	5	7995118-585	7995108-585
AC	Analytical	4.6 x 150	5	7995118-595	7995108-595
AC	Rapid Resolution	4.6 x 75	3.5	7995118-344	7995108-344
AC	Solvent Saver Plus	3.0 x 75	3.5	7995230-344	
	Guard Cartridges, 10/pk	4.0 x 4	5	7995118-504	7995118-504
	Cartridge Holder, 5021-1845			5021-1845	5021-1845

Hardware	Description	Size (mm)	Particle Size (μm)	Eclipse XDB-C18 USP L1	Eclipse XDB-C8 USP L7
	olumns (no special hardware required)	OIZC (IIIII)	Turticie Oize (piii)	001 E1	001 17
otuniuuru ot	Rapid Resolution HT	4.6 x 50	1.8	922975-902	922975-906
	Rapid Resolution HT, 3/pk	4.6 x 50	1.8	922975-932	
	Narrow Bore RRHT	2.1 x 50	1.8	922700-902	
	Narrow Bore RRHT, 3/pk	2.1 x 50	1.8	922700-932	
Rapid Resol	ution HT Cartridges (require hardware kit 820555-901)				
RR	Rapid Resolution Cartridge	4.6 x 30	3.5	933975-902	933975-906
RR	Rapid Resolution Cartridge, 3/pk	4.6 x 30	3.5	933975-932	933975-936
RR	Rapid Resolution Cartridge	4.6 x 15	3.5	931975-902	931975-906
RR	Rapid Resolution Cartridge, 3/pk	4.6 x 15	3.5	931975-932	931975-936
RR	Rapid Resolution Cartridge	2.1 x 30	3.5	973700-902	973700-906
RR	Rapid Resolution Cartridge, 3/pk	2.1 x 30	3.5	973700-932	973700-936
RR	Rapid Resolution Cartridge	2.1 x 15	3.5	975700-902	975700-906
RIR	Rapid Resolution Cartridge, 3/pk	2.1 x 15	3.5	975700-932	975700-936
RR	Rapid Resolution HT Cartridge	4.6 x 50	1.8	925975-902	
RR	Rapid Resolution HT Cartridge, 3/pk	4.6 x 50	1.8	925975-932	
RR	Rapid Resolution HT Cartridge	4.6 x 30	1.8	923975-902	
RR	Rapid Resolution HT Cartridge, 3/pk	4.6 x 30	1.8	923975-932	
RR	Rapid Resolution HT Cartridge	4.6 x 15	1.8	921975-902	
RR	Rapid Resolution HT Cartridge, 3/pk	4.6 x 15	1.8	921975-932	
RR	Rapid Resolution HT Cartridge	2.1 x 50	1.8	925700-902	
RR	Rapid Resolution HT Cartridge, 3/pk	2.1 x 50	1.8	925700-932	
RR	Rapid Resolution HT Cartridge	2.1 x 30	1.8	923700-902	
RR	Rapid Resolution HT Cartridge, 3/pk	2.1 x 30	1.8	923700-932	
RR	Rapid Resolution HT Cartridge	2.1 x 15	1.8	921700-902	
RR	Rapid Resolution HT Cartridge, 3/pk	2.1 x 15	1.8	921700-932	
RR	Hardware Kit for RR and RRHT Cartridges	2.1 % 10	1.0	820555-901	
	ass-lined Columns			020000 001	
Capillary Gi	Capillary	0.5 x 250	5	5064-8286	
	Capillary	0.5 x 150	5	5064-8287	
	Capillary RR	0.5 x 150	3.5	5064-8288	
	Capillary RR	0.5 x 35	3.5	5064-8298	
	Capillary	0.3 x 250	5	5064-8269	
·	Capillary	0.3 x 150	5	5064-8291	·
	Capillary RR	0.3 x 150	3.5	5064-8271	
	Capillary	0.5 x 35	5	5064-8296	
	Capillary	0.3 x 35	5	5064-8297	



Sterically Protected StableBond Bonded Phase

- Longest column lifetime and best reproducibility for low pH separations down to pH 1
- Patented stable column chemistry allows use at high temperature and low pH without degradation
- Six different bonded phases provide broad selectivity SB-C18, SB-C8, SB-CN, SB-Phenyl, SB-C3, and SB-Ag
- High purity (Type B) silica for good peak shape

Agilent ZORBAX StableBond columns use patented, unique, nonfunctional silanes with bulky diisobutyl (SB-C18) or diisopropyl (SB-C8, SB-C3, SB-Phenyl, SB-CN, and SB-Aq) side chain groups that sterically protect the key siloxane bond to the silica surface from hydrolytic attack at low pH. StableBond packing materials are not endcapped in order to provide exceptional stability and to maximize lifetime and reproducibility under acidic mobile phase conditions. The high purity, low acidity silica provides excellent peak shape with acidic, basic and neutral compounds making StableBond columns an excellent choice for low pH method development. ZORBAX StableBond columns are compatible with all common mobile phases, including very high aqueous mobile phases.

Column Specifications							
Bonded Phase	Pore Size	Surface Area	Temp. Limits*	pH Range [*]	Endcapped	Carbon Load	
ZORBAX SB-C18	80Å	180 m ² /g	90°C	0.8-8.0	No	10%	
ZORBAX SB-C8	80Å	180 m ² /g	80°C	1.0-8.0	No	5.5%	
ZORBAX SB-C3	80Å	180 m ² /g	80°C	1.0-8.0	No	4%	
ZORBAX SB-Phenyl	80Å	180 m ² /g	80°C	1.0-8.0	No	5.5%	
ZORBAX SB-CN	80Å	180 m ² /g	80°C	1.0-8.0	No	4%	
ZORBAX SB-Aq	80Å	180 m ² /g	80°C	1.0-8.0	No	proprietary	

^{*}StableBond columns are designed for optimal use at low pH. At pH 6-8, highest column stability for all silica-based columns is obtained by operating at temperatures <40°C and using lower buffer concentrations in the range of 0.01-0.02 M. At mid-range pH, Eclipse Plus, Eclipse XDB and Bonus-RP are recommended.

StableBond SB-C18 Shows Excellent Stability at Low pH and High Temperature (pH 0.8, 90°C) Column: **ZORBAX SB-C18** 883975-902

4.6 x 150 mm, 5 μm **ZORBAX Rx-C18**

883967-902

4.6 x 150 mm, 5 µm

50% Methanol/50% Water

with 1.0% TFA Test Solute: Toluene

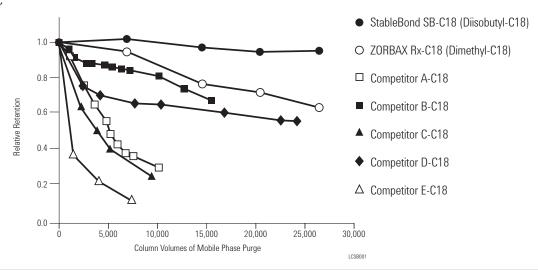
Temperature: 90°C

Column:

Mobile Phase:

As an indicator of column breakdown, retention time of toluene was measured after purging the column with mobile phase. Only the StableBond SB-C18 is unchanged after three working months of use under these very low pH (0.8) and high temperature (90°C) conditions. ZORBAX Rx-C18 also provides a stable

matrix, and can be used as an alternative selectivity to StableBond SB-C18.



Shorter Chain ZORBAX SB-CN is also Stable at Low pH (pH 2.0, 50°C)

ZORBAX SB-CN Column:

883975-905

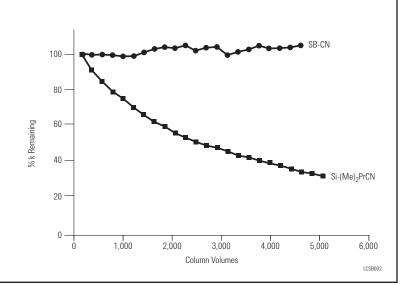
4.6 x 150 mm, 5 µm

0.1% TFA, pH 2:ACN Mobile Phase: Flow Rate: 1 mL/min 0-100% ACN Gradient:

Temperature: Sample: 1-phenylheptane @ 50% AC/50% Water

with 0.1% TFA

ZORBAX StableBond SB-CN and other short chain StableBond bonded phases are also exceptionally stable at low pH. Conventional dimethyl CN and similar bonded phases lack this stability.



SB-CN Optimizes Retention and Resolution

Column A: **ZORBAX SB-C18**

866953-902

4.6 x 75 mm, 3.5 µm

ZORBAX SB-CN Column B:

866953-905

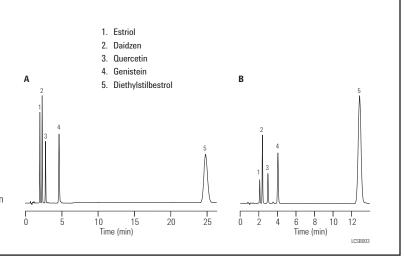
4.6 x 75 mm, 3.5 µm

30% ACN Mobile Phase:

70% 25mM NaH₂PO₄, pH 2.5

Flow Rate: 1.0 mL/min Temperature: 35°C

The SB-CN column is used here to reduce analysis time by 50%. The retention of the most hydrophobic analyte is cut in half. At the same time retention of the more polar, early eluting peaks increases slightly.



Five Different Bonded Phases Provide Selectivity Options

Column A: **ZORBAX SB-C18**

883975-902

4.6 x 150 mm, 5 µm

Column B: **ZORBAX SB-C8**

883975-906

4.6 x 150 mm, 5 µm

Column C: **ZORBAX SB-C3**

883975-909

4.6 x 150 mm, 5 µm

Column D: **ZORBAX SB-Phenyl**

883975-912

4.6 x 150 mm, 5 µm

Column E: **ZORBAX SB-CN**

883975-905

4.6 x 150 mm, 5 µm

Mobile Phase: 0-100% B in 18.8 min

A: 50 mM NaH₂PO₄,

pH 2.5 in 95% $\rm H_2O$ / 5% ACN

B: 50 mM NaH₂PO₄,

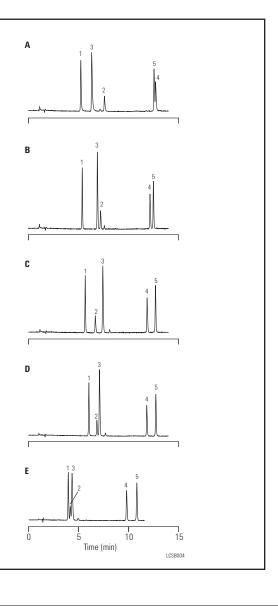
pH 2.5 in 47% H₂O / 53% ACN

1.0 mL/min Flow Rate: Temperature: 26°C 254 nm Detector: 1. Procaine Sample:

> 2. Lidocaine 3. d-Cinchonine 4. Butacaine

5. Tetracaine

SB-C3 is just one of the five different StableBond selectivity choices. In this example, optimum resolution is obtained with SB-C3. All are based on the same high purity Rx-SIL. Selectivity changes are therefore dependent only on the bonded phases, making method development more reliable.



Hardware	Description	Size (mm)	Particle Size (µm)	SB-C18 USP L1	SB-C8 USP L7	SB-CN USP L10	SB-C3 USP L56	SB-Phenyl USP L11	SB-Aq
Standard C	olumns (no special ha	rdware required)						
	Semi-Preparative	9.4 x 250	5	880975-202	880967-201	880975-205	880975-209	880975-212	
	Semi-Preparative	9.4 x 150	5	883975-202					
	Semi-Preparative	9.4 x 100	5	884975-202					
	Semi-Preparative	9.4 x 50	5	846975-202					
	Analytical	4.6 x 250	5	880975-902	880975-906	880975-905	880975-909	880975-912	880975-914
	Analytical	4.6 x 150	5	883975-902	883975-906	883975-905	883975-909	883975-912	883975-914
	Analytical	4.6 x 50	5	846975-902	846975-906				846975-914
	Rapid Resolution	4.6 x 250	3.5	884950-567					
	Rapid Resolution	4.6 x 150	3.5	863953-902	863953-906	863953-905		863953-912	863953-914
	Rapid Resolution	4.6 x 100	3.5	861953-902	861953-906	861953-905		861953-912	861953-914
	Rapid Resolution	4.6 x 75	3.5	866953-902	866953-906	866953-905		866953-912	866953-914
	Rapid Resolution	4.6 x 50	3.5	835975-902	835975-906	835975-905		835975-912	835975-914
	Rapid Resolution	4.6 x 30	3.5	834975-902	834975-906				
	Rapid Resolution	4.6 x 20	3.5	832975-902	832975-906				
	Rapid Resolution HT, 600 bar	4.6 x 150	1.8	829975-902	829975-906	829975-905		829975-912	829975-914
	Rapid Resolution HT, 600 bar	4.6 x 100	1.8	828975-902	828975-906	828975-905		828975-912	828975-914
	Rapid Resolution HT, 600 bar	4.6 x 50	1.8	827975-901	827975-906	827975-905		827975-912	827975-914
	Rapid Resolution HT, 600 bar	4.6 x 30	1.8	824975-902	824975-906	824975-905		824975-912	824975-914
	Rapid Resolution HT, 600 bar	4.6 x 20	1.8	826975-902	826975-906				
	Solvent Saver	3.0 x 250	5	880975-302	880975-306	880975-305	880975-309	880975-312	880975-314
	Solvent Saver	3.0 x 150	5	883975-302	883975-306	883975-305	883975-309	883975-312	883975-314
	Solvent Saver Plus	3.0 x 150	3.5	863954-302	863954-306	863954-305		863954-312	863954-314
	Solvent Saver Plus	3.0 x 100	3.5	861954-302	861954-306	861954-305	861954-309	861954-312	861954-314
	Solvent Saver Plus	3.0 x 75	3.5	866953-302					

Unless indicated, column pressure limit is 400 bar.

Hardware	Description	Size (mm)	Particle Size (µm)	SB-C18 USP L1	SB-C8 USP L7	SB-CN USP L10	SB-C3 USP L56	SB-Phenyl USP L11	SB-Aq
Standard C	olumns (no special hai	rdware required)						-
	Solvent Saver RRHD, 1200 bar	3.0 x 150	1.8	859700-302	859700-306				
	Solvent Saver RRHD, 1200 bar	3.0 x 100	1.8	858700-302	858700-306	858700-305		858700-312	
	Solvent Saver RRHD, 1200 bar	3.0 x 50	1.8	857700-302	857700-306	857700-305		857700-312	
	Solvent Saver HT, 600 bar	3.0 x 150	1.8	829975-302	829975-306	829975-305		829975-312	
	Solvent Saver HT, 600 bar	3.0 x 100	1.8	828975-302	828975-306	828975-305	828975-309	828975-312	828975-314
	Solvent Saver HT, 600 bar	3.0 x 50	1.8	827975-302	827975-306	827975-305			
	Solvent Saver HT, 600 bar	3.0 x 30	1.8	824975-302	824975-306	824975-305		827975-312	827975-314
	Solvent Saver HT, 600 bar	3.0 x 20	1.8	826975-302	826975-306				
	Narrow Bore	2.1 x 150	5	883700-922	883700-906	883700-905	883700-909	883700-912	
	Narrow Bore	2.1 x 50	5	860975-902	860975-906	860975-905	860975-909	860975-912	860975-914
	Narrow Bore RR	2.1 x 150	3.5	830990-902	830990-906				830990-914
	Narrow Bore RR	2.1 x 100	3.5	861753-902	861753-906	861753-905		861753-912	861753-914
	Narrow Bore RR	2.1 x 75	3.5	866735-902					
	Narrow Bore RR	2.1 x 50	3.5	871700-902	871700-906				871700-914
	Narrow Bore RR	2.1 x 30	3.5	874700-902	874700-906				
	Narrow Bore RR	2.1 x 20	3.5	872700-902	872700-906				
	Narrow Bore RRHD, 1200 bar	2.1 x 150	1.8	859700-902	859700-906	859700-905		859700-912	
	Narrow Bore RRHD, 1200 bar	2.1 x 100	1.8	858700-902	858700-906	858700-905		858700-912	
	Narrow Bore RRHD, 1200 bar	2.1 x 50	1.8	857700-902	857700-906	857700-905		857700-912	

Unless indicated, column pressure limit is 400 bar.

Hardware	Description	Size (mm)	Particle Size (µm)	SB-C18 USP L1	SB-C8 USP L7	SB-CN USP L10	SB-C3 USP L56	SB-Phenyl USP L11	SB-Aq
Standard C	olumns (no special har	dware required)							
	Narrow Bore RRHT, 600 bar	2.1 x 150	1.8	820700-902	820700-906	820700-905		820700-912	
	Narrow Bore RRHT, 600 bar	2.1 x 100	1.8	828700-902	828700-906	828700-905		828700-912	828700-914
	Narrow Bore RRHT, 600 bar	2.1 x 50	1.8	827700-902	827700-906	827700-905		827700-912	827700-914
	Narrow Bore RRHT, 600 bar	2.1 x 30	1.8	824700-902	824700-906	824700-905		824700-912	824700-914
	Narrow Bore RRHT, 600 bar	2.1 x 20	1.8	826700-902	826700-906				
	MicroBore RR	1.0 x 150	3.5	863600-902	863600-906	863600-905			
	MicroBore RR	1.0 x 50	3.5	865600-902	865600-906				
	MicroBore RR	1.0 x 30	3.5	861600-902	861600-906				
	MicroBore Guard, 3/pk	1.0 x 17	5	5185-5920	5185-5920				
Р	Guard Cartridge, 2/pk	9.4 x 15	7	820675-115	820675-115	820675-124	820675-124	820675-115	
600	Guard Cartridge, 4/pk	4.6 x 12.5	5	820950-920	820950-915	820950-916	820950-922	820950-917	820950-933
6000	Guard Cartridge, 4/pk	2.1 x 12.5	5	821125-915	821125-915	821125-924	821125-924	821125-915	821125-933
P	Guard Hardware Kit	9.4 x 15	0	840140-901	840140-901	840140-901	840140-901	840140-901	
669	Guard Hardware Kit			820999-901	820999-901	820999-901	820999-901	820999-901	820999-901
PrepHT Car	rtridge Columns (require								
A	PrepHT Cartridge	21.2 x 250	7	877250-102	877250-106	877250-105		877250-112	877250-114
A	PrepHT Cartridge	21.2 x 150	7	877150-102	877150-106				877150-114
A	PrepHT Cartridge	21.2 x 150	5	870150-902	870150-906				870150-914
A	PrepHT Cartridge	21.2 x 100	5	870100-902	870100-906				870100-914
A	PrepHT Cartridge	21.2 x 50	5	870050-902	870050-906				870050-914
A	PrepHT Guard Cartridge, 2/pk	17 x 7.5	5	820212-920	820212-915	820212-915		820212-915	820212-933
	Guard Cartridge Hardware			820444-901	820444-901	820444-901	820444-901	820444-901	820444-901
	PrepHT endfittings, 2/pk			820400-901	820400-901	820400-901	820400-901	820400-901	820400-901

Unless indicated, column pressure limit is 400 bar.

Hardware	Description	Size (mm)	Particle Size (μm)	SB-C18 USP L1	SB-C8 USP L7	SB-Phenyl USP L11
Agilent Ca	rtridge Columns (require hardware kit	5021-1845)				
A C	Analytical	4.6 x 250	5	7995218-585	7995208-585	
AC-	Analytical	4.6 x 150	5	7995218-595	7995208-595	
AC	Rapid Resolution	4.6 x 75	3.5	7995218-344	7995208-344	
AC-	Guard Cartridges, 10/pk	4.0 x 4	5	7995118-504	7995118-504	
AC	Cartridge Holder, 5021-1845			5021-1845	5021-1845	
Standard C	Columns (no special hardware required	1)				
AC	Rapid Resolution HT	4.6 x 50	1.8	822975-902	822975-906	
AC-	Rapid Resolution HT, 3/pk	4.6 x 50	1.8	822975-932		
AC	Narrow Bore RRHT	2.1 x 50	1.8	822700-902		
AC-	Narrow Bore RRHT, 3/pk	2.1 x 50	1.8	822700-932		
Rapid Reso	olution Cartridges (require hardware ki	it 820555-901)				
RR	Rapid Resolution Cartridge	4.6 x 30	3.5	833975-902	833975-906	833975-912
RR	Rapid Resolution Cartridge, 3/pk	4.6 x 30	3.5	833975-932	833975-936	
RR	Rapid Resolution Cartridge	4.6 x 15	3.5	831975-902	831975-906	
RR	Rapid Resolution Cartridge, 3/pk	4.6 x 15	3.5	831975-932	831975-936	
RR	Rapid Resolution Cartridge	2.1 x 30	3.5	873700-902	873700-906	
RR	Rapid Resolution Cartridge, 3/pk	2.1 x 30	3.5	873700-932	873700-936	
RR	Rapid Resolution Cartridge	2.1 x 15	3.5	875700-902	875700-906	
RR	Rapid Resolution Cartridge, 3/pk	2.1 x 15	3.5	875700-932	875700-936	

(Continued)

Tips & Tools

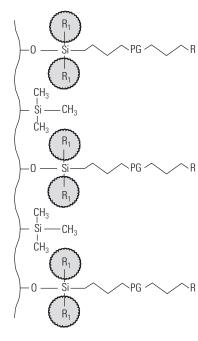
More information is a click away. We have a variety of educational primers, application notes, maintenance guides, and literature available from Agilent for free.

To learn more, visit www.agilent.com/chem/OnlineLibrary

Hardwar	e Description	Size (mm)	Particle Size (µm)	SB-C18 USP L1	SB-C8 USP L7	SB-Phenyl USP L11
Rapid Res	solution HT Cartridges (require hardware ki	t 820555-901)				
RR	Rapid Resolution HT Cartridge	4.6 x 50	1.8	825975-902		
RR	Rapid Resolution HT Cartridge, 3/pk	4.6 x 50	1.8	825975-932		
RR	Rapid Resolution HT Cartridge	4.6 x 30	1.8	823975-902		
RR	Rapid Resolution HT Cartridge, 3/pk	4.6 x 30	1.8	823975-932		
RR	Rapid Resolution HT Cartridge	4.6 x 15	1.8	821975-902		
RR	Rapid Resolution HT Cartridge, 3/pk	4.6 x 15	1.8	821975-932		
RR	Rapid Resolution HT Cartridge	2.1 x 50	1.8	825700-902		
RR	Rapid Resolution HT Cartridge, 3/pk	2.1 x 50	1.8	825700-932		
RR	Rapid Resolution HT Cartridge	2.1 x 30	1.8	823700-902		
RR	Rapid Resolution HT Cartridge, 3/pk	2.1 x 30	1.8	823700-932		
RR	Rapid Resolution HT Cartridge	2.1 x 15	1.8	821700-902		
RR	Rapid Resolution HT Cartridge, 3/pk	2.1 x 15	1.8	821700-932		
RR	Hardware Kit for RR and RRHT Cartridges			820555-901		

ZORBAX 80Å StableBond

Size (mm)	Particle Size (µm)	SB-C18 USP L1
0.5 x 250	5	5064-8258
0.5 x 150	5	5064-8256
0.5 x 35	5	5064-8254
0.5 x 150	3.5	5064-8262
0.5 x 35	3.5	5064-8260
0.3 x 250	5	5064-8257
0.3 x 150	5	5064-8255
0.3 x 35	5	5064-8253
0.3 x 150	3.5	5064-8261
	0.5 x 250 0.5 x 150 0.5 x 35 0.5 x 150 0.5 x 35 0.3 x 250 0.3 x 150 0.3 x 35	0.5 x 250 5 0.5 x 150 5 0.5 x 35 5 0.5 x 150 3.5 0.5 x 35 3.5 0.3 x 250 5 0.3 x 150 5 0.3 x 35 5



Unique, Polar Alkyl Bonus-RP Bonded Phase

ZORBAX Bonus-RP

- Excellent peak shape for challenging basic compounds at low and mid pH
- Unique reversed-phase selectivity
- Novel bonding technology with embedded polar group and steric protection
- Usable in 100% aqueous mobile phases

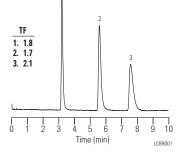
The Agilent ZORBAX Bonus-RP column has a polar amide group embedded in a long alkyl chain. This novel bonding reduces interactions between basic compounds and the silica support, improving peak shape for the most difficult basic compounds. Peak shape and column lifetime are further improved by triple endcapping. In addition, diisopropyl side groups provide steric protection against acid hydrolysis for good lifetime at low pH. The Bonus-RP column provides an alternate selectivity to C18 and C8 alkyl bonded phases.

Column Specific	cations					
Bonded Phase	Pore Size	Surface Area	Temp. Limits*	pH Range	Endcapped	Carbon Load
ZORBAX Bonus-RP	80Å	180 m ² /g	60°C	2.0-9.0	Triple	9.5%

Specifications represent typical values only.

Improved Peak Shape of Basic Compounds Using Bonus-RP Column: Alkyl-C8 4.6 x 150 mm, 5 µm 75% 25 mM NH₄OAc, pH 5.5 Mobile Phase:

25% ACN Flow Rate: 1.5 mL/min 40°C Temperature: Detector: 254 nm

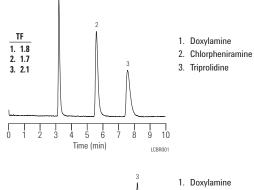


ZORBAX Bonus-RP Column: 883668-901

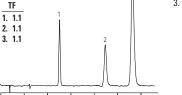
4.6 x 150 mm, 5 µm Mobile Phase: 80% 25 mM NH₄OAc, pH 5.5

20% ACN Flow Rate: 1.5 mL/min 40°C Temperature: Detector: 254 nm

Bonus-RP eliminates peak tailing of these basic compounds in comparison to a typical alkyl C8 bonded phase. In the mid-pH region, residual silanols can interact more strongly with basic compounds to cause peak tailing. The polar group in the Bonus-RP bonded phase eliminates peak tailing of these basic compounds by reducing interactions with residual silanols.







Time (min)

3. Triprolidine

^{*}Temperature limits are 60°C up to pH 8, 40°C from pH 8-9.

ZORBAX Bonus-RP is Stable at Low and Mid pH

ZORBAX Bonus-RP Column:

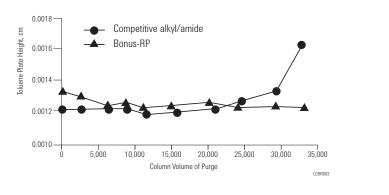
883668-901

4.6 x 150 mm, 5 μm

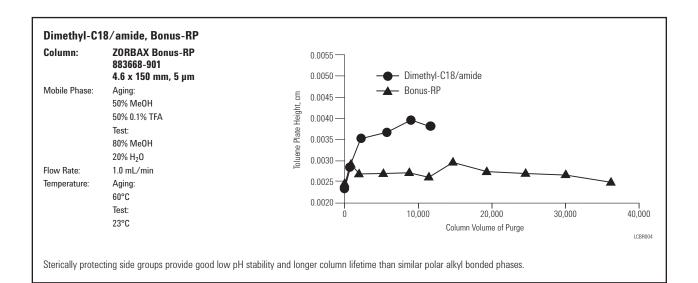
60% 25 mM Mobile Phase:

Phosphate Buffer, pH 7.0:40% ACN

Flow Rate: 1.5 mL/min Temperature: 23°C



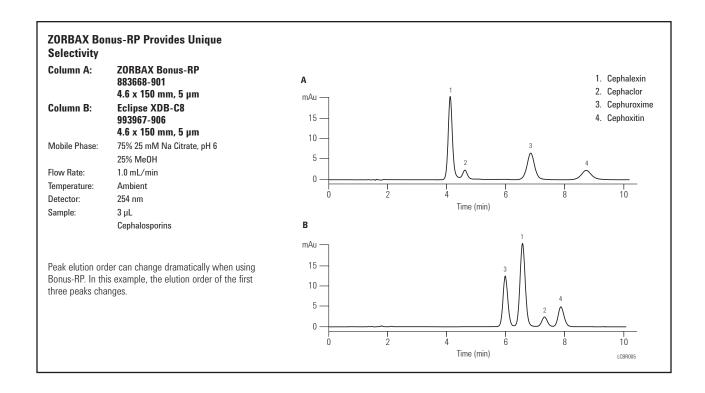
Triple endcapping of Bonus-RP enhances stability at pH 7. Each 10,000 column volume is equivalent to approximately one working month.



Tips & Tools

Don't forget, we have special offers throughout the year.

To learn more, visit www.agilent.com/chem/specialoffers



ZORBAX Bonus-RP

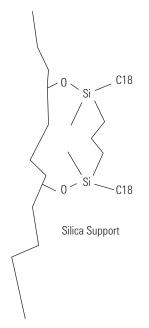
Hardware Description	Size (mm)	Particle Size (µm)	Bonus-RP USP L60
Standard Columns (no special hardware required)			
Analytical	4.6 x 250	5	880668-901
Analytical	4.6 x 150	5	883668-901
Rapid Resolution	4.6 x 250	3.5	884950-577
Rapid Resolution	4.6 x 150	3.5	863668-901
Rapid Resolution	4.6 x 100	3.5	864668-901
Rapid Resolution	4.6 x 75	3.5	866668-901
Rapid Resolution	4.6 x 50	3.5	835668-901
Rapid Resolution HT, 600 bar	4.6 x 100	1.8	828668-901
Rapid Resolution HT, 600 bar	4.6 x 75	1.8	830668-901
Rapid Resolution HT, 600 bar	4.6 x 50	1.8	827668-901

Unless indicated, column pressure limit is 400 bar.

ZORBAX Bonus-RP

Hardwai	re Description	Size (mm)	Particle Size (µm)	Bonus-RP USP L60
Standard	Columns (no special hardware requir	ed)		
	Solvent Saver	3.0 x 250	5	880668-301
	Solvent Saver	3.0 x 150	5	883668-301
	Solvent Saver Plus	3.0 x 150	3.5	863668-301
	Solvent Saver Plus	3.0 x 100	3.5	864668-301
	Solvent Saver HT, 600 bar	3.0 x 100	1.8	828668-301
	Solvent Saver HT, 600 bar	3.0 x 50	1.8	827668-301
	Narrow Bore	2.1 x 150	5	883725-901
	Narrow Bore	2.1 x 50	5	861971-901
	Narrow Bore RR	2.1 x 150	3.5	863700-901
	Narrow Bore RR	2.1 x 100	3.5	861768-901
	Narrow Bore RR	2.1 x 50	3.5	861700-901
	Narrow Bore RRHT, 600 bar	2.1 x 100	1.8	828768-901
	Narrow Bore RRHT, 600 bar	2.1 x 50	1.8	827768-901
	MicroBore RR	1.0 x 150	3.5	863608-90
	MicroBore RR	1.0 x 50	3.5	865608-90
	MicroBore RR	1.0 x 30	3.5	861608-90
	MicroBore Guard, 3/pk	1.0 x 17	5	5185-5922
അ	Guard Cartridge, 4/pk	4.6 x 12.5	5	820950-928
ജ്ജ	Guard Cartridge, 4/pk	2.1 x 12.5	5	821125-928
2009	Guard Hardware Kit			820999-901
PrepHT C	artridge Columns (require endfittings	kit 820400-901)		
A	PrepHT Cartridge	21.2 x 250	7	878250-10
A	PrepHT Cartridge	21.2 x 150	7	878150-101
A	PrepHT Cartridge	21.2 x 150	5	868150-907
<u> </u>	PrepHT Cartridge	21.2 x 100	5	868100-901
A	PrepHT Cartridge	21.2 x 50	5	868050-90
A	PrepHT endfittings, 2/pk			820400-90
<u> </u>	PrepHT Guard Cartridge, 2/pk	17 x 7.5	5	820212-928
<u> </u>	Guard Cartridge Hardware			820444-90

Unless indicated, column pressure limit is 400 bar.



Novel Bidentate C18-C18 Bonding for Extend C-18 **Bonded Phase**

ZORBAX 80Å Extend-C18

- High efficiency and long life at high pH up to pH 11.5
- · Unique bidentate bonding and double endcapping provides high pH stability
- More efficiency and better peak shape than polymer-based columns
- Improve retention, resolution and peak shape of basic compounds
- High sensitivity for LC/MS separations of peptides

The Agilent ZORBAX Extend-C18 column uses a novel bidentate C18-C18 bonding technology to make it possible to develop high-resolution separations at high pH with a silica-based column. At high pH, non-charged basic compounds will not interact with the underlying silica. The result is high efficiency separations with superior peak shape and improved resolution. High pH separations are also the best choice for compounds that are more stable or more soluble in high pH solutions. Some of the mobile phase buffer options for high pH include triethylamine, pyrrolidine, glycine, borate and ammonium hydroxide. Ammonium hydroxide at pH 10.5 is an excellent mobile phase modifier for the LC/MS of peptides and small molecules with improved sensitivity compared with TFA containing mobile phase at low pH. The Extend-C18 column is stable from pH 2-11.5 with good peak shape for all types of compounds. Extend-C18 columns also provide an additional selectivity choice at low pH.

Column Specifica	ations					
Bonded Phase	Pore Size	Surface Area	Temp. Limits*	pH Range**	Endcapped	Carbon Load
ZORBAX Extend-C18	80Å	180 m ² /g	60°C	2.0-11.5	Double	12.5%

Specifications represent typical values only.

^{*}Temperature limits are 60°C up to pH 8, 40°C from pH 8-11.5.

^{**}Above pH 6 highest column stability for all silica based columns is obtained by reducing the operating temperature to 40°C or below and using lower buffer concentrations (0.01-0.02 M) or organic buffers.

Basic Antihistamines on Extend-C18 at High pH

ZORBAX Extend-C18 Column:

773450-902

4.6 x 150 mm, 5 μm

Mobile Phase:

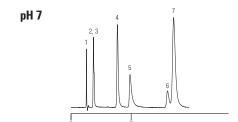
30% 20 mM Na₂HPO₄ 70% MeOH

30% 20 mM TEA 70% MeOH

Flow Rate: 1.0 mL/min Temperature: Ambient 254 nm Detector: Sample: Antihistamines

pH 11

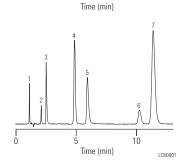
Pseudoephedrine and scopolamine are difficult to retain at low and mid pH. Pseudoephedrine is often analyzed by ion exchange methods. The Extend-C18 column retains these compounds in



1. Maleate

- 2. Scopolamine
- 3. Pseudoephedrine
- 4. Doxylamine
- 5. Chlorpheniramine
- 6. Triprolidine
- 7. Diphenhydramine

a noncharged form at high pH and improves resolution.



Long Life at High pH with Extend-C18

ZORBAX Extend-C18 Column:

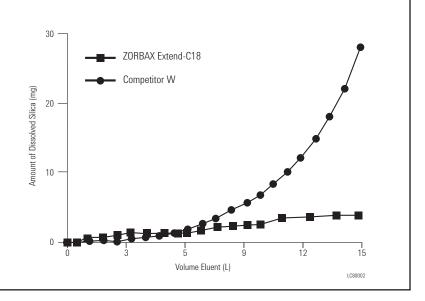
773450-902 4.6 x 150 mm, 5 μm

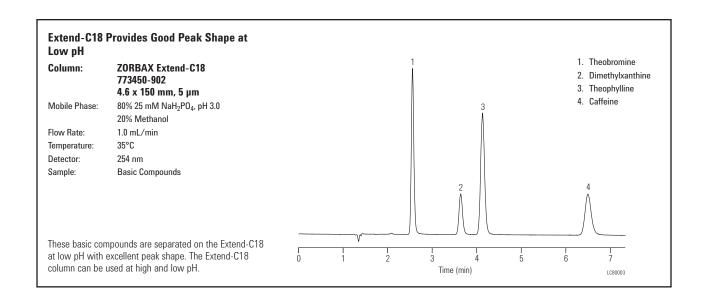
Mobile Phase: 20% Methanol

80% 0.1 M Carbonate Buffer, pH 10.0

Flow Rate: 1.0 mL/min Temperature: Ambient

At high pH, columns will fail due to silica dissolution. The example here shows extended lifetime of ZORBAX Extend-C18 at high pH in comparison to competitor W. This was measured by the amount of dissolved silica.





ZORBAX 80Å Extend-C18

Hardware Description	Size (mm)	Particle Size (µm)	Extend-C18 USP L1
Standard Columns (no special hardware r	equired)		
Analytical	4.6 x 250	5	770450-902
Analytical	4.6 x 150	5	773450-902
Analytical	4.6 x 50	5	746450-902
Rapid Resolution	4.6 x 150	3.5	763953-902
Rapid Resolution	4.6 x 100	3.5	764953-902
Rapid Resolution	4.6 x 75	3.5	766953-902
Rapid Resolution	4.6 x 50	3.5	735953-902
Rapid Resolution HT, 600 bar	4.6 x 100	1.8	728975-902
Rapid Resolution HT, 600 bar	4.6 x 50	1.8	727975-902
Rapid Resolution HT, 600 bar	4.6 x 30	1.8	724975-902
Rapid Resolution HT, 600 bar	4.6 x 20	1.8	726975-902
Solvent Saver	3.0 x 250	5	770450-302
Solvent Saver	3.0 x 150	5	773450-302
Solvent Saver Plus	3.0 x 150	3.5	763954-302
Solvent Saver Plus	3.0 x 100	3.5	764953-302
Solvent Saver Plus	3.0 x 50	3.5	735954-302

Unless indicated, column pressure limit is 400 bar.

ZORBAX 80Å Extend-C18

Hardwar	e Description	Size (mm)	Particle Size (μm)	Extend-C18 USP L1
Standard	Columns (no special hardware re	equired)		
	Solvent Saver RRHD, 1200 bar	3.0 x 100	1.8	758700-302
	Solvent Saver RRHD, 1200 bar	3.0 x 50	1.8	757700-302
	Solvent Saver HT, 600 bar	3.0 x 100	1.8	728975-302
	Solvent Saver HT, 600 bar	3.0 x 50	1.8	727975-302
	Solvent Saver HT, 600 bar	3.0 x 30	1.8	724975-30
	Solvent Saver HT, 600 bar	3.0 x 20	1.8	726975-30
	Narrow Bore	2.1 x 150	5	773700-90
	Narrow Bore	2.1 x 50	5	760450-90
	Narrow Bore RR	2.1 x 100	3.5	761753-90
	Narrow Bore RR	2.1 x 50	3.5	735700-90
	Narrow Bore RRHD, 1200 bar	2.1 x 150	1.8	759700-90
	Narrow Bore RRHD, 1200 bar	2.1 x 100	1.8	758700-90
	Narrow Bore RRHD, 1200 bar	2.1 x 50	1.8	757700-90
	Narrow Bore RRHT, 600 bar	2.1 x 100	1.8	728700-90
	Narrow Bore RRHT, 600 bar	2.1 x 50	1.8	727700-90
	Narrow Bore RRHT, 600 bar	2.1 x 30	1.8	724700-90
	Narrow Bore RRHT, 600 bar	2.1 x 20	1.8	726700-90
	MicroBore RR	1.0 x 150	3.5	763600-90
	MicroBore RR	1.0 x 50	3.5	765600-90
	MicroBore RR	1.0 x 30	3.5	761600-90
	MicroBore Guard, 3/pk	1.0 x 17	5	5185-5923
669	Guard Cartridge, 4/pk	4.6 x 12.5	5	820950-93
666	Guard Cartridge, 4/pk	2.1 x 12.5	5	821125-93
666	Guard Hardware Kit			820999-90
PrepHT C	artridge Columns (require endfitt	ings kit 820400)-901)	
A	PrepHT Cartridge	21.2 x 150	5	770150-90
A	PrepHT	21.2 x 100	5	770100-90
A	PrepHT	21.2 x 50	5	770050-90
<u> </u>	PrepHT endfittings, 2/pk			820400-90
<u> </u>	PrepHT Guard Cartridge, 2/pk	17 x 7.5	5	820212-93
A	Guard Cartridge Hardware		-	820444-90
4:11	Caara Gararago Harawaro			52011100

Unless indicated, column pressure limit is 400 bar.

ZORBAX Rx

- Recommended for alternate selectivity at low pH relative to Eclipse XDB-C18 and StableBond SB-C18; for higher temperature applications, StableBond is recommended
- Higher carbon load than SB-C18 columns (12% vs. 10%).
- High stability and good peak shape for low pH applications (up to pH 8)
- Manufactured using dimethyloctadecylsilane and non-endcapped
- Same product as SB-C8

Column Specific	ations					
Bonded Phase	Pore Size	Surface Area	Temp. Limits	pH Range*	Endcapped	Carbon Load
ZORBAX Rx-C18	80Å	180 m ² /g	60°C	2.0-8.0	No	12%
ZORBAX Rx-C8	80Å	180 m ² /g	80°C	1.0-8.0	No	5.5%

Specifications represent typical values only.

*At pH 6-9 highest column stability for all silica based columns is obtained by operating at temperatures <40°C and using lower buffer concentrations in the range of 0.01-0.02 M.



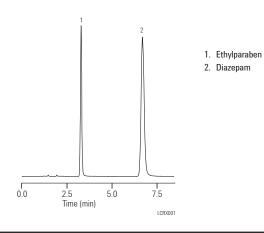
ZORBAX Rx-C18 Column:

880967-302 3.0 x 250 mm, 5 µm

Mobile Phase: 35% H₂0:65% MeOH

Flow Rate: 0.5 mL/min

An Rx-C18 column is used for this USP analysis of diazepam and the internal standard ethylparaben. The Solvent Saver 3.0 mm ID Rx-C18 column reduces solvent usage by 60% over what would be used if the analysis was done on a 4.6 x 250 mm column.



854

ZORBAX Rx

Hardware	Description	Size (mm)	Particle Size (µm)	Rx-C18 USP L1	Rx-C8 USP L7*
	Semi-Preparative	9.4 x 250	5	880967-202	880967-201
	Analytical	4.6 x 250	5	880967-902	880967-901
	Analytical	4.6 x 150	5	883967-902	883967-90
	Rapid Resolution	4.6 x 150	3.5	863967-902	
	Rapid Resolution	4.6 x 100	3.5	861967-902	
	Rapid Resolution	4.6 x 75	3.5	866967-902	
	Solvent Saver	3.0 x 250	5	880967-302	
	Solvent Saver	3.0 x 150	5	883967-302	
	Solvent Saver Plus	3.0 x 150	3.5	863967-302	
	Solvent Saver Plus	3.0 x 100	3.5	861967-302	
	Narrow Bore	2.1 x 150	5	883700-902	
	Narrow Bore RR	2.1 x 100	3.5	861767-902	
P	Guard Cartridge, 2/pk	9.4 x 15	7	820675-115	820675-115
2009	Guard Cartridge, 4/pk	4.6 x 12.5	5	820950-914	820950-913
œ	Guard Cartridge, 4/pk	2.1 x 12.5	5	821125-915	821125-91
P	Guard Hardware Kit	9.4 x 15		840140-901	840140-90
2009	Guard Hardware Kit			820999-901	820999-90
repHT Ca	rtridge Columns (require en	dfittings kit 82	(0400-901)		
A	PrepHT Cartridge	21.2 x 250	7	877967-102	877250-106
A	PrepHT Cartridge	21.2 x 150	7		877150-106
A	PrepHT Cartridge	21.2 x 150	5		870150-906
A	PrepHT Cartridge	21.2 x 100	5		870100-906
<u>A</u>	PrepHT Cartridge	21.2 x 50	5		870050-906
A	PrepHT Guard Cartridge, 2/p	k	5	820212-914	820212-915
<u> </u>	Guard Cartridge Hardware			820444-901	820444-90
A	PrepHT endfittings, 2/pk			820400-901	820400-901

^{*}Rx-C8 is the same product as SB-C8. For other sizes and configurations, see the ZORBAX StableBond section. Turn to pages 841–848.

Pursuit HPLC Columns

Beginning in drug discovery and drug metabolism, Pursuit columns are ideal for analyzing lead compounds and biological samples. The column's performance is due to the unique combination of advanced bonding chemistry and ultra-high purity silica. These factors combine to provide rapid separations with excellent first time resolution and symmetrical peaks for polar compounds, whether at pH 1.5 or 10. Additionally, the need for ion pairing agents such as TFA is often eliminated, thus maximizing the performance of single and parallel multi-channel LC/MS systems.

Culminating in QC, Pursuit is ideal for implementing dependable trouble-free analysis of raw materials and approved drugs. Rigorous control and validation of each step in the manufacturing process ensures column reproducibility. With Pursuit your laboratory can spend its energy on producing results.

Special selectivities such as Pursuit PFP (for very polar compounds) and Pursuit PAH (environmental) give you the extra selectivities you need for your most challenging applications.

Pursuit

For LC/MS and high throughput applications. Built on the larger 200Å pore size silica, high ligand density delivers up to 40% faster separations without sacrificing resolution. This is accomplished by optimizing mass transfer with the larger pore size.

Pursuit XRs

For performance in analytical R&D, QC and preparative applications. Combining high ligand density with a 100Å pore size, high surface area silica, Pursuit XRs columns are designed to increase productivity, as they offer maximum loadability, excellent stability and easy scalability while maintaining superior resolution.

Tips & Tools

More information is a click away. We have a variety of educational primers, application notes, maintenance guides, and literature available from Agilent for free.

To learn more, visit www.agilent.com/chem/OnlineLibrary

Pursuit XRs^{Ultra 2.8}

For the ultimate in speed and good resolution on any instrument, we designed the Pursuit $XRs^{Ultra~2.8}$ around an optimized 2.8 μ m particle and an advanced packing procedure. Now you can decrease your run time while maintaining resolution. Lower backpressure allows high flow rates to be used, and the 2.8 μ m particles of ultra-pure silica delivers 10-15% higher efficiency than 3 μ m columns.

Pursuit UPS^{2.4}

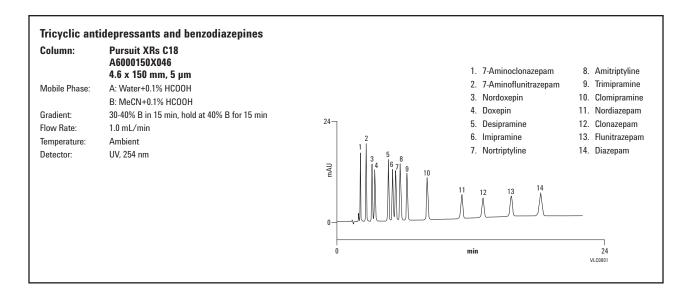
For maximum efficiency, particularly in high viscosity solvent separations. With an optimized 2.4 μ m particle, Pursuit UPS columns offer approximately 50% lower backpressure compared to sub-2 μ m columns, delivering higher speed and resolution without the need for ultra-high pressure equipment.

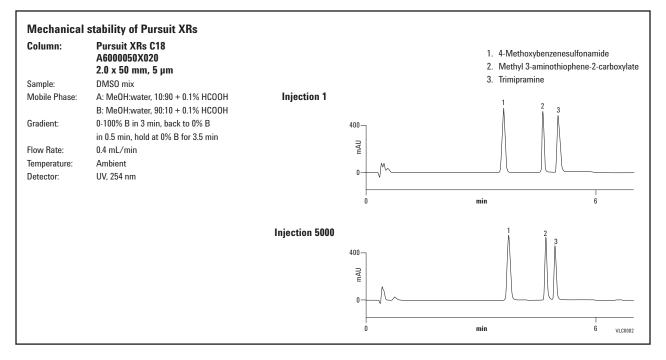
Pursuit UPS^{1.9}

Pursuit UPS $^{1.9}$ columns deliver sub-2 μ m efficiencies when sensitivity, resolution, and throughput are critical. These columns excel under the high pressures and fast gradients demanded by today's pharmaceutical industry, up to a pressure limit of 1000 bar.

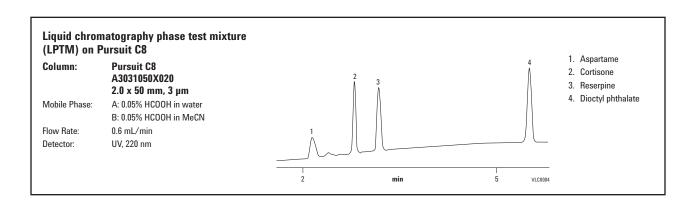
Column Specification	ons						
Bonded Phase	Pore Size	Surface Area	pH Range	Endcapped	Carbon Load	Pore Volume	Ligand Coverage
Pursuit C18	200Å	200 m ² /g	1.5-10	Yes	12.9%	1.1 mL/g	3.5 µmol/m ²
Pursuit C8	200Å	200 m ² /g	1.5-10	Yes	7.4%	1.1 mL/g	3.8 µmol/m ²
Pursuit Diphenyl	200Å	200 m ² /g	1.5-8.0	Yes	7.3%	1.1 mL/g	2.8 µmol/m ²
Pursuit PFP	200Å	200 m ² /g	1.5-10	Yes	6.3%	1.1 mL/g	$3.4~\mu mol/m^2$
Pursuit PAH	200Å	200 m ² /g	1.5-10	Yes		1.1 mL/g	
Pursuit XRs C18	100Å	440 m ² /g	1.5-10	Yes	22%	1.1 mL/g	2.9 μmol/m ²
Pursuit XRs C8	100Å	440 m ² /g	1.5-10	Yes	15%	1.1 mL/g	$3.7~\mu mol/m^2$
Pursuit XRs Diphenyl	100Å	440 m ² /g	1.5-8.0	Yes	14.6%	1.1 mL/g	2.6 µmol/m ²
Pursuit XRs Si	100Å	440 m ² /g	1.5-10	Yes		1.1 mL/g	
Pursuit XRs ^{Ultra 2.8} C18	100Å	440 m ² /g	1.5-10	Yes	23.2%	1.1 mL/g	3.2 μmol/m ²
Pursuit XRs ^{Ultra 2.8} C8	100Å	440 m ² /g	1.5-10	Yes	15%	1.1 mL/g	3.7 µmol/m ²
Pursuit XRs ^{Ultra} ^{2.8} Diphenyl	100Å	440 m ² /g	1.5-8.0	Yes	14.6%	1.1 mL/g	2.6 µmol/m ²
Pursuit UPS ^{2,4} C18	100Å	350 m ² /g	1.5-10	Yes	21%	0.9 mL/g	2.5 µmol/m ²
Pursuit UPS ^{1,9} C18	100Å	350 m ² /g	1.5-10	Yes	21%	0.9 mL/g	3.0 μmol/m ²

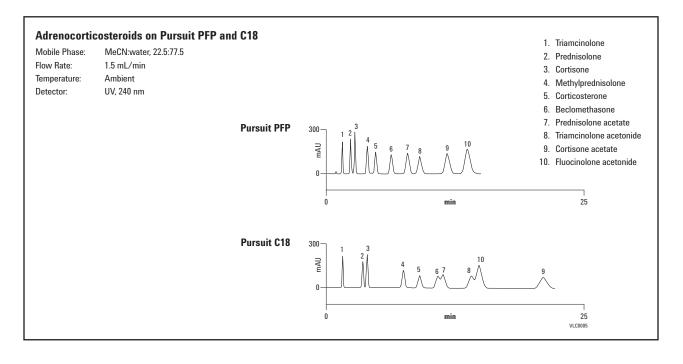
Specifications represent typical values only.





Antifungals Column: Pursuit XRs^{Ultra 2.8} Diphenyl 1. 4-Aminobenzoic acid 240,000-A7521050X020 2. Sorbic acid 2 x 50 mm, 2.8 µm 3. Benzoic acid Water+0.1% HCOOH:MeCN+0.1% Mobile Phase: 4. Salicylic acid 줔 HCOOH, 80:20 Flow Rate: 0.4 mL/min Temperature: Ambient UV, 254 nm Detector: VLC0003





Pursuit HPLC Columns

Size (mm)	Particle Size (μm)	Pursuit C18 USP L1	Pursuit C8 USP L7	Pursuit Diphenyl	Pursuit PFP	Pursuit PAH USP L1
50 x 250	10	A3002250X500	A3032250X500			
21.2 x 250	10	A3002250X212	A3032250X212			
21.2 x 150	10	A3002150X212				
21.2 x 250	5	A3000250X212			A3050250X212	
21.2 x 150	5	A3000150X212			A3050150X212	
21.2 x 100	5			A3040100X212		
10 x 250	10	A3002250X100	A3032250X100			
10 x 150	5	A3000150X100			A3050150X100	
10 x 250	5	A3000250X100	A3030250X100		A3050250X100	
4.6 x 250	10	A3002250X046	A3032250X046			
4.6 x 150	10	A3002150X046	A3032150X046			
4.6 x 100	10	A3002100X046	A3032100X046			
4.6 x 250	5	A3000250X046	A3030250X046	A3040250X046	A3050250X046	A7000250X046
4.6 x 150	5	A3000150X046	A3030150X046	A3040150X046	A3050150X046	A7000150X046
4.6 x 100	5	A3000100X046	A3030100X046	A3040100X046	A3050100X046	
4.6 x 50	5	A3000050X046	A3030150X046	A3040050X046	A3050050X046	
4.6 x 250	3	A3001250X046	A3031250X046	A3041250X046	A3051250X046	
4.6 x 150	3	A3001150X046	A3031150X046	A3041150X046	A3051150X046	
4.6 x 100	3	A3001100X046	A3031100X046	A3041100X046	A3051100X046	A7001100X046
4.6 x 50	3	A3001050X046		A3041050X046	A3051050X046	
4.6 x 30	3	A3001030X046				
4.0 x 250	5	A3000250X040				
4.0 x 125	5	A3000125X040				
3.9 x 300	10	A3002300X039				
3.9 x 300	5	A3000300X039				
3.9 x 150	5	A3000150X039				
3.0 x 250	5	A3000250X030		A3040250X030		
3.0 x 150	5	A3000150X030		A3040150X030	A3050150X030	
3.0 x 100	5	A3000100X030			A3050100X030	
3.0 x 250	3	A3001250X030				
3.0 x 150	3	A3001150X030		A3041150X030	A3051150X030	
3.0 x 100	3	A3001100X030		A3041100X030	A3051100X030	A7001100X030
3.0 x 50	3	A3001050X030		A3041050X030	A3051050X030	
2.0 x 250	5	A3000250X020				
2.0 x 150	5	A3000150X020	A3030150X020	A3040150X020		

(Continued)

860

Pursuit HPLC Columns

Size (mm)	Particle Size (μm)	Pursuit C18 USP L1	Pursuit C8 USP L7	Pursuit Diphenyl	Pursuit PFP	Pursuit PAH USP L1
2.0 x 100	5	A3000100X020	A3030100X020	A3040100X020	A3050100X020	
2.0 x 50	5	A3000050X020	A3030050X020	A3040050X020	A3050050X020	
2.0 x 30	5	A3000030X020		A3040030X020	A3050030X020	
2.0 x 20	5	A3000020X020			A3050020X020	
2.0 x 250	3	A3001250X020		A3041250X020		
2.0 x 200	3			A3041200X020		
2.0 x 150	3	A3001150X020	A3031150X020	A3041150X020	A3051150X020	
2.0 x 100	3	A3001100X020	A3031100X020	A3041100X020	A3051100X020	A7001100X020
2.0 x 50	3	A3001050X020	A3031050X020	A3041050X020	A3051050X020	
2.0 x 30	3	A3001030X020	A3031030X020	A3041030X020	A3051030X020	
2.0 x 20	3	A3001020X020		A3041020X020	A3051020X020	

Pursuit ChromSep Complete Cartridge Systems

Hardware	Size (mm)	Particle Size (µm)	Pursuit C18 USP L1	Pursuit C8 USP L7	Pursuit PAH USP L1
©	4.6 x 250	5	A3000250C046	A3030250C046	A7000250C046
©	4.6 x 250	3		A3031250C046	
©	4.6 x 150	5	A3000150C046	A3030150C046	A7000150C046
GS	4.6 x 100	5	A3000100C046	A3030100C046	
©	4.6 x 150	3	A3001150C046	A3031150C046	A7001150C046
©	4.6 x 100	3	A3001100C046	A3031100C046	A7001100C046
©	4.6 x 50	3	A3001050C046		
®	3.0 x 250	5	A3000250C030		
©	3.0 x 150	5	A3000150C030		
®	3.0 x 100	5	A3000100C030		A7000100C030
©	3.0 x 150	3	A3001150C030		
®	3.0 x 100	3	A3001100C030		
®	2.0 x 250	5	A3000250C020		
®	2.0 x 150	5	A3000150C020	A3030150C020	
®	2.0 x 100	5	A3000100C020		
G S	2.0 x 150	3	A3001150C020		
G S	2.0 x 100	3	A3001100C020		
©	2.0 x 50	3	A3001050C020		

Pursuit ChromSep Replacement Cartridges

Hardware	Size (mm)	Particle Size (µm)	Unit	Pursuit C18 USP L1	Pursuit C8 USP L7	Pursuit PAH USP L1
G S	4.6 x 250	5				A7000250R046
			3/pk			A7000250T046
G S	4.6 x 150	5		A3000150R046	A3030150R046	A7000150R046
			3/pk	A3000150T046	A3030150T046	A7000150T046
G S	4.6 x 150	3			A3031150R046	A7001150R046
			3/pk		A3031150T046	A7001150T046
G S	4.6 x 100	3				A7001100R046
			3/pk			A7001100T046
G S	4.6 x 50	3		A3001050R046		
			3/pk	A3001050T046		
CS	3.0 x 150	5		A3000150R030		
			3/pk	A3000150T030		
C S	3.0 x 100	5		A3000100R030		A7000100R030
			3/pk	A3000100T030		A7000100T030
©	3.0 x 150	3		A3001150R030		
			3/pk	A3001150T030		
G S	3.0 x 100	3		A3001100R030		A7001100R030
			3/pk	A3001100T030		A7001100T030
G S	2.0 x 50	3			A3031050R020	
			3/pk		A3031050T020	

Pursuit XRs HPLC Columns

Size (mm)	Particle Size (µm)	Pursuit XRs C18 USP L1	Pursuit XRs C8 USP L7	Pursuit XRs Diphenyl	Pursuit XRs Si USP L3
50.0 x 250	10	A6002250X500		A6002250X500	A6004250X500
30.0 x 250	5	A6000250X300			A6004250X300
30.0 x 150	5	A6000150X300		A6020150X300	
30.0 x 100	5	A6000100X300			
30.0 x 50	5	A6000050X300			
21.2 x 250	10	A6002250X212	A6012250X212		A6004250X212
21.2 x 250	5	A6000250X212		A6020250X212	
21.2 x 150	5	A6000150X212			
21.2 x 100	5	A6000100X212		A6020100X212	
21.2 x 50	5	A6000050X212			
21.2 x 30	5	A6000030X212			

(Continued)

Pursuit XRs HPLC Columns

(mm) S	Size (µm)	XRs C18 USP L1	XRs C8 USP L7	Pursuit XRs Diphenyl	XRs Si USP L3
10.0 x 250	10	A6002250X100			A6004250X100
10.0 x 250	5	A6000250X100		A6020250X100	
10.0 x 150	5	A6000150X100			
10.0 x 50	5	A6000050X100			
10.0 x 150	3			A6021150X100	
4.6 x 250	10	A6002250X046			A6004250X046
4.6 x 50	10	A6002050X046S			
4.6 x 250	5	A6000250X046	A6010250X046	A6020250X046	
4.6 x 150	5	A6000150X046	A6010150X046	A6020150X046	
4.6 x 100	5	A6000100X046	A6010100X046	A6020100X046	A6006100X046
4.6 x 50	5	A6000050X046		A6020050X046	A6006050X046
4.6 x 250	3	A6001250X046		A6021250X046	
4.6 x 150	3	A6001150X046	A6010150X046	A6021150X046	
4.6 x 100	3	A6001100X046	A6011100X046	A6021100X046	A6005100X046
4.6 x 50	3	A6001050X046	A6011050X046	A6021050X046	A6005050X046
4.6 x 30	3	A6001030X046		A6021030X046	
4.0 x 250	5	A6000250X040	A6010250X040		
4.0 x 150	5	A6000150X040	A6010150X040		
3.0 x 250	5	A6000250X030	A6010250X030	A6020250X030	
3.0 x 150	5	A6000150X030	A6010150X030	A6020150X030	
3.0 x 100	5	A6000100X030	A6010100X030	A6020100X030	
3.0 x 150	3	A6001150X030	A6011150X030	A6021150X030	
3.0 x 100	3	A6001100X030	A6011100X030	A6021100X030	
3.0 x 50	3	A6001050X030	A6011050X030	A6021050X030	
3.0 x 30	3	A6001030X030			
2.1 x 100	5				A6006100X021
2.0 x 250	5	A6000250X020		A6020250X020	
2.0 x 150	5	A6000150X020	A6010150X020	A6020150X020	
2.0 x 100	5	A6000100X020	A6010100X020		
2.0 x 50	5	A6000050X020	A6010050X020	A6020050X020	
2.0 x 30	5	A6000030X020			
2.0 x 250	3	A6001250X020		A6021250X020	
2.0 x 150	3	A6001150X020	A6011150X020	A6021150X020	
2.0 x 100	3	A6001100X020	A6011100X020	A6021100X020	
2.0 x 50	3	A6001050X020	A6011050X020	A6021050X020	A6005050X020
2.0 x 30	3			A6021030X020	
2.0 x 20	3	A6001020X020			
1.0 x 150	3	A6001150X010			
1.0 x 100	3	A6001100X010		A6021100X010	

Pursuit XRs^{Ultra 2.8} HPLC Columns

Size (mm)	Particle Size (µm)	Pursuit XRs ^{Ultra 2.8} C18	Pursuit XRs ^{Ultra 2.8} C8	Pursuit XRs ^{Ultra 2.8} Diphenyl
3.0 x 150	2.8	A7501150X030	A7511150X030	
3.0 x 100	2.8	A7501100X030		
2.0 x 150	2.8	A7501150X020		
2.0 x 100	2.8	A7501100X020	A7511100X020	A7521100X020
2.0 x 50	2.8	A7501050X020	A7511050X020	A7521050X020
2.0 x 30	2.8	A7501030X020	A7511030X020	A7521030X020

Pursuit UPS^{2.4} HPLC Columns

Size (mm)	Particle Size (μm)	Pursuit UPS ^{2.4}
3.0 x 100	2.4	A8100100X030H
3.0 x 50	2.4	A8100050X030H
2.0 x 100	2.4	A8100100X020H
2.0 x 50	2.4	A8100050X020H
2.0 x 30	2.4	A8100030X020H

Pursuit UPS^{1.9} HPLC Columns

Size (mm)	Particle Size (µm)	Pursuit UPS ^{1.9} C18	Pursuit UPS ^{1,9} Diphenyl
3.0 x 100	1.9	A8000100X030H	A8020100X030H
3.0 x 50	1.9	A8000050X030H	A8020050X030H
2.0 x 100	1.9	A8000100X020H	A8020100X020H
2.0 x 50	1.9	A8000050X020H	A8020050X020H
2.0 x 30	1.9	A8000030X020H	A8020030X020H

Tips & Tools

Agilent offers a variety of e-Seminars and on-site training to help you learn how to be a more effective chromatographer.

For more information, visit www.agilent.com/chem/education

Polaris HPLC Columns

In areas like drug discovery where target compounds are increasingly polar, it is critical to have a reverse phase column that performs well under aqueous conditions. Retention is critical, but cannot come with troublesome secondary interactions. Likewise, phase collapse and shifting retention times need to be avoided. The answer is our Polaris line of polar-modified columns.

From the collapse-resistant pore structure of our base silica, to the "wettability" engineered into the bonded phases, Polaris columns have been designed for high aqueous conditions. The combination of high phase density bonding, ultra pure silica, and silanol shielding leads to excellent peak shape among polar-modified columns.

As a family, Polaris offers a variety of polar modifications in both C18 and C8 chemistries.

Polaris C18-A

Polaris C18-A is the best starting place for separations where the benefits of polar-modified columns are desired. The polar modifications of C18-A help it avoid poor peak shape and retention issues in low organic conditions.

Polaris C8-A

Polaris C8-A offers an alternative selectivity to standard C8 phases and has a lower hydrophobicity than Polaris C18-A, making it ideal for polar samples, or faster overall analysis times.

Polaris C18-Ether

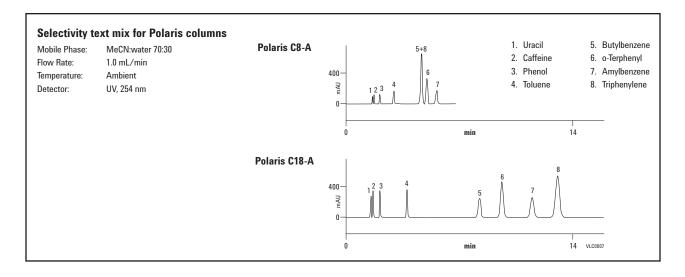
Polaris C18-Ether offers an alternative selectivity to Polaris C18-A and standard C18 phases, and typically delivers increased retention of polar compounds away from the void volume.

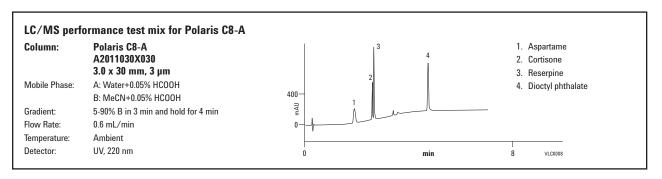
Polaris C8-Ether

Polaris C8-Ether offers an alternative selectivity to Polaris C8-A with particular utility for hydrogen bonding compounds.

Column Speci	ifications					
Bonded Phase	Pore Size	Surface Area	Carbon Load	Endcapped	Pore Volume	Ligand Coverage
Polaris C18-A	180Å	200 m ² /g	13.8%	Yes	1.1 cm ³ /g	3.9 µmol/m ²
Polaris C8-A	180Å	200 m ² /g	7.4%	Yes	1.1 cm ³ /g	4.8 µmol/m ²
Polaris C18-Ether	180Å	200 m ² /g	12.1%	Yes	1.1 cm ³ /g	3.3 µmol/m ²
Polaris C8-Ether	180Å	200 m ² /g	7.1%	Yes	1.1 cm ³ /g	4.5 µmol/m ²

Specifications represent typical values only.





866

Polaris HPLC Columns

Size (mm)	Particle Size (µm)	Polaris C18-A	Polaris C8-A	Polaris C18-Ether	Polaris C8-Ether	Polaris NH2	Polaris Si-A
50 x 250	10	A2002250X500					A2004250X500
30 x 100	5	A2000100X300					
21.2 x 250	10	A2002250X212					A2004250X212
21.2 x 250	5	A2000250X212	A2010250X212	A2020250X212	A2030250X212	A2013250X212	A2003250X212
21.2 x 150	5	A2000150X212					A2003150X046
21.2 x 100	5	A2000100X212					
21.2 x 50	5						A2003050X212
10 x 250	5	A2000250X100		A2020250X100	A2030250X100	A2013250X100	
10 x 50	3			A2021050X100			
4.6 x 250	10	A2002250X046					A2003250X046
4.6 x 250	5	A2000250X046	A2010250X046	A2020250X046	A2030250X046	A2013250X046	
4.6 x 200	5	A2000200X046					
4.6 x 150	5	A2000150X046	A2010150X046	A2020150X046	A2030150X046	A2013150X046	A2003150X046
4.6 x 100	5	A2000100X046	A2010100X046			A2013100X046	A2003100X046
4.6 x 50	5	A2000050X046		A2020050X046		A2013050X046	A2003050X046
4.6 x 30	5	A2000030X046					
4.6 x 250	3	A2001250X046		A2021250X046	A2031250X046	A2014250X046	A2005250X046
4.6 x 150	3	A2001150X046	A2011150X046			A2014150X046	A2005150X046
4.6 x 100	3	A2001100X046	A2011100X046			A2014100X046	A2005100X046
4.6 x 75	3	A2001075X046	A2011075X046				
4.6 x 50	3	A2001050X046		A2021050X046	A2031050X046	A2014050X046	A2005050X046
4.6 x 30	3	A2001030X046					
4.0 x 250	5	A2000250X040	A2010250X040	A2020250X040	A2030250X040	A2013250X040	A2003250X040
4.0 x 150	5	A2000150X040	A2010150X040	A2020150X040	A2030150X040	A2013150X040	A2003150X040
4.0 x 125	5	A2000125X040	A2010125X040	A2020125X040	A2030125X040	A2013125X040	A2003125X040
3.0 x 250	5	A2000250X030	A2010250X030	A2020250X030	A2030250X030	A2013250X030	A2005250X046
3.0 x 150	5	A2000150X030	A2010150X030	A2020150X030	A2030150X030	A2013150X030	A2003150X030
3.0 x 100	5	A2000100X030	A2010100X030	A2020100X030	A2030100X030	A2013100X030	A2003100X030
3.0 x 50	5	A2000050X030					A2003050X030
3.0 x 250	3	A2001250X030				A2014250X030	A2003250X030
3.0 x 200	3	A2001200X030		<u> </u>	<u> </u>	<u> </u>	<u> </u>
3.0 x 150	3	A2001150X030		A2021150X030		A2014150X030	A2005150X030
3.0 x 100	3	A2001100X030				A2014100X030	A2005100X030
3.0 x 50	3	A2001050X030		A2021050X030	A2031050X030	A2014050X030	A2005050X030
3.0 x 30	3	A2001030X030	A2011030X030				

(Continued)

Polaris HPLC Columns

Size (mm)	Particle Size (µm)	Polaris C18-A	Polaris C8-A	Polaris C18-Ether	Polaris C8-Ether	Polaris NH2	Polaris Si-A
2.0 x 250	5	A2000250X020		A2020250X020	A2030250X020	A2013250X020	A2003250X020
2.0 x 150	5	A2000150X020	A2010150X020	A2020150X020	A2030150X020	A2013150X020	A2003150X020
2.0 x 100	5	A2000100X020				A2013100X020	A2003100X020
2.0 x 50	5	A2000050X020	A2010050X020	A2020050X020	A2030050X020	A2013050X020	A2003050X020
2.0 x 30	5	A2000030X020				A2013030X020	A2003030X020
2.0 x 20	5	A2000020X020				A2013020X020	A2003020X020
2.0 x 250	3	A2001250X020	A2011250X020	A2021250X020	A2031250X020	A2014250X020	A2005250X020
2.0 x 150	3	A2001150X020	A2011150X020	A2021150X020	A2031150X020	A2014150X020	A2005150X020
2.0 x 100	3	A2001100X020		A2021100X020	A2031100X020	A2014100X020	A2005100X020
2.0 x 75	3			A2021075X020			
2.0 x 50	3	A2001050X020	A2011050X020	A2021050X020	A2031050X020	A2014050X020	A2005050X020
2.0 x 30	3	A2001030X020		A2021050X020		A2014030X020	A2005030X020
2.0 x 20	3	A2001020X020				A2014020X020	A2005020X020

Tips & Tools

To learn more about Agilent's complete portfolio of services, please visit www.agilent.com/chem/services

Polaris ChromSep Complete Cartridge Systems

Hardware	Size (mm)	Particle Size (µm)	Polaris C18-A
CS	4.6 x 250	5	A2000250C046
©	4.6 x 150	5	A2000150C046
©	4.6 x 100	5	A2000100C046
CS CS	4.6 x 250	3	A2001250C046
©	4.6 x 150	3	A2001150C046
©	3.0 x 250	5	A2000250C030
G S	3.0 x 100	5	A2000100C030
©	2.0 x 100	5	A2000100C020
G S	2.0 x 150	3	A2001150C020
©	2.0 x 100	3	A2001100C020
©	2.0 x 50	3	A2001050C020

Polaris ChromSep Replacement Cartridges

Hardware	Size (mm)	Particle Size (µm)	Unit	Polaris C18-A
©	4.6 x 250	5		A2000250R046
			3/pk	A2000250T046
G S	4.6 x 150	5		A2000150R046
			3/pk	A2000150T046
©	4.6 x 100	5		A2000100R046
			3/pk	A2000100T046
G S	4.6 x 150	3		A2001150R046
			3/pk	A2001150T046
©	4.6 x 100	3		A2001100R046
			3/pk	A2001100T046
G S	3.0 x 150	5		A2000150R030
			3/pk	A2000150T030
©	3.0 x 100	5		A2000100R030
			3/pk	A2000100T030
G S	3.0 x 100	3		A2001100R030
			3/pk	A2001100T030
G S	2.0 x 150	3		A2001150R020
			3/pk	A2001150T020
©	2.0 x 50	3		A2001050R020
			3/pk	A2001050T020

ZORBAX Original Reversed-Phase Columns

Agilent Original ZORBAX columns are made with Type A silica and are useful for many applications of acidic or neutral compounds. These columns have a higher activity level and are therefore useful for separating isomers (e.g. cis-trans, geometric) or other compounds where silanol activity enhances selectivity. These columns are used in many established methods.

ZORBAX Original Reversed Phase Columns

Hardware	Description	Size (mm)	Particle Size (µm)	ODS (C18) USP L1	C8 USP L7	Phenyl USP L11	CN USP L10	TMS USP L13
Standard Co	olumns (no special hardware r	equired)						
	Semi-Preparative	9.4 x 250	5	880952-202	880952-206			
	Analytical (Endcapped)	4.6 x 250	5	880952-702	880952-706	880952-712	884950-507	880952-710
	Analytical (Non-endcapped)	4.6 x 250	5	884950-543				
	Analytical	4.6 x 150	5	883952-702	883952-706	883952-712	884950-526	883952-710
	Solvent Saver	3.0 x 250	5	880952-302				
	Solvent Saver	3.0 x 150	5	883952-302				
Guard Colu	nns (hardware required)							
P	Guard Cartridge, 2/pk	9.4 x 15	7	820675-115	820675-115	820675-115	820675-124	
6669	Guard Cartridge, 4/pk	4.6 x 12.5	5	820950-902	820950-906	820950-912	820950-905	820950-924
Р	Guard Hardware Kit			840140-901	840140-901	840140-901	840140-901	840140-901
6000	Guard Hardware Kit			820999-901	820999-901	820999-901	820999-901	820999-901
PrepHT Car	tridge Columns (require endfitt	ings kit 820400-9	901)					
A	PrepHT Cartridge	21.2 x 250	7	877952-102	877952-106		877952-105	
A	PrepHT endfittings, 2/pk			820400-901	820400-901		820400-901	

Agilent TC-C18(2) and HC-C18(2)

TC-C18(2)

Agilent TC-C18(2) is the ideal choice for complex natural product extract samples, traditional medicines and environmental samples or any sample where you need to analyze mixtures of polar and non-polar compounds, including strong basic compounds.

- Lower carbon load 12%
- Ideal for polar compounds and gradient separations that start at low % organic or cover a wide organic range
- · Good choice for samples dissolved in water, or mostly water
- Use with most common mobile phases, including formic acid, acetic acid, trifluoroacetic acid
 (TFA) and phosphate buffers with acetonitrile and methanol as the organic modifiers
- Excellent performance from pH 2-8

HC-C18(2)

Agilent HC-C18(2) is a more retentive C18 with a higher carbon load. An excellent value alternative to other high carbon load columns, it also provides superior peak shape for basic compounds.

- Higher carbon load 17% provides greater retention for moderately polar and non-polar compounds
- Ideal for non-polar compounds and separations that start at mid-level % organic (at least greater than 10% organic)
- Good choice for industrial samples or samples dissolved in organic/mostly organic solvents
- Stable over a very wide pH range (2-9) for maximum flexibility

Column Specifications								
Bonded Phase	Pore Size	Surface Area	Temp. Limits	pH Range*	Endcapped	Carbon Load		
TC-C18 (2)	170Å	290 m ² /g	60°C	2.0-8.0	Yes	12%		
HC-C18 (2)	170Å	290 m ² /g	60°C	2.0-9.0	Yes	17%		

Specifications represent typical values only.

Agilent HC-C18(2) and TC-C18(2)

Description	Size (mm)	Particle Size (µm)	Part No.
Agilent HC-C18(2)	4.6 x 250	5	588905-902
Agilent HC-C18(2)	4.6 x 150	5	588915-902
Agilent TC-C18(2)	4.6 x 250	5	588925-902
Agilent TC-C18(2)	4.6 x 150	5	588935-902
Agilent HC-C18(2) guards, 2/pk	4.6 x 12.5	5	520518-904
Agilent TC-C18(2) guards, 2/pk	4.6 x 12.5	5	520518-905
Guard Hardware Kit			820999-901

Tips & Tools

Don't forget, we have special offers throughout the year.

To learn more, visit www.agilent.com/chem/specialoffers

872

Normal-Phase Columns

ZORBAX Normal-Phase Columns

For normal-phase chromatography, the Agilent ZORBAX product line offers a choice of bonded and non-bonded silica packings.

ZORBAX Rx-SIL

- Made from highly pure (>99.995%) porous silica microspheres (pore size is the space between the solid silica microparticles)
- Available in 1.8 and 5 µm particle sizes
- Stronger than other silica types
- Less acidic than ZORBAX-SIL, lower metal content
- Low acidity and low metal content make ZORBAX Rx-SIL ideal for normal-phase separation
 of polar compounds that exhibit poor peak symmetry on more acidic silica
- Useful for very hydrophilic compounds with high organic mobile phases in HILIC mode

ZORBAX Eclipse XDB-CN

- Made from highly pure Rx-SIL
- Excellent choice for normal-phase applications with basic compounds
- Equilibrates more rapidly than ZORBAX Rx-SIL and is used for many of the same normalphase applications

Pursuit XRs Silica is another choice for normal-phase chromatography. For more information, see page 862-863.


ZORBAX CN

- Cyanopropyldimethylsilane monolayer bonded to ZORBAX SIL
- Equilibrates more rapidly than ZORBAX SIL, and used for many of the same normal-phase
- Less prone to fouling and less water sensitive than silica

ZORBAX NH2

- Amino-propyl silane phase bonded to ZORBAX SIL
- Used for normal-phase and weak anion-exchange, and reversed-phase HPLC of polar compounds
- Vitamins A and D are separated in the normal-phase mode
- Carbohydrates and sugars are separated in the reversed-phase mode

Column Specifi	ications				
Bonded Phase	Pore Size	Surface Area	pH Range	Endcapped	Carbon Load
ZORBAX Rx-SIL	80Å	180 m ² /g	0-8.0	No	
ZORBAX Eclipse XDB-CN	80Å	180 m ² /g	2.0-8.0	Yes	4.3%
ZORBAX SIL	70Å	300 m ² /g	0-8.0	No	
ZORBAX CN	70Å	300 m ² /g	2.0-7.0	Yes	7%
ZORBAX NH ₂	70Å	300 m ² /g	2.0-7.0	Yes	4%



ZORBAX CN Column:

880952-705

4.6 x 250 mm, 5 µm

Mobile Phase: Primary: Heptane

Secondary: 2-Methoxyethanol/Isopropanol (50/50)

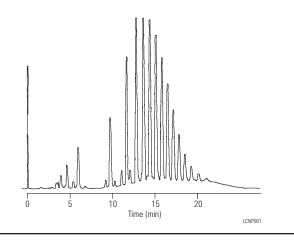
Flow Rate: 2 mL/min

2-20% Secondary in 10 min., Linear Hold at 20% Gradient:

50°C Temperature: Detector:

Sample: Octylphenoxy (polyethylene oxy)

Ethanol Surfactant (n= 10)



Normal-Phase Columns Based on ZORBAX Rx-SIL

Hardware	Description	Size (mm)	Particle Size (µm)	Rx-SIL USP L3	Eclipse XDB-CN USP L10
Standard Co	olumns (no special hardware required)				
	Semi-Prep	9.4 x 250	5	880975-201	
	Analytical	4.6 x 250	5	880975-901	990967-905
	Analytical	4.6 x 150	5	883975-901	993967-905*
	Rapid Resolution HT, 600 bar	4.6 x 100	1.8	828975-901	
	Rapid Resolution HT, 600 bar	4.6 x 50	1.8	827975-901	
	Rapid Resolution HT, 600 bar	3.0 x 100	1.8	828975-301	
	Rapid Resolution HT, 600 bar	3.0 x 50	1.8	827975-301	
	Narrow Bore	2.1 x 150	5	883700-901	993700-905*
	Rapid Resolution HT, 600 bar	2.1 x 100	1.8	828700-901	
	Rapid Resolution HT, 600 bar	2.1 x 50	1.8	827700-901	
Guard Colu	mns (hardware required)				
P	Guard Cartridge, 2/pk	9.4 x 15	5	820675-119	
2009	Guard Cartridges, 4/pk	4.6 x 12.5	5	820950-919	820950-935
6000	Guard Cartridge, 4/pk	2.1 x 12.5	5	821125-919	821125-935
P	Guard Hardware Kit	9.4 x 15	0	840140-901	
663 0	Guard Hardware Kit			820999-901	820999-901
PrepHT Car	tridge Columns (require endfittings kit 820400-901)				
A	PrepHT Cartridge	21.2 x 250	7	877250-101	
A	PrepHT Cartridge	21.2 x 250	7		
A	PrepHT endfittings, 2/pk			820400-901	
A	PrepHT Guard Cartridge, 2/pk	17 x 7.5	5	820212-919	
A	Guard Cartridge Hardware			820444-901	

^{*}These columns ship containing reversed-phase solvents. Flush with isopropanol before using normal-phase solvents. These columns can also be used in HILIC mode.

Normal-Phase Columns Based on ZORBAX Original SIL

Hardware	Description	Size (mm)	Particle Size (µm)	SIL USP L3	CN USP L10	NH2 USP L8	Carbohydrate Analysis
Standard C	columns (no special hardware	required)					
	Semi-Prep	9.4 x 250	5	880952-201	880952-205	880952-208	
	Analytical	4.6 x 250	5	880952-701	880952-705	880952-708	840300-908
	Analytical	4.6 x 150	5	883952-701	883952-705	883952-708	843300-908
	Narrow Bore	2.1 x 50	5			860700-708	
Guard Colu	ımns (hardware required)						
P	Guard Cartridge, 2/pk	9.4 x 15	5	820675-119	820675-111	820675-111	
2009	Guard Cartridges, 4/pk	4.6 x 12.5	5	820950-901	820950-905	820950-908	820950-908
660	Guard Cartridge, 4/pk	2.1 x 12.5	5				
Р	Guard Hardware Kit	9.4 x 15		840140-901	840140-901	840140-901	
അ	Guard Hardware Kit			820999-901	820999-901	820999-901	820888-901
PrepHT Car	rtridge Columns (require endfi	ttings kit 82040	0-901)				
A	PrepHT Cartridge	21.2 x 250	7	877952-101			
A	PrepHT Cartridge	21.2 x 250	7		877952-105	877952-108	
A	PrepHT endfittings, 2/pk			820400-901	820400-901	820400-901	
A	PrepHT Guard Cartridge, 2/pk	17 x 7.5	5				
A	Guard Cartridge Hardware						



ZORBAX HILIC Plus

- · HILIC column for good retention of small, polar analytes
- · Based on Eclipse Plus silica for excellent peak shape
- High sensitivity for LC/MS applications
- Recommended for EPA Method 1694

Agilent ZORBAX HILIC Plus columns are for use in hydrophilic interaction chromatography (HILIC) applications, which are typically used for the retention and resolution of small polar compounds. HILIC Plus columns are non-bonded silica columns based on the high performance silica used in ZORBAX Eclipse Plus columns. This silica provides excellent peak shape, critical for many polar, basic analytes. These columns ship prepared for use in HILIC mode — containing acetonitrile:water — in order to reduce the extensive equilibration typically required for HILIC separations. HILIC Plus columns are available in a 3.5 μ m particle size for high resolution and in 2.1 and 4.6 mm ID for compatibility with mass spectrometers or with standard UV detectors.

Column Specifications			
Bonded Phase	Pore Size	Surface Area	pH Range
Non-bonded silica	95Å	160 m ² /g	0-8.0

Specifications represent typical values only.

Tips & Tools

More information is a click away. We have a variety of educational primers, application notes, maintenance guides, and literature available from Agilent for free.

To learn more, visit www.agilent.com/chem/OnlineLibrary



Separation of Group 4 Analytes in EPA 1694 on ZORBAX HILIC Plus Column

ZORBAX HILIC Plus Column:

959793-901

2.1 x 100 mm, 3.5 μm

Mobile Phase: 90% Acetontrile:10% Water

Flow Rate: 0.25 mL/min

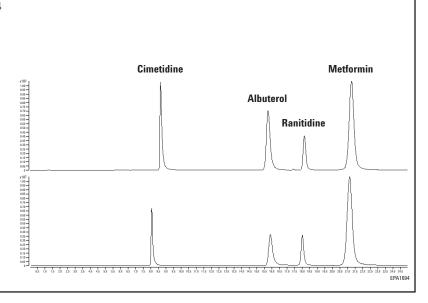
Gradient: Linear gradient to 55% acetonitrile

in 7 min

Held at 55%

25°C Temperature:

Duplicate runs for column USCJP0004; 10 min equilibration between two runs



ZORBAX HILIC Plus

Description	Size (mm)	Particle Size (µm)	Part No.
Analytical	4.6 x 100	3.5	959961-901
Analytical	4.6 x 50	3.5	959943-901
Narrow Bore	2.1 x 100	3.5	959793-901
Narrow Bore	2.1 x 50	3.5	959743-901

Ion Exchange Columns

ZORBAX Ion Exchange Columns — SAX and SCX

- ZORBAX SAX and 300SCX columns are based on rugged ZORBAX silica
- Stable from pH 2-7
- Provide high efficiency, rapid separations
- Compatible with organic mobile phase modifiers

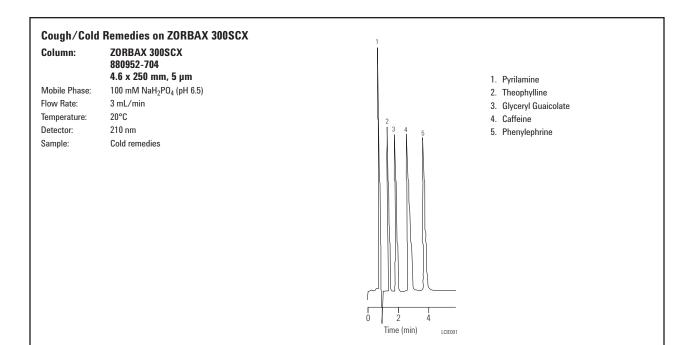
Agilent ZORBAX Strong Ion Exchange columns are available as both Strong Anion Exchange (SAX) and Strong Cation Exchange (300SCX) columns. Each column is packed with bonded, $5 \mu m$, spherical silica particles for optimum efficiency.

ZORBAX SAX packing has a permanently bonded quaternary amine. A trifunctional organo-silane reagent is used in producing this packing to maximize its stability with aqueous mobile phases. This column is ideal for separation of water-soluble compounds such as aromatic and aliphatic carboxylic acids and sulfonic acids.

ZORBAX SCX packing has 300Å pore size silica particles chemically bonded to an aromatic sulfonic acid group. This column is used for separations of basic, water-soluble compounds and bio-molecules.

Column Specif	ications				
Bonded Phase	Pore Size	Surface Area	pH Range	Functionality	Max Pressure
ZORBAX SAX	70Å	300 m ² /g	2.0-7.0	Quaternary amine	350 bar
ZORBAX 300SCX	300Å	50 m ² /g	2.0-7.0	Sulfonic acid	350 bar

Specifications represent typical values only.



ZORBAX Ion Exchange Columns - SAX and SCX

Description	Size (mm)	Particle Size (µm)	SAX	300SCX
Semi-preparative	9.4 x 250	5	880952-203	880952-204
Analytical	4.6 x 250	5	880952-703	880952-704
Analytical	4.6 x 150	5	883952-703	883952-704
Analytical	4.6 x 50	5		846952-704
Solvent Saver	3.0 x 50	5		860700-304
Narrow Bore	2.1 x 150	5		883700-704
Narrow Bore	2.1 x 50	5		860700-704
Guard Cartridge, 4/pk	4.6 x 12.5	6	820950-903	820950-904
Guard Hardware Kit			820888-901	820888-901

880

Hi-Plex HPLC Columns

- Preferred separation mechanism for the analysis of carbohydrates and oligosaccharides
- Matched to the USP definitions of media types L17, L19, L34 and L58
- Ideal for isocratic separations using water or dilute acid as the eluent

Hi-Plex columns are ion exchange or ligand exchange columns used predominantly for the separation of carbohydrates and organic acids. These columns are the preferred separation mechanism for the analysis of simple sugars, alcohols, oligosaccharides and organic acids in foodstuffs, but they can be used for the separation of other compounds as well.

The range comprises a 4% cross-linked resin for the analysis of oligosaccharides and an 8% cross-linked resin, with lower exclusion limit, for mono-, di- and tri-saccharide analysis. For carbohydrate and alcohol investigations, Hi-Plex columns use isocratic conditions with water as the eluent and temperature as the main variable for control of resolution. The exception is the Hi-Plex Na (Octo), which is used with sodium hydroxide eluents when pulsed amperometric detection (PAD) is employed.

Column Specifications			
Bonded Phase	Temperature Range	Flow Rate (mL/min)	Eluent
Hi-Plex Ca	80-90°C	0.6	Water
Hi-Plex Ca USP L19	80-90°C	0.3	Water
Hi-Plex Pb	70-90°C	0.6	Water
Hi-Plex H for carbohydrates	60-70°C	0.6	Water
Hi-Plex H for organic acids	40-60°C	0.6	Dilute Acid
Hi-Plex Ca (Duo)	80-90°C	0.6	Water
Hi-Plex K	80-90°C	0.6	Water
Hi-Plex Na (Octo)	80-90°C	0.6	Water, Sodium Hydroxide
Hi-Plex Na	80-90°C	0.3	Water

Hi-Plex Column Selection

USP methods specify the type of HPLC media and column dimensions which should be used for the analysis. The Hi-Plex product range has four materials that comply with USP definitions.

Media Type L17

Strong cation exchange resin consisting of sulfonated, cross-linked styrene-divinylbenzene copolymer in the hydrogen form, 7 to 11 µm in diameter — Hi-Plex H.

Media Type L19

Strong cation exchange resin consisting of sulfonated, cross-linked styrene-divinylbenzene copolymer in the calcium form, 9 µm in diameter - Hi-Plex Ca and Hi-Plex Ca (Duo).

Media Type L34

Strong cation exchange resin consisting of sulfonated, cross-linked styrene-divinylbenzene copolymer in the lead form, about 9 µm in diameter — Hi-Plex Pb.

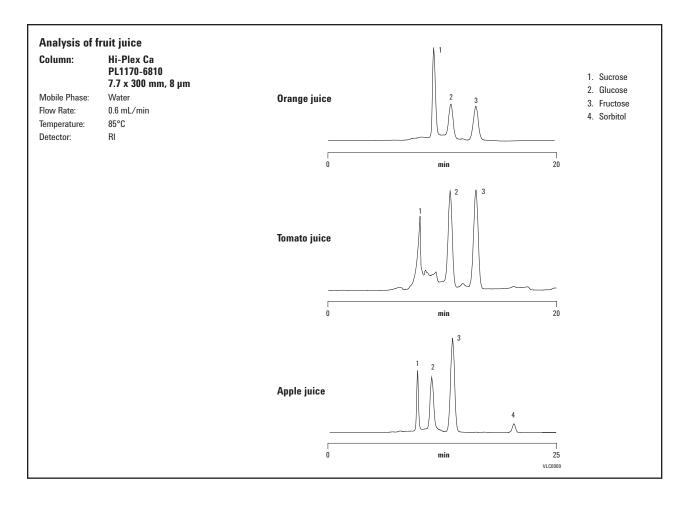
Media Type L58

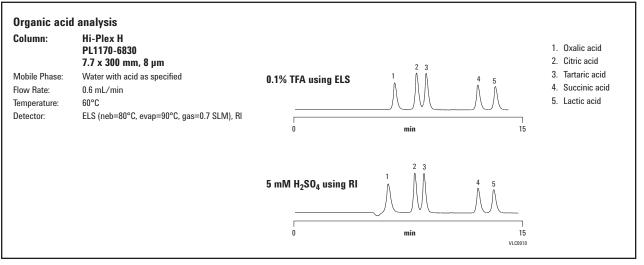
Strong cation exchange resin consisting of sulfonated, cross-linked styrene-divinylbenzene copolymer in the sodium form, 6 to 30 µm diameter – Hi-Plex Na and Hi-Plex Na (Octo).

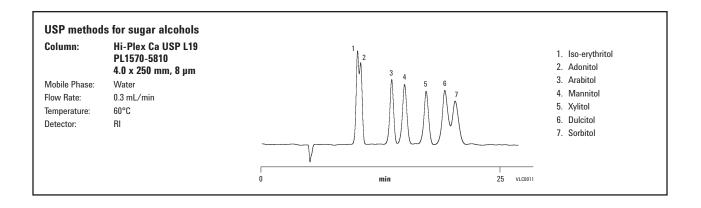
In addition to the standard column sizes, the media is also packed in specific column dimensions for different USP methods, including sugar alcohol analysis.

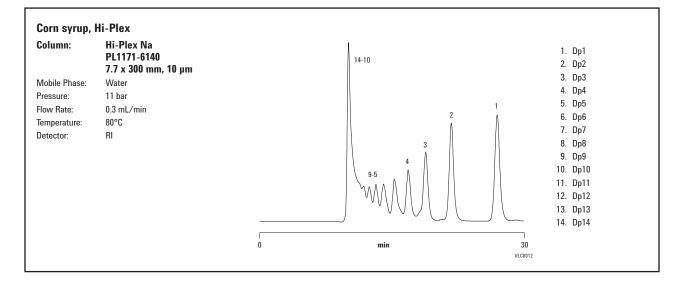
For some application areas there are several column options, and the choice of the most appropriate Hi-Plex media will depend on sample matrix and exact carbohydrate composition.

Hi-Plex Column Selection	
Application Area	Recommended Column
USP Methods Specifying L17 Media	Hi-Plex H
USP Methods Specifying L19 Media	Hi-Plex Ca and Hi-Plex Ca (Duo)
USP Methods Specifying L34 Media	Hi-Plex Pb
USP Methods Specifying L58 Media	Hi-Plex Na and Hi-Plex Na (Octo)
Mono- and Disaccharides	Hi-Plex Ca
	Hi-Plex Pb
	Hi-Plex H
	Hi-Plex Na (Octo)
Anomer Separations	Hi-Plex Ca
Organic Acids	Hi-Plex H
Alcohols	Hi-Plex Ca
	Hi-Plex K
	Hi-Plex H
	Hi-Plex Pb
Adulteration of Food and Beverages	Hi-Plex Ca and Hi-Plex Pb
Food Additives	Hi-Plex Ca and Hi-Plex Pb
Dairy Products	Hi-Plex Ca and Hi-Plex H
Sweetened Dairy Products	Hi-Plex Pb
Confectionery	Hi-Plex Ca and Hi-Plex Pb
Fruit Juice	Hi-Plex Ca
Wine	Hi-Plex H
Wood Pulp Hydrolysates (cellulose/hemi-cellulose)	Hi-Plex Pb
Fermentation Monitoring	Hi-Plex H
Oligosaccharides	Hi-Plex Na
Samples with High Salt Content (molasses)	Hi-Plex Na (Octo)
Oligosaccharides < Dp5 with Monosaccharides	Hi-Plex Ca (Duo)
Corn Syrups	Hi-Plex Na









Hi-Plex HPLC Columns

Description	Size (mm)	Particle Size (µm)	Crosslink Content (%)	Counter Ion	Part No.
-			· , ,		
Hi-Plex Ca USP L19	4.0 x 250	8	8	Ca ²⁺	PL1570-5810
Hi-Plex Ca (Duo)	6.5 x 300	8	8	Ca ²⁺	PL1F70-6850
Hi-Plex Ca	7.7 x 300	8	8	Ca ²⁺	PL1170-6810
Hi-Plex Pb USP L34	7.7 x 100	8	8	Pb ²⁺	PL1170-2820
Hi-Plex Pb	7.7 x 300	8	8	Pb ²⁺	PL1170-6820
Hi-Plex K	7.7 x 300	8	8	K+	PL1170-6860
Hi-Plex H	6.5 x 300	8	8	H+	PL1F70-6830
Hi-Plex H	7.7 x 300	8	8	H+	PL1170-6830
Hi-Plex H USP L17	7.7 x 100	8	8	H+	PL1170-2823
Hi-Plex Na	7.7 x 300	10	4	Na+	PL1171-6140
Hi-Plex Na (Octo)	7.7 x 300	8	8	Na+	PL1170-6840

Hi-Plex Guard Columns

			Crosslink		
Description	Size (mm)	Particle Size (µm)	Content (%)	Counter Ion	Part No.
Hi-Plex Ca	7.7 x 50	8	8	Ca ²⁺	PL1170-1810
Hi-Plex Ca (Duo)	7.7 x 50	8	8	Ca ²⁺	PL1170-1850
Hi-Plex Pb	7.7 x 50	8	8	Pb ²⁺	PL1170-1820
Hi-Plex K	7.7 x 50	8	8	K+	PL1170-1860
Hi-Plex H	7.7 x 50	8	8	H ⁺	PL1170-1830
Hi-Plex Na	7.7 x 50	10	4	Na+	PL1171-1140
Hi-Plex Na (Octo)	7.5 x 50	8	8	Na+	PL1170-1840

Hi-Plex Guard Cartridges, 2/pk

Description	Size (mm)	Particle Size (µm)	Crosslink Content (%)	Counter Ion	Part No.
Hi-Plex Ca	7.7 x 50	8	8	Ca ²⁺	PL1170-1810
Hi-Plex Ca	3.0 x 0.5	8	8	Ca ²⁺	PL1670-0810
Hi-Plex Ca (Duo)	3.0 x 0.5	8	8	Ca ²⁺	PL1670-0850
Hi-Plex Pb	3.0 x 0.5	8	8	Pb ²⁺	PL1670-0820
Hi-Plex K	3.0 x 0.5	8	8	K+	PL1670-0860
Hi-Plex H	3.0 x 0.5	8	8	H+	PL1670-0830
Hi-Plex Na	3.0 x 0.5	10	4	Na+	PL1671-0140
Hi-Plex Na (Octo)	3.0 x 0.5	8	8	Na+	PL1670-0840
Guard cartridge holder	for 5 x 3 mm cart	ridges			PL1310-0016



Kits for Analytical HPLC

ZORBAX Method Development Kits

Agilent offers a series of kits that allow for fast method development at an attractive price. Each kit contains 3 columns. Six new kits have been added and are recommended for use with the new Agilent Automated Method Development LC. Several of these kits contain Rapid Resolution HT (1.8 µm) columns in a variety of bonded phases for easy method optimization and several kits contain Rapid Resolution (3.5 µm) columns in the same variety of bonded phases. These kits contain some of the Eclipse Plus family of columns for excellent peak shape and optimum performance with a wide variety of compounds.

ZORBAX Method Development Kits Recommended for use with the Agilent Automated Method Development LC System

Description	Part No.
Rapid Resolution HT (RRHT) Selectivity Method Development Kit, 2.1 mm ID Includes 2.1 x 50 mm, 1.8 µm, 600 bar columns: one each Eclipse Plus C18, Eclipse Plus Phenyl-Hexyl and Bonus-RP	5190-1431
Rapid Resolution HT (RRHT) pH Method Development Kit, 2.1 mm ID Includes 2.1 x 50 mm, 1.8 µm, 600 bar columns: one each Eclipse Plus C18, SB-C18 and Extend-C18	5190-1432
Rapid Resolution HT (RRHT) Selectivity Method Development Kit, 4.6 mm ID Includes 4.6 x 50 mm, 1.8 µm, 600 bar columns: one each Eclipse Plus C18, Eclipse Plus Phenyl-Hexyl and Bonus-RP	5190-1433
Rapid Resolution HT (RRHT) pH Method Development Kit, 4.6 mm ID Includes 4.6 x 50 mm, 1.8 µm, 600 bar columns: one each Eclipse Plus C18, SB-C18 and Extend-C18	5190-1434
Rapid Resolution Selectivity Method Development Kit, 4.6 mm ID Includes 4.6 x 100 mm, 3.5 µm columns: one each Eclipse Plus C18, Eclipse Plus Phenyl-Hexyl and Bonus-RP	5190-1435
Rapid Resolution pH Method Development Kit, 4.6 mm ID Includes 4.6 x 100 mm, 3.5 µm columns: one each Eclipse Plus C18, SB-C18 and Extend-C18	5190-1436

ZORBAX Method Development Kits

Description	Part No.
StableBond Method Development Kit	5183-4624
Includes 4.6 x 150 mm, 5 μm columns; one each: SB-C18, SB-CN and SB-Phenyl phases	
Fast StableBond Method Development Kit	5183-4625
Includes 4.6 x 75 mm, 3.5 μm columns; one each: SB-C18, SB-CN and SB-Phenyl phases	
Eclipse XDB Method Development Kit	5183-4626
Includes 4.6 x 150 mm, 5 μm columns; one each: XDB-C18, XDB-C8, XDB-Phenyl phases	
Fast Eclipse XDB Method Development Kit	5183-4627
Includes 4.6 x 75 mm, 3.5 μm columns; one each: XDB-C18, XDB-C8 and XDB-Phenyl phases	
pH Method Development Kit	5185-5807
Includes 4.6 x 150 mm, 5 μm columns; one each: SB-C18, XDB-C18 and Extend-C18 phases	
Fast pH Method Development Kit	5185-5808
Includes 4.6 x 75 mm, 3.5 μm columns; one each: SB-C18, XDB-C18 and Extend-C18 phases	
Aqueous Method Development Kit	5185-5809
Includes 4.6 x 150 mm, 5 μm columns; one each: SB-Aq, Bonus RP and SB-C18	
Fast Aqueous Method Development Kit	5185-5810
Includes 4.6 x 75 mm, 3.5 μm columns; one each: SB-Aq, Bonus RP and SB-C18	

ZORBAX Cartridge Column Starter Kits

Hardwai	re Description	Part No.
•	ZORBAX C18 Kit	5183-2021
·	Includes one 4.6 x 150 mm, 5 μ m Eclipse XDB-C18 column; one 4.6 x 150 mm, 5 μ m StableBond C18 column; cartridge holder; mounting tool; replacement filter (2/pk); and open-end wrench	
AC	ZORBAX C8 Kit	5183-2022
	Includes one 4.6 x 150 mm, 5 µm Eclipse XDB-C8 column; one 4.6 x 150 mm, 5 µm StableBond C8 column; cartridge holder; mounting tool; replacement filter (2/pk); and open-end wrench	

ZORBAX Method Validation Kits

ZORBAX Method Validation Kits are supplied to customers who need the same HPLC column type (bonded phase, particle size, configuration) but from different manufacturing lots. To request columns from different lots, contact Agilent Technologies or your local Agilent Authorized Distributor using the following procedure:

- Request Validation Kits (columns from different lots) by using Part Number 899999-888
- Indicate the Part Number of the current column you are using
- Indicate the Lot Number of the current column you are using
- Indicate the number of additional columns needed from different lots (example: you have a current column and may need two additional lots)
- Please fax your request to (302) 993-5354 or email to cag_sales-na@agilent.com. You
 will receive a quote from your Customer Service Representative within 1-2 business days.
 Delivery for your custom column is usually 3 weeks or less from the time your order is
 placed, depending on lot availability.

Tips & Tools

Agilent offers a variety of e-Seminars and on-site training to help you learn how to be a more effective chromatographer.

For more information, visit www.agilent.com/chem/education



Custom HPLC Column Ordering

Columns not listed can be easily ordered using the following procedure:

- Request a Special Products Quotation (SPQ) using Part Number 899999-999
- Indicate column dimensions (example: 4.6 x 50 mm); bonded phase type (example: StableBond C3); particle size (example: 5 µm); and pore size (example: 80Å)
- Please fax your request to (302) 993-5354 or email to cag sales-na@agilent.com. You will receive a quote from your Customer Service Representative within 1-2 business days. Delivery for your custom column is usually 3 weeks or less from the time your order is placed, depending on lot availability.

Custom columns are priced with a minimal surcharge over the price of stocked columns.

Tips & Tools

Request custom LC columns online at www.agilent.com/chem/customlccol

AGILENT COLUMNS FOR SPECIAL HPLC APPLICATIONS

Reproducible results for UHPLC and high-throughput LC

No matter how many samples you have, or how complex they may be, you need to feel confident that you can achieve reproducible results without wasting valuable time testing different columns and configurations.

The following column families deliver industry-leading performance for specific measurement and purification challenges:

- ZORBAX Rapid Resolution High Definition (RRHD) Columns
- ZORBAX Rapid Resolution High Throughput (RRHT) Columns
- ZORBAX Solvent Saver Columns
- Chiral HPLC Columns
- Other Specialty HPLC Columns

Tips & Tools

Poroshell 120 columns are ideal for up to 600 bar for UHPLC and use up to 50% less pressure than sub 2 µm columns.

Turn to page 822.

UHPLC Columns

Agilent has UHPLC columns for systems with pressure limits up to 600 and 1200 bar to match all Agilent LC systems and for use on other UHPLCs. These columns provide the resolution and fast results expected for ultra high performance liquid chromatography.

- **ZORBAX Rapid Resolution High Throughput** 1.8 µm columns for up to 600 bar
- **ZORBAX Rapid Resolution High Definition** 1.8 µm columns for up to 1200 bar and the Agilent 1290 Infinity LC
- Agilent Poroshell 120 2.7 µm superficially porous columns for up to 600 bar Turn to page 822.
- Pursuit UPS 1.9 and 2.4 μm columns for up to 1000 bar UHPLCs Turn to page 864.

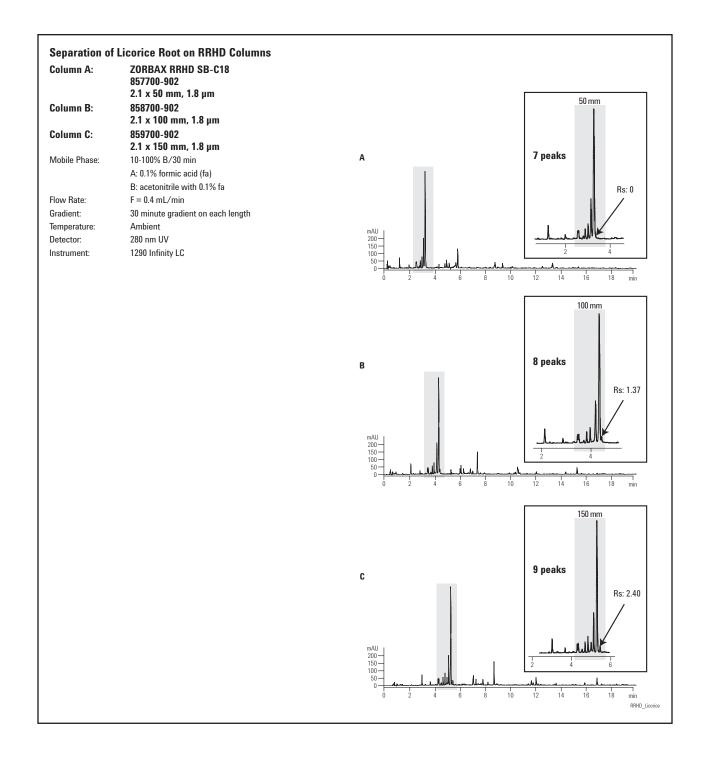
ZORBAX Rapid Resolution High Definition 1.8 µm

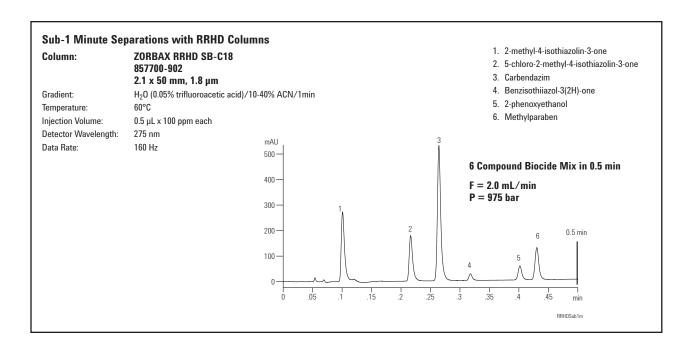
- High pressure (1200 bar) columns for optimum results with the 1290 Infinity LC or other UHPLC instruments
- 1.8 µm particles deliver maximum resolution for the most defined separations
- Available in ZORBAX Eclipse Plus C18 for superior peak shape and ZORBAX StableBond C18 for alternate selectivity and low pH stability
- Achieve the same selectivity on 3.5 and 5 µm ZORBAX columns with the same bonded phase for compatibility with any LC

ZORBAX Rapid Resolution High Definition (RRHD) columns are an expansion of the ZORBAX 1.8 µm particle column line. The new RRHD columns use improved packing processes to achieve stability up to 1200 bar for use with the Agilent 1290 Infinity LC or other UHPLC instruments. RRHD 1.8 µm columns are available in 50, 100 and 150 mm lengths for fast or high resolution truly high definition - separations of your most complex samples.

Column Specifications				
Bonded Phase	Pore Size	Surface Area	pH Range	Endcapped
ZORBAX Eclipse Plus C18	95Å	160 m ² /g	2.0-9.0	Yes
ZORBAX SB-C18	80Å	180 m ² /g	1.0-8.0*	No
ZORBAX SB-C8	80Å	180 m ² /g	1.8-8.0*	No

^{*}StableBond columns are designed for optimal use at low pH. At pH 6-8 highest column stability for all silica based columns is obtained by operating at temperatures <40°C and using lower buffer concentrations - 10-20 mM. For pH 6-8 select the Eclipse Plus C18 column.





Rapid Resolution HD Columns for High Pressure Use (Maximum Pressure: 1200 bar)

Description	Size (mm)	Particle Size (µm)	Eclipse Plus C18 USP L1	Eclipse Plus C8 USP L7	SB-C18 USP L1	SB-C8 USP L7	SB-CN USP L10	SB-Phenyl USP L11	Extend-C18 USP L1	Eclipse XDB-C18 USP L1
Solvent Saver RRHD, 1200 bar	3.0 x 150	1.8	959759-302	959759-306	859700-302	859700-306			759700-302	981759-302
Solvent Saver RRHD, 1200 bar	3.0 x 100	1.8	959758-302	959758-306	858700-302	858700-306	858700-305	858700-905	758700-302	981758-302
Solvent Saver RRHD, 1200 bar	3.0 x 50	1.8	959757-302	959757-306	857700-302	857700-306	857700-305	857700-312	757700-302	981757-302
Narrow Bore RRHD, 1200 bar	2.1 x 150	1.8	959759-902	959759-906	859700-902	859700-906	859700-905	859700-912	759700-902	981759-902
Narrow Bore RRHD, 1200 bar	2.1 x 100	1.8	959758-902	959758-906	858700-902	858700-906	858700-905	858700-912	758700-902	981758-902
Narrow Bore RRHD, 1200 bar	2.1 x 50	1.8	959757-902	959757-906	857700-902	857700-906	857700-905	857700-912	757700-902	981757-902



ZORBAX Rapid Resolution High Throughput 1.8 µm

- High pressure (600 bar) columns for ultra high speed or maximum resolution analyses with Rapid Resolution HT columns packed with totally porous, 1.8 µm packings
- \bullet Carefully engineered particles deliver maximum resolution at 25% less pressure than other sub- $2~\mu m$ materials
- Reduce analysis time by up to 95%
- Develop HPLC methods more quickly
- · Securely transfer conventional methods with over 140 RRHT column choices
- Analyze complex samples on shorter columns faster and maximize peak capacity
- Matching selectivity in 3.5, 5 and 7 μm particle sizes for complete method scalability
- Short (50 mm long and less) column can be used on some conventional LCs

Agilent ZORBAX Rapid Resolution HT (1.8 μ m) columns use a totally porous, 1.8 μ m particle to provide maximum resolution in fast, ultra-fast and high resolution analyses. You can reduce analysis time by up to 95% in comparison to 250 mm length columns. With more than 140 RRHT column choices, including the new high performance ZORBAX Eclipse Plus and many other ZORBAX column choices (Eclipse XDB, StableBond, Extend, Bonus-RP), methods can be developed quickly or securely transferred to a smaller particle size column with no loss in resolution. The small particle size provides double the efficiency of a 3.5 μ m column in the same column length, providing the highest efficiency and resolution possible. This permits the analysis of complex samples on shorter columns with the highest resolution and peak capacity. The 1.8 μ m Rapid Resolution HT columns take high-speed, high-resolution HPLC to a new level.

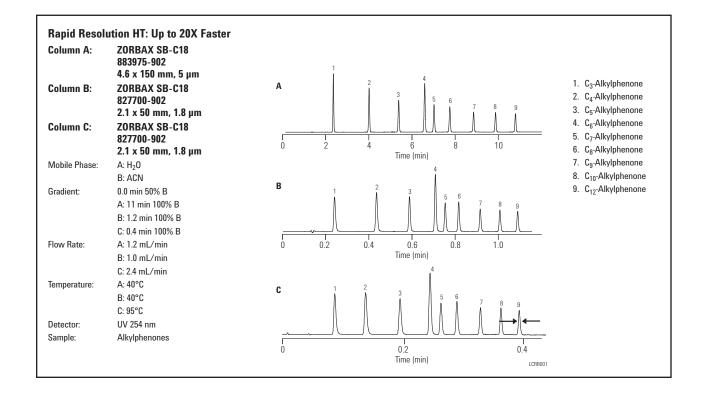
The 600 bar columns can be used with the Agilent 1200 Rapid Resolution LC up to this high pressure limit. In addition, the shorter columns can be used on many other LC's, including the Agilent 1200 and 1100 by using the RRHT-1100 conversion kits to maximize performance.

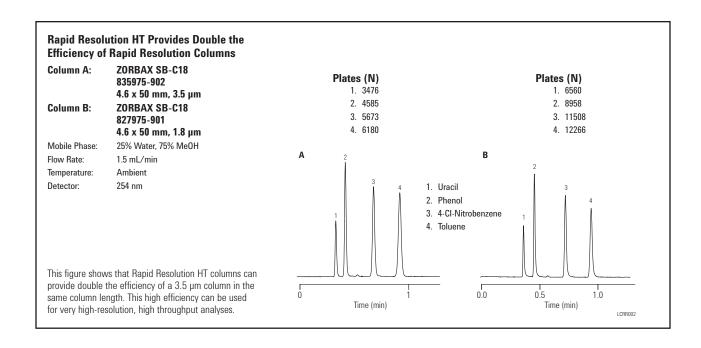
1100 Series Conversion Kits for Fast LC

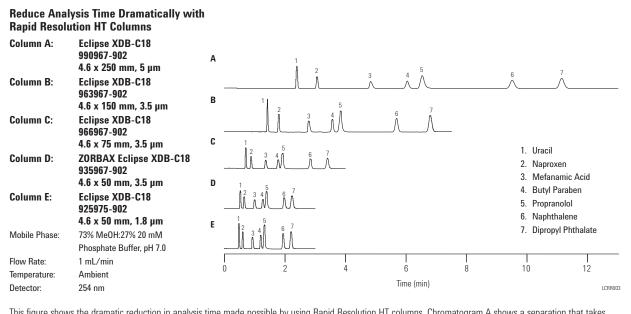
These kits make it easy to convert your Agilent 1100 system with a binary pump to a lowervolume system for RRHT LC columns. Each kit contains all capillaries, a flow cell, starter columns, and detailed instructions for system conversion. Note: you will still be able to use your converted 1100 for standard methods and columns.

1100 Series Conversion Kits for Fast LC

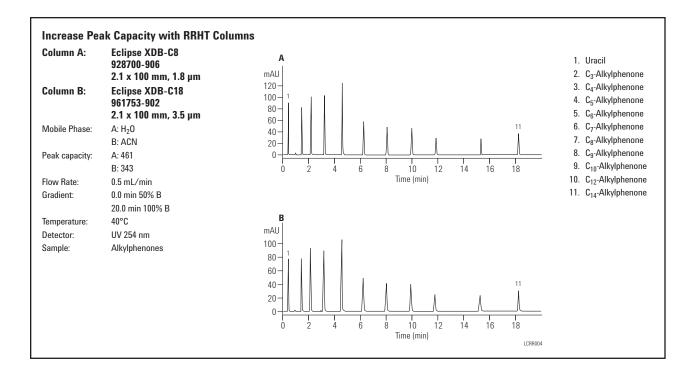
Kit Selection	Description	Part No.
For Variable Wavelength Detectors (VWD)	Columns: 4.6 x 50 mm, 1.8 µm (3) Flow Cell for VWD, 5 µL capillaries, µ-LC inline filter	5188-5323
For Diode Array Detectors (DAD & DAD SL) and Multiple Wavelength Detectors (MWD)	Columns: 4.6 x 50 mm, 1.8 μ m (2) Flow Cell for DAD, 5 μ L capillaries, μ -LC inline filter	5188-5324
For Diode Array Detector and Mass Spec	Columns: 2.1 x 50 mm, 1.8 µm (2) Flow Cell for DAD, 1.7 µL capillaries, ZDV union	5188-5328

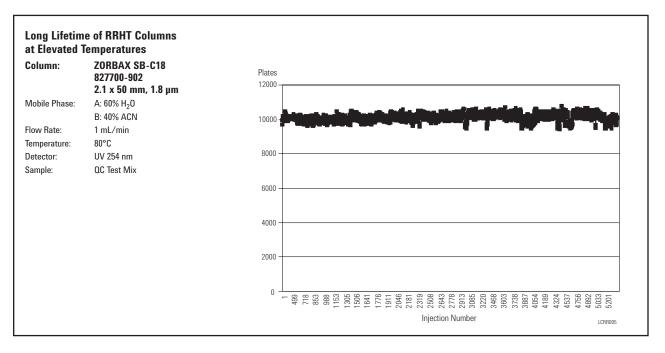






This figure shows the dramatic reduction in analysis time made possible by using Rapid Resolution HT columns. Chromatogram A shows a separation that takes 11.5 minutes on a 25 cm, 5 µm column. Rapid Resolution (3.5 µm) columns, shown in chromatogram B and C, reduce analysis time substantially, but with a slight compromise in resolution. The Rapid Resolution HT column reduces analysis time to 2.2 minutes, an 80% reduction, while still maintaining baseline resolution.





Rapid Resolution HT Columns for High Pressure Use (Maximum Pressure: 600 bar, 9000 psi)

Description	Size (mm)	Particle Size (µm)	Eclipse Plus C18 USP L1	Eclipse Plus C8 USP L7	Eclipse Plus Phenyl-Hexyl USP L11	Eclipse PAH USP L1	Eclipse XDB-C18 USP L1	Eclipse XDB-C8 USP L7	Extend-C18 USP L1
Rapid Resolution HT, 600 bar	4.6 x 150	1.8	959994-902						
Rapid Resolution HT, 600 bar	4.6 x 100	1.8	959964-902	959964-906	959964-912	959964-918	928975-902		728975-902
Rapid Resolution HT, 600 bar	4.6 x 75	1.8	959951-902						
Rapid Resolution HT, 600 bar	4.6 x 50	1.8	959941-902	959941-906	959941-912	959941-918	927975-902	927975-906	727975-902
Rapid Resolution HT, 600 bar	4.6 x 30	1.8	959931-902	959931-906	959931-912	959931-918	924975-902	924975-906	724975-902
Rapid Resolution HT, 600 bar	4.6 x 20	1.8					926975-902	926975-906	726975-902
Solvent Saver HT, 600 bar	3.0 x 100	1.8	959964-302	959964-306	959964-312		928975-302		728975-302
Solvent Saver HT, 600 bar	3.0 x 50	1.8	959941-302	959941-306	959941-312		927975-302	927975-306	727975-302
Solvent Saver HT, 600 bar	3.0 x 30	1.8					924975-302	924975-306	724975-302
Solvent Saver HT, 600 bar	3.0 x 20	1.8					926975-302	926975-306	726975-302
Narrow Bore RRHT, 600 bar	2.1 x 150	1.8	959794-902						
Narrow Bore RRHT, 600 bar	2.1 x 100	1.8	959764-902	959764-906	959764-912	959764-918	928700-902	928700-906	728700-902
Narrow Bore RRHT, 600 bar	2.1 x 50	1.8	959741-902	959741-906	959741-912	959741-918	927700-902	927700-906	727700-902
Narrow Bore RRHT, 600 bar	2.1 x 30	1.8	959731-902	959731-906	959731-912		924700-902	924700-906	724700-902
Narrow Bore RRHT, 600 bar	2.1 x 20	1.8					926700-902	926700-906	726700-902

Rapid Resolution HT Columns for High Pressure Use (Maximum Pressure: 600 bar, 9000 psi)

Description	Size (mm)	Particle Size (µm)	SB-C18 USP L1	SB-C8 USP L7	SB-Phenyl USP L11	SB-CN USP L10	SB-Aq	Rx-SIL USP L3	Bonus-RP USP L60
Rapid Resolution HT, 600 bar	4.6 x 150	1.8	829975-902	829975-906	829975-912	829975-905	829975-914		
Rapid Resolution HT, 600 bar	4.6 x 100	1.8	828975-902	828975-906	828975-912	828975-905	828975-914	828975-901	828668-901
Rapid Resolution HT, 600 bar	4.6 x 75	1.8		830975-906					830668-901
Rapid Resolution HT, 600 bar	4.6 x 50	1.8	827975-901	827975-906	827975-912	827975-905	827975-914	827975-901	827668-901
Rapid Resolution HT, 600 bar	4.6 x 30	1.8	824975-902	824975-906	824975-912	824975-905	824975-914		
Rapid Resolution HT, 600 bar	4.6 x 20	1.8	826975-902	826975-906					
Solvent Saver HT, 600 bar	3.0 x 150	1.8	829975-302	829975-306	829975-312	829975-305			
Solvent Saver HT, 600 bar	3.0 x 100	1.8	828975-302	828975-306	828975-312	828975-305	828975-314	828975-301	828668-301
Solvent Saver HT, 600 bar	3.0 x 50	1.8	827975-302	827975-306	827975-312	827975-305	827975-314	827975-301	827668-301
Solvent Saver HT, 600 bar	3.0 x 30	1.8	824975-302	824975-306		824975-305			
Solvent Saver HT, 600 bar	3.0 x 20	1.8	826975-302	826975-306					
Narrow Bore RRHT, 600 bar	2.1 x 150	1.8	820700-902	820700-906	820700-912	820700-905			
Narrow Bore RRHT, 600 bar	2.1 x 100	1.8	828700-902	828700-906	828700-912	828700-905	828700-914	828700-901	828768-901
Narrow Bore RRHT, 600 bar	2.1 x 50	1.8	827700-902	827700-906	827700-912	827700-905	827700-914	827700-901	827768-901
Narrow Bore RRHT, 600 bar	2.1 x 30	1.8	824700-902	824700-906	824700-912	824700-905	824700-914		
Narrow Bore RRHT, 600 bar	2.1 x 20	1.8	826700-902	826700-906					

Rapid Resolution HT Columns and Cartridges (Maximum Pressure: 400 bar, 6000 psi)

Hardware	Description	Size (mm)	Particle Size (µm)	Eclipse XDB-C18 USP L1	Eclipse XDB-C8 USP L7	SB-C18 USP L1	SB-C8 USP L7	Extend-C18 USP L1
	Rapid Resolution HT	4.6 x 50	1.8	922975-902	922975-906	922975-902	822975-906	722975-902
	Rapid Resolution HT, 3/pk	4.6 x 50	1.8	922975-932		922975-932		
	Narrow Bore RRHT	2.1 x 50	1.8	922700-902		922700-902		
	Narrow Bore RRHT, 3/pk	2.1 x 50	1.8	922700-932		922700-932		
Rapid Reso	lution HT Cartridges (require ha	dware kit 8205	55-901)					
RR	Rapid Resolution HT Cartridge	4.6 x 50	1.8	925975-902		825975-902		
RR	Rapid Resolution HT Cartridge, 3/pk	4.6 x 50	1.8	925975-932		825975-932		
RR	Rapid Resolution HT Cartridge	2.1 x 50	1.8	925700-902		825700-902		
RR	Rapid Resolution HT Cartridge, 3/pk	2.1 x 50	1.8	925700-932		825700-932		
RR	Rapid Resolution HT Cartridge	4.6 x 30	1.8	923975-902		823975-902		
RR	Rapid Resolution HT Cartridge, 3/pk	4.6 x 30	1.8	923975-932		823975-932		
RR	Rapid Resolution HT Cartridge	2.1 x 30	1.8	923700-902		823700-902		
RR	Rapid Resolution HT Cartridge, 3/pk	2.1 x 30	1.8	923700-932		823700-932		
RR	Rapid Resolution HT Cartridge	4.6 x 15	1.8	921975-902		821975-902		
RR	Rapid Resolution HT Cartridge, 3/pk	4.6 x 15	1.8	921975-932		821975-932		
RR	Rapid Resolution HT Cartridge	2.1 x 15	1.8	921700-902		821700-902		
RR	Rapid Resolution HT Cartridge, 3/pk	2.1 x 15	1.8	921700-932		821700-932		
RR	Hardware Kit for RR and RRHT C	artridges		820555-901		820555-901		

Other Specialty Columns

ZORBAX Carbohydrate Analysis Columns

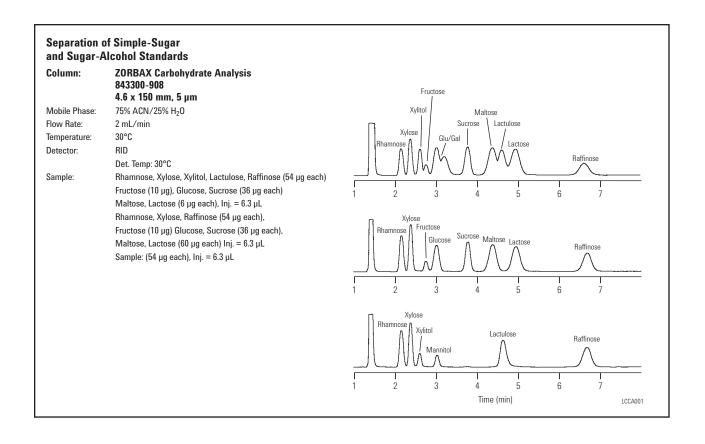
- Reproducible each lot of this application-specific aminopropyl column packing material is use-tested for specific monosaccharide and disaccharide separations
- Efficient uses ZORBAX porous silica microsphere technology; silica manufacturing, bonding and packing are all performed in Agilent's ISO 9001 facilities
- Flexible can handle high volume injections as much as 50 µL on a 4.6 x 150 mm column
- Recommended for use with refractive index detectors (RID)

Column Specifications										
Bonded Phase	Pore Size	Surface Area	pH Range	Endcapped	Carbon Load					
ZORBAX Carbohydrate	70Å	300 m ² /g	2.0-8.0	No	3.5%					

Specifications represent typical values only.

ZORBAX Carbohydrate Analysis Columns

Description	Size (mm)	Particle Size (µm)	Part No.
ZORBAX Carbohydrate Analysis column	4.6 x 250	5	840300-908
ZORBAX Carbohydrate Analysis column	4.6 x 150	5	843300-908
ZORBAX NH ₂ Guard Catridges, 4/pk	4.6 x 12.5	5	820950-908
Guard Hardware Kit			820999-901



Tips & Tools

Don't forget, we have special offers throughout the year.

To learn more, visit www.agilent.com/chem/specialoffers

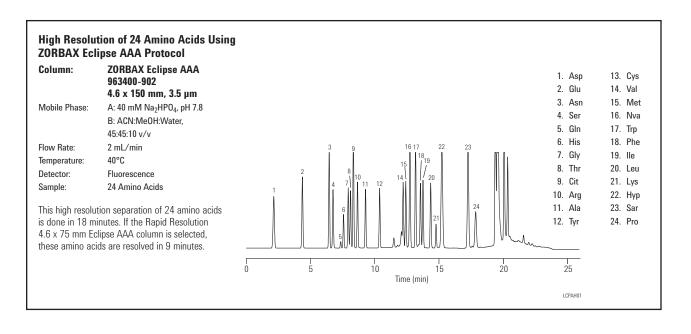
ZORBAX Eclipse Amino Acid Analysis (AAA) Columns

- High resolution and rapid analysis of 24 amino acids
- Tested for amino acid analysis
- Uses well-known OPA and FMOC precolumn derivatization chemistry
- Easily automated using a detailed online, derivatization protocol available for use with Agilent 1100/1200 autosampler

The Agilent ZORBAX Eclipse AAA high efficiency column rapidly separates amino acids following an updated and improved protocol. Total analysis from injection-to-injection can be achieved in as little as 14 min. (9 min. analysis time) on shorter, 7.5 cm length columns and 24 min. (18 min. analysis time) on the 15 cm column length. Exceptional sensitivity (5-50 pmol with DAD, FLD) and reliability are achieved using both OPA and FMOC derivatization chemistries in one fully automated procedure using the Agilent 1100/1200 HPLC instrument.

ZORBAX Eclipse Amino Acid Analysis (AAA) Columns

Hardware	Description	Size (mm)	Particle Size (μm)	Part No.
	Analytical routine sensitivity	4.6 x 150	5	993400-902
	Analytical routine sensitivity, high-resolution using FLD	4.6 x 150	3.5	963400-902
	Analytical routine sensitivity, high-throughput	4.6 x 75	3.5	966400-902
	Solvent Saver high sensitivity, high resolution	3.0 x 150	3.5	961400-302
2009	Guard Catridges, 4/pk	4.6 x 12.5	5	820950-931
200	Guard Hardware Kit			820999-901



Amino Acid Standards

Each amino acid standard contains the following amino acids:

- Glycine
- L-serine • L-alanine
- L-arginine

- L-cystine
- L-phenylalanine
- L-threonine • L-valine

- L-histidine • L-tyrosine
- L-glutamic acid
- L-lysine

- L-leucine
- L-proline
- L-aspartic acid

- L-methionine
- L-isoleucine

Amino Acid Standards, 10 x 1 mL ampoules*

Description	Part No.
1 nmol/µL	5061-3330
250 pmol/μL	5061-3331
100 pmol/μL	5061-3332
25 pmol/μL	5061-3333
10 pmol/μL	5061-3334
Amino acids supplement kit	5062-2478
Includes 1 g each of norvaline, sarcosine, asparagine, glutamine, tryptophan, and 4-hydroxyproline	

^{*}Consider shelf-life and buy limited quantities, P/N 5062-2478 ships as 1 g vials

Amino Acid Separations Reagents

Description	Part No.
OPA reagent, 10 mg/mL each in 0.4 M borate buffer o-phthalaldehyde (OPA) and 3-mercaptopropionic acid, 6 x 1 mL ampoules	5061-3335
FMOC reagent, 2.5 mg/mL in acetonitrile, 9-fluorenylmethylchloroformate, 1 mL, 10 ampoules	5061-3337
Borate buffer, 100 mL	5061-3339
DTDPA (Dithiodiproprionic) reagent, for analysis of cysteine, 5 g	5062-2479



ZORBAX Eclipse PAH

- High resolution separation of 16 PAHs in EPA Method 610
- Extensive range of particle sizes (1.8, 3.5 and 5 µm) and sizes for fast and high resolution separations
- Each batch of material is specifically tested with PAHs for maximum reproducibility under expected operating conditions
- Excellent performance using the high quality, improved silica of Eclipse Plus columns
- Good for applications requiring "shape selectivity" or the separation of geometric isomers

Agilent ZORBAX Eclipse PAH columns are recommended for the separation of polycyclic aromatic hydrocarbons. PAHs are considered priority pollutants and the analysis of these potentially carcinogenic compounds in water, soil and food is of major importance. Eclipse PAH columns separate all 16 PAHS in EPA method 610 quickly and with high resolution.

Column Specifications									
Bonded Phase	Pore Size	Surface Area	Temp. Limits	pH Range	Endcapped	Carbon Load			
ZORBAX Eclipse PAH	95Å	160 m ² /g	60°C	2.0-8.0	No	14%			

Specifications represent typical values only.

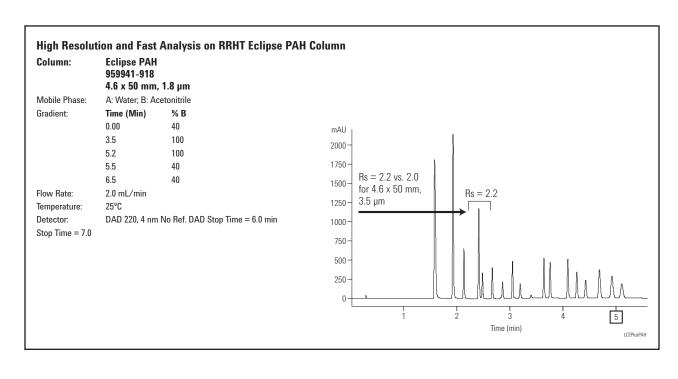
Tips & Tools

More information is a click away. We have a variety of educational primers, application notes, maintenance guides, and literature available from Agilent for free.

To learn more, visit www.agilent.com/chem/OnlineLibrary

ZORBAX Eclipse PAH

				Eclipse PAH
Hardware	Description	Size (mm)	Particle Size (µm)	USP L1
	Analytical	4.6 x 250	5	959990-918
	Analytical	4.6 x 150	5	959993-918
	Analytical	4.6 x 100	5	959996-918
	Rapid Resolution	4.6 x 150	3.5	959963-918
	Rapid Resolution	4.6 x 100	3.5	959961-918
	Rapid Resolution	4.6 x 50	3.5	959943-918
	Rapid Resolution HT, 600 bar	4.6 x 100	1.8	959964-918
	Rapid Resolution HT, 600 bar	4.6 x 50	1.8	959941-918
	Rapid Resolution HT, 600 bar	4.6 x 30	1.8	959931-918
	Solvent Saver	3.0 x 250	5	959990-318
	Narrow Bore	2.1 x 250	5	959790-918
	Narrow Bore	2.1 x 150	5	959701-918
	Narrow Bore RR	2.1 x 100	3.5	959793-918
	Narrow Bore RRHT, 600 bar	2.1 x 100	1.8	959764-918
	Narrow Bore RRHT, 600 bar	2.1 x 50	1.8	959741-918
6000	Guard Cartridges, 4/pk	4.6 x 12.5	5	820950-939
6000	Guard Cartridges, 4/pk	2.1 x 12.5	5	821125-939
660	Guard Hardware Kit			820999-901



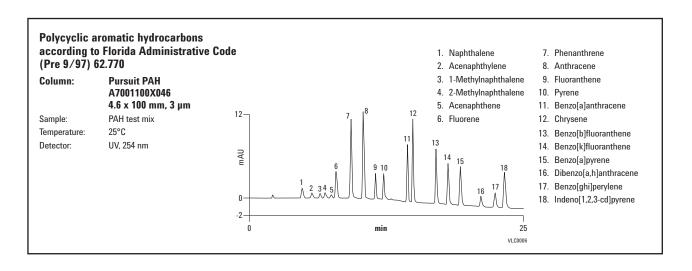
Pursuit PAH

- Fast analysis times for higher throughput
- Complete resolution of PAHs for easy integration
- Reproducible columns for rugged method development

Agilent Pursuit PAH columns are based on a specially tailored, polymerically bonded C18 phase designed for the complete resolution of polycyclic aromatic hydrocarbons (PAHs). Using the 100 x 4.6 mm Pursuit 3 µm PAH column, all 16 components of the PAH mixture defined by EPA Method 610 can be fully resolved in less than ten minutes. Separation of critical pairs is maintained, while run times are reduced by as much as a factor of two.

Pursuit PAH

Hardware	Dimensions	Particle Size (µm)	Part No.
	4.6 x 250	5	A7000250X046
	4.6 x 150	5	A7000150X046
	4.6 x 100	3	A7001100X046
	3.0 x 100	3	A7001100X030
	2.0 x 100	3	A7001100X020
Pursuit PAH Ch	romSep Complete Cartrid	ge Systems	
CS	4.6 x 250	5	A7000250C046
©	4.6 x 150	5	A7000150C046
G S	4.6 x 150	3	A7001150C046
©	4.6 x 100	3	A7001100C046
G S	3.0 x 100	5	A7000100C030





ZORBAX Solvent Saver

- Provide 60% reduction in mobile phase usage and waste generation compared to a 4.6 mm ID column
- Provide 2- to 3-fold signal-to-noise (S/N ratio) improvement
- Deliver optimal LC/MS performance at intermediate flow rates
- Can be used with most conventional LC instrument configurations without modification
- Solvent Saver columns are available in 1.8, 3.5 and 5 µm particle sizes

Agilent ZORBAX Solvent Saver columns have a 3.0 mm ID, which is ideal for reducing solvent usage by 50% compared to 4.6 mm ID columns. Also ideal for LC/MS, with a typical flow rate of 0.5 mL/min, these columns are compatible with almost all LC interfaces. Solvent Saver columns improve sensitivity 2 to 3 times over 4.6 mm ID columns and can be used with conventional HPLC instruments.

Solvent Saver Columns Provide up to 60% Reduction in Solvent Use and Waste

Column A: ZORBAX SB-C18

883975-902

4.6 x 150 mm, 5 µm

Column B: ZORBAX SB-C18

883975-302

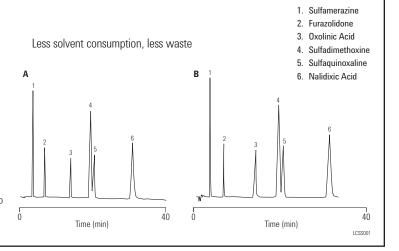
3.0 x 150 mm, 5 µm

Mobile Phase: 20% ACN:80% 0.2 M Na₂HPO₄

+ 0.1 M Citric Acid, pH 2.6

Temperature: Ambient
Sample: Antibacterials

This separation of antibacterials on 4.6 and 3.0 mm ID columns shows that solvent use is reduced by 50% simply by changing to a Solvent Saver column with no change in the chromatography, dramatically reducing the cost of analyses.



Solvent Saver Columns Increase Sensitivity

ZORBAX SB-C18 Column A:

863953-902

4.6 x 150 mm, 3.5 µm

ZORBAX SB-C18 Column B:

863954-302

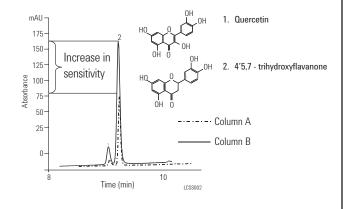
3.0 x 150 mm, 3.5 µm

25% Methanol: Mobile Phase:

75% 0.4% Formic Acid

Detector:

This figure shows sensitivity is increased 2-3 times with Solvent Saver columns compared to 4.6 mm ID columns when the same mass sample is injected. No change in the HPLC instrumentation is required to see the sensitivity improvements.



Solvent Saver Columns are Ideal for LC/MS

ZORBAX SB-C18 Column:

861954-302

3.0 x 100 mm, 3.5 µm

Mobile Phase: A: 70% Methanol+0.4% Formic Acid

B: 30% Water+0.4% Formic Acid

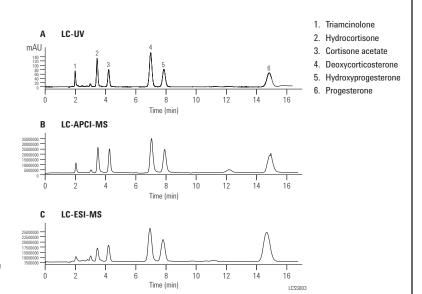
Flow Rate: 0.425 mL/min A: UV 254 nm Detector:

B: Positive Ion APCI

C: Positive Ion Electrospray

Sample: Steroids

Solvent Saver columns are ideal for LC/MS because the typical 0.5 mL/min flow rate allows samples to be evaluated and analyzed without changing columns when the MS interface is changed from electrospray to APCI.



ZORBAX Eclipse Plus

Description	Size (mm)	Particle Size (µm)	Eclipse Plus C18 USP L1	Eclipse Plus C8 USP L7	Eclipse Plus Phenyl-Hexyl USP L11	Eclipse PAH USP L1
Solvent Saver	3.0 x 250	5				959990-318
Solvent Saver	3.0 x 150	5	959993-302	959993-306		
Solvent Saver Plus	3.0 x 150	3.5	959963-302	959963-306	959963-312	
Solvent Saver Plus	3.0 x 100	3.5	959961-302	959961-306	959961-312	
Solvent Saver RRHD, 1200 bar	3.0 x 150	1.8	959759-302	959759-306		
Solvent Saver RRHD, 1200 bar	3.0 x 100	1.8	959758-302	959758-306		
Solvent Saver RRHD, 1200 bar	3.0 x 50	1.8	959757-302	959757-306		
Solvent Saver HT, 600 bar	3.0 x 100	1.8	959964-302	959964-306	959964-312	
Solvent Saver HT, 600 bar	3.0 x 50	1.8	959941-302	959941-306	959941-312	

ZORBAX 80Å Eclipse XDB

Description	Ci ()	Particle	Eclipse XDB-C18	Eclipse XDB-C8	Eclipse XDB-Phenyl	Eclipse XDB-CN
Description	Size (mm)	Size (µm)	USP L1	USP L7	USP L11	USP L10
Solvent Saver	3.0 x 250	5	990967-302	990967-306	990967-312	990967-305
Solvent Saver	3.0 x 150	5	993967-302	993967-306	993967-312	993967-905
Solvent Saver Plus	3.0 x 150	3.5	963954-302	963954-306	963954-305	963954-305
Solvent Saver Plus	3.0 x 100	3.5	961967-302	961967-306	961967-312	
Solvent Saver Plus	3.0 x 75	3.5	966954-302			
Solvent Saver RRHD, 1200 bar	3.0 x 150	1.8	981759-302			
Solvent Saver RRHD, 1200 bar	3.0 x 100	1.8	981758-302			
Solvent Saver RRHD, 1200 bar	3.0 x 50	1.8	981757-302			
Solvent Saver HT, 600 bar	3.0 x 100	1.8	928975-302	928975-306		
Solvent Saver HT, 600 bar	3.0 x 50	1.8	927975-302	927975-306		
Solvent Saver HT, 600 bar	3.0 x 30	1.8	924975-302	924975-306		
Solvent Saver HT, 600 bar	3.0 x 20	1.8	926975-302	926975-306		

ZORBAX 80Å StableBond

		Particle Size	SB-C18	SB-C8	SB-CN	SB-C3	SB-Phenyl	
Description	Size (mm)	(µm)	USP L1	USP L7	USP L10	USP L56	USP L11	SB-Aq
Solvent Saver	3.0 x 250	5	880975-302	880975-306	880975-305	880975-309	880975-312	880975-314
Solvent Saver	3.0 x 150	5	883975-302	883975-306	883975-305	883975-309	883975-312	883975-314
Solvent Saver Plus	3.0 x 150	3.5	863954-302	863954-306	863954-305	863954-309	863954-312	863954-314
Solvent Saver Plus	3.0 x 100	3.5	861954-302	861954-306	861954-305	861954-309	861954-312	861954-314
Solvent Saver Plus	3.0 x 75	3.5	866953-302					

(Continued)

ZORBAX 80Å StableBond

Description	Size (mm)	Particle Size (μm)	SB-C18 USP L1	SB-C8 USP L7	SB-CN USP L10	SB-C3 USP L56	SB-Phenyl USP L11	SB-Aq
Solvent Saver RRHD, 1200 bar	3.0 x 150	1.8	859700-302	859700-306				
Solvent Saver RRHD, 1200 bar	3.0 x 100	1.8	858700-302	858700-306	858700-305		858700-312	
Solvent Saver RRHD, 1200 bar	3.0 x 50	1.8	857700-302	857700-306	857700-305		857700-312	
Solvent Saver HT, 600 bar	3.0 x 150	1.8	829975-302	829975-306	829975-305		829975-312	
Solvent Saver HT, 600 bar	3.0 x 100	1.8	828975-302	828975-306	828975-305	828975-309	828975-312	828975-314
Solvent Saver HT, 600 bar	3.0 x 50	1.8	827975-302	827975-306	827975-305			
Solvent Saver HT, 600 bar	3.0 x 30	1.8	824975-302	824975-306	824975-305		827975-312	827975-314
Solvent Saver HT, 600 bar	3.0 x 20	1.8	826975-302	826975-306				

ZORBAX 300Å StableBond

Description	Size (mm)	Particle Size (µm)	300SB-C18 USP L1	300SB-C8 USP L7	300SB-CN USP L10	300SB-C3 USP L56
Solvent Saver Plus	3.0 x 150	3.5	863974-302	863974-306	863974-309	863974-309
Solvent Saver Plus	3.0 x 100	3.5		861973-306		
Solvent Saver Plus	3.0 x 75	3.5	866953-302			

ZORBAX 80Å Bonus-RP and Rx

Description	Size (mm)	Particle Size (µm)	Bonus-RP USP L60	Rx-C18 USP L1	Rx-C8 USP L7
Solvent Saver	3.0 x 250	5	880668-301	880967-302	880975-306
Solvent Saver	3.0 x 150	5	883668-301	883967-302	883975-306
Solvent Saver Plus	3.0 x 150	3.5	863668-301	863967-302	863954-306
Solvent Saver Plus	3.0 x 100	3.5	864668-301	861967-302	861954-306

ZORBAX 80Å Extend-C18

Description	Size (mm)	Particle Size (μm)	Extend-C18 USP L1
Solvent Saver	3.0 x 250	5	770450-302
Solvent Saver	3.0 x 150	5	773450-302
Solvent Saver Plus	3.0 x 150	3.5	763954-302
Solvent Saver Plus	3.0 x 100	3.5	764953-302
Solvent Saver Plus	3.0 x 50	3.5	735954-302



Chiral HPLC Columns

Ultron ES Chiral Columns

- Direct racemic separations without derivatization
- Use Ultron ES-OVM as the USP L57 choice and to separate enantiomers of acidic and basic pharmaceuticals, such as hexobarbital, ibuprofen, and profenamine
- Ultron ES-Pepsin Chiral columns are best suited to separate basic compounds that are difficult to separate with other chiral columns
- ES-OVM and ES-Pepsin columns contain 120Å, 5 μm silica particles bonded with an ovomucoid protein and pepsin protein, respectively
- Both types of chiral columns are usable with reversed-phase mobile phases such as acetonitrile or ethanol and phosphate buffer

Ultron ES Chiral columns are immobilized protein columns that feature numerous chiral recognition sites for enantiomeric separations of dozens of chiral compounds. They are engineered with two complementary protein-based chiral stationary phases, making them an excellent choice for the HPLC separation of enantiomers without derivatization — including a growing number of drug substances of interest.

Separation of Enantiomers of Fluoxetine

(Prozac)

Column: Ultron ES-OVM Chiral

702111651

4.6 x 150 mm, 5 μm

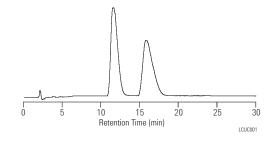
Mobile Phase: $25:75 \text{ (v/v)} \text{ EtOH/20 mM KH}_2\text{PO}_4$, pH 5.5

(adjusted with NaOH)

Temperature: Ambient
Detector: UV (225 nm)

Sample: Mixture Fluoxetine (Prozac) entantiomers

Courtesy of D. S. Risley and V. S. Sharp of Lilly Research Laboratories, Eli Lilly and Co.



Separation of Ethiazide (diuretic drug) on ULTRON ES-OVM Column

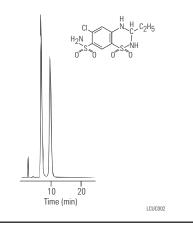
Ultron ES-OVM Chiral Column:

702111651

4.6 x 150 mm, 5 μm

Mobile Phase: 20 mM KH₂PO₄ (pH 4.6)

Flow Rate: 1 mL/min Temperature: 25°C Detector: 220 nm



Chiral Separation of Warfarin Enantiomers R and S Limit of Quantitation %RSD at 100 fg/mL

Column: **Ultron ES-OVM Chiral**

702111610 2.0 x 150 mm, 5 µm

Temperature: 30°C Injection Volume: 5 μL 10°C Autosampler

Temperature:

Needle Wash: Flush port (50:25:25 H₂O, IPA:MeOH:H₂O, 5 seconds)

83% $A = H_2O + 5mM$ Ammonium Formate Mobile Phase:

17% B = ACN

Flow Rate: 0.5 mL/min Stop time: 7.0 min

MS Conditions: Agilent 6410A Triple Quadrupole LC/MS/MS

with MultiMode Source

Ion Mode: ESI, Negative

Source Conditions

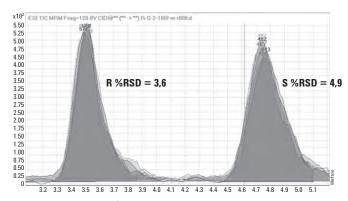
Capillary Voltage: 2000 V Drying Gas (nitrogen): 5 L/min Drying Gas Temperature: 300°C Nebulizer Gas (nitrogen): 40 psi Vaporizer: 200°C

Product Ion Scan

50-500 m/z Mass Range: 500 msec Scan Speed:

MRM acquisition (Q1 peak width = 1.2and 02 peak width = 0.70 amu)

1000V Delta EMV:



Counts vs. Acquisition Time

Ultron ES Chiral Columns

			ES-OVM	
Description	Size (mm)	Particle Size (µm)	USP L57	ES-Pepsin
Semi-Prep	10 x 150	5	722111723	
Analytical	4.6 x 250	10	724111653	
Analytical	4.6 x 150	5	702111651	822111651
Analytical, with Guard	4.6 x 150	5	702111651A	822111631A
Narrow Bore	2.0 x 150	5	702111610	
Guard Column	4.0 x 10	5	712111630	832111630

ChiraDex Chiral Columns

- For routine separation of enantiomers
- Available as ChiraDex cartridge columns
- \bullet Novel manufacturing process bonds $\beta\text{-cyclodextrin}$ to spherical 5 μm silica gel by means of a chemical spacer
- Enantiomeric separations have been achieved with ChiraDex using simple nonchiral solvent systems such as MeOH/water, MeOH/buffer, and ACN/TEAA

ChiraDex Chiral Columns

Hardware	Description	Size (mm)	Particle Size (µm)	Part No.
Ą¢.	Cartridge Column	4.0 x 250	5	79925CB-584
♠	Cartridge Holder, 5021-1845			5021-1845

Tips & Tools

Agilent offers a variety of e-Seminars and on-site training to help you learn how to be a more effective chromatographer.

For more information, visit www.agilent.com/chem/education



PREPARATIVE HPLC COLUMNS AND FLASH CHROMATOGRAPHY

Agilent provides a range of preparative columns for direct scale-up of analytical separations or preparative scale purification of organic compounds. Preparative LC columns are used when resolution is critical and high-efficiency columns are key. Column choices range from semi-prep to several inches in internal diameter for use on analytical and preparative HPLC systems.

Flash chromatography can be used to purify reaction products and isolate target compounds. This is a popular purification technique for fast results and high throughput with many samples. Flash columns have larger particle sizes and lower pressure than traditional HPLC columns. They are often disposable and very cost-effective. Corresponding flash systems are available for convenient use of flash cartridges.

Some choices shown in this section include the following:

- **ZORBAX PrepHT** ideal for analytical to preparative separations on ZORBAX phases where resolution is critical
- Agilent Prep cost-effective preparative separation choice and are available in 21.2, 30 and 50 mm ID sizes with matching scalar columns in either 5 or 10 µm particle sizes
- Dynamax Preparative use a modular design with dynamic axial compression to eliminate column voids and are available with cost-effective, high-capacity packing materials
- High Efficiency Purification range of Pursuit and Polaris HPLC materials for small molecule separations
- Load & Lock Preparative HPLC enable you to quickly and easily pack your own preparative high efficiency columns
- SuperFlash Purification maximum recovery of of high purity compounds every time
- Flash F75/F150 Cartridges designed for routine, quick purification of several grams or more of your target compounds

916



ZORBAX PrepHT

- Easy scale-up from analytical to preparative scale with ZORBAX phases
- Fast preparative separations, up to 2000 mg
- 5 to 7 µm particles for high efficiency and high yield
- Easy to install finger-tight connections seal up to 5000 psi/350 bar

High purity, high recovery and high throughput can be easily achieved with Agilent ZORBAX PrepHT columns. These are available in a variety of bonded phases — Eclipse XDB, StableBond, Bonus-RP, and Extend-C18 — for optimized resolution and loadability under any conditions.

ZORBAX PrepHT columns are packed with 5 and 7 μ m particle sizes for very high resolution. The high resolution allows high loadability, high yield, and high purity of compounds. The larger diameter columns and mechanically stronger ZORBAX particles allow for flow rates up to 100 mL/min, thus increasing throughput.

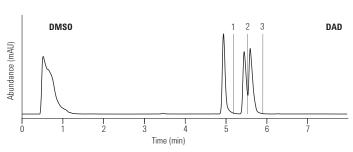
ZORBAX PrepHT columns are designed for rapid scale-up from analytical to preparative scale without losing resolution. For complex separations on larger columns (21.2 mm ID, 150 mm length and longer), Agilent has carefully chosen the 7 μ m particle size to achieve a balance between high efficiency and high loadability.

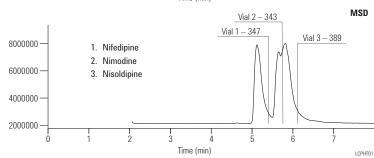
High Purity and High Recovery with ZORBAX PrepHT Columns

Sample:

Antianginal drugs

Mass-based fraction collection using ZORBAX SB-C18 column shows high purity and high recovery of each compound (Application Note publication number 5988-7113EN). The separation of the three antianginal drugs was successfully done in a single run with high recovery and >90% purity. Separations up to 2000 mg are possible depending on the complexity of separation.





Amount Nifedipin [mg] Amount Nifmodipin [mg] Amount Nifsoldipin [mg]

Fraction 1	18.90	0.11	0.16	Purity Nifedipin	98.6%
Fraction 2	0.29	17.66	0.77	Purity Nifmodipin	94.4%
Fraction 3	0.49	1.66	18.36	Purity Nifsoldipin	89.5%
Recovery [mg]	19.68	19.43	19.29		
Recovery [%]	101.3	102.0	101.9		

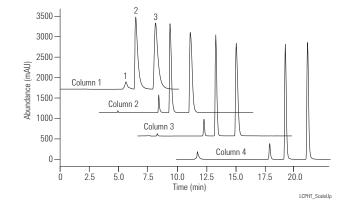
ZORBAX PrepHT columns are designed for rapid scale-up from analytical to preparative scale without losing resolution. For complex separations for larger columns (21.2 mm ID and higher, 150 mm length and higher), Agilent has carefully chosen the 7 μ m particle size to achieve a balance between high efficiency and high loadability.

Scale-Up from Analytical to Prep ZORBAX SB-C18 Columns Using the Same Pump

Column	Size	Flow (mL/min)	Injection (μL)	Detector Cell	Part No.
Column 1	50 x 150 mm	100	2200	0.3 mm quartz	Custom Column
Column 2	21.2 x 150 mm	18	400	0.3 mm quartz	877150-102
Column 3	9.4 x 150 mm	3.5	80	0.3 mm quartz	883975-202
Column 4	4.6 x 150 mm	0.85	2.0	3 mm SST	883975-902

Using the same 1100 pump, a scale-up from 4.6 mm to 50 mm ID was possible without any loss of resolution. This increases throughput by reducing the time required for redeveloping and adjusting the method.

Scale-Up to PrepHT



- 1. Theobromine
- 2. Theophylline 3. Caffeine

ZORBAX PrepHT 80ÅStableBond (require hardware 820400-901)

Hardware	Description	Size (mm)	Particle Size (μm)	SB-C18 USP L1	SB-C8 USP L7	SB-Aq	SB-CN USP L10	SB-Phenyl USP L11
P	PrepHT Cartridge	21.2 x 250	7	877250-102	877250-106	877250-114	877250-105	877250-112
A	PrepHT Cartridge	21.2 x 150	7	877150-102	877150-106	877150-114		
A	PrepHT Cartridge	21.2 x 150	5	870150-902	870150-906	870150-914		
A	PrepHT Cartridge	21.2 x 100	5	870100-902	870100-906	870100-914		
A	PrepHT Cartridge	21.2 x 50	5	870050-902	870050-906	870050-914		
A	PrepHT Guard Cartridge, 2/pk	17 x 7.5	5	820212-920	820212-915	820212-933	820212-933	820212-915

ZORBAX PrepHT 300ÅStableBond (require hardware 820400-901)

Hardware	Description	Size (mm)	Particle Size (µm)	300SB-C18 USP L1	300SB-C8 USP L7	300SB-C3 USP L56	300SB-CN USP L10
P	PrepHT Cartridge	21.2 x 250	7	897250-102	897250-106	897250-109	897250-105
A	PrepHT Cartridge	21.2 x 150	7	897150-102	897150-106	897150-109	
A	PrepHT Cartridge	21.2 x 150	5	895150-902	895150-906	895150-909	
	PrepHT Cartridge	21.2 x 100	5	895100-902	895100-906	895100-909	
A	PrepHT Cartridge	21.2 x 50	5	895050-902	895050-906	895050-909	
<u></u>	PrepHT Guard Cartridge, 2/pk	17 x 7.5	5	820212-921	820212-918	820212-924	820212-924
	Guard Cartridge Hardware			820444-901	820444-901	820444-901	820444-901
	Includes guard column end fitting, polymeric seal, and seal insertion tool (seal holder and seal pusher)						
	PrepHT endfittings, 2/pk			820400-901	820400-901	820400-901	820400-901

ZORBAX PrepHT Original (require hardware 820400-901)

Hardware	Description	Size (mm)	Particle Size (µm)	ODS (C18) USP L1	C8 USP L7	CN USP L10	NH2 USP L8	SIL USP L3
A	PrepHT Cartridge	21.2 x 250	7	877952-102	877952-106	877952-105	877952-108	877952-101
	PrepHT endfittings, 2/pk			820400-901	820400-901	820400-901	820400-901	820400-901

ZORBAX PrepHT Eclipse XDB (require hardware 820400-901)

Hardware	Description	Size (mm)	Particle Size (µm)	Eclipse XDB-C18 USP L1	Eclipse XDB-C8 USP L7
A	PrepHT Cartridge	21.2 x 250	7	977250-102	977250-106
A	PrepHT Cartridge	21.2 x 150	7	977150-102	977150-106
A	PrepHT Cartridge	21.2 x 150	5	970150-902	970150-906
A	PrepHT Cartridge	21.2 x 100	5	970100-902	970100-906
A	PrepHT Cartridge	21.2 x 50	5	970050-902	970050-906
A	PrepHT Guard Cartridge, 2/pk	17 x 7.5	5	820212-925	820212-926
	Guard Cartridge Hardware			820444-901	820444-901
	Includes guard column end fitting, polymeric seal, and seal ins	sertion tool (seal holde	er and seal pusher)		
	PrepHT endfittings, 2/pk			820400-901	820400-901

ZORBAX PrepHT Bonus-RP and Extend-C18 (require hardware 820400-901)

Hardware	Description	Size (mm)	Particle Size (μm)	Bonus-RP USP L60	Extend-C18 USP L1
A	PrepHT Cartridge	21.2 x 250	7	878250-101	
A	PrepHT Cartridge	21.2 x 150	7	878150-101	
A	PrepHT Cartridge	21.2 x 150	5	868150-901	770150-902
A	PrepHT Cartridge	21.2 x 100	5	868100-901	770100-902
A	PrepHT Cartridge	21.2 x 50	5	868050-901	770050-902
A	PrepHT Guard Cartridge, 2/pk	17 x 7.5	5	820212-928	820212-930
	Guard Cartridge Hardware Includes guard column end fitting, polymeric seal, and seal ins	ertion tool (seal hold	er and seal pusher)	820444-901	820444-901
	PrepHT endfittings, 2/pk			820400-901	820400-901

ZORBAX PrepHT Rx-SIL (require hardware 820400-901)

	B	0: / \	Particle Size	Rx-SIL	Rx-C18
Hardware	Description	Size (mm)	(µm)	USP L3	USP L1
A	PrepHT Cartridge	21.2 x 250	7	877250-101	
A	PrepHT Cartridge	21.2 x 250	7		877967-102
<u> </u>	PrepHT Guard Cartridge, 2/pk	17 x 7.5	5	820212-919	820212-914
	Guard Cartridge Hardware			820444-901	820444-901
	Includes guard column end fitting, polymeric seal, and seal inser				
	PrepHT endfittings, 2/pk			820400-901	820400-901

ZORBAX PrepHT Accessories

Hardware	Description	Part No.
<u> </u>	Guard Cartridge Hardware	820444-901
A	PrepHT endfittings, 2/pk	820400-901
A	Replacement Seals	820385-901

Agilent Prep LC Columns

- High loadability for maximum sample purification
- Easy scalability from 4.6 up to 50 mm ID for rapid method development
- High throughput 21.2 mm ID cartridges for fast purification
- Exceptional column stability and loadability up to pH 10

Agilent Prep LC columns are designed for high loadability to purify milligram to gram quantities of products. Preparative sized columns are available in 21.2, 30, and 50 mm internal diameters with lengths ranging from 50-250 mm. Columns are available in 5 and 10 μm particle sizes with very high efficiency in every dimension. These column choices accommodate almost every preparative sample.

Agilent Prep 21.2 mm ID columns are available with Agilent's Preparative Cartridge Hardware. This reliable cartridge hardware makes it simple to use columns with different lengths to increase sample load. Guard columns are easily integrated onto these columns, providing superior protection of the analysis column. Analytical size 4.6 mm ID scalar columns are available for method development and optimization prior to scaling up to larger columns. Bulk material is also available.

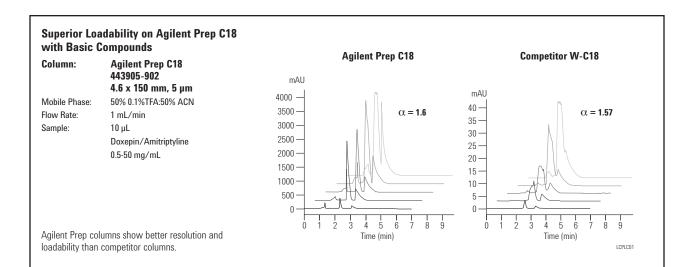
Agilent Prep columns are available in a C18 bonded phase suitable for purification of a wide variety of non-polar and polar compounds. Unbonded silica columns are also available.

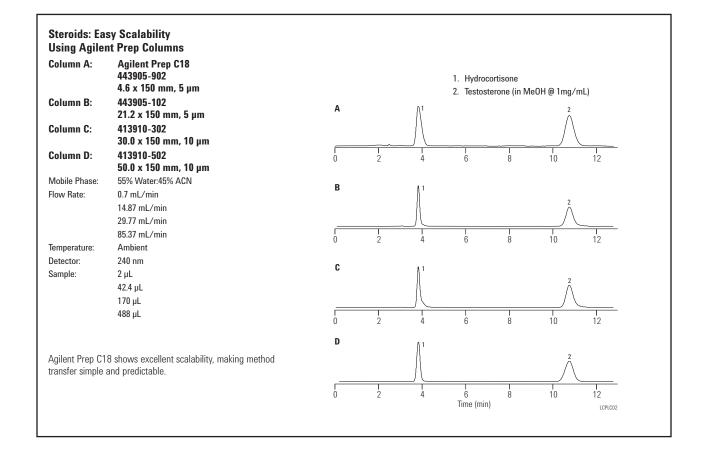
Column Specifications								
Bonded Phase	Pore Size	Surface Area	Temp. Limits	pH Range	Endcapped	Carbon Load		
C18	100Å	400 m ² /g	60°C*	2.0-10.0	Single	24%		
Silica	100Å	400 m ² /g	**	1.0-8.0	N/A	N/A		

Specifications represent typical values only.

^{*}Temperature limits are 60°C up to pH 8, 40°C from pH 8-10.

^{**}Temperature limits for bare silica are determined by the pH of the mobile phase.





Agilent Prep LC Columns

Hardwa	re Description	Size (mm)	Particle Size (µm)	C18	Silica
Standard	l Columns (no spec	ial hardware req	juired)		
	Scalar	4.6 x 250	10	440910-902	440910-901
	Scalar	4.6 x 150	10	443910-902	443910-901
	Scalar	4.6 x 100	10	449910-902	
	Scalar	4.6 x 250	5	440905-902	440905-901
	Scalar	4.6 x 150	5	443905-902	443905-901
	Scalar	4.6 x 100	5	449905-902	449905-901
	Scalar	4.6 x 50	5	446905-902	446905-901
PrepHT (Cartridge Columns (require endfittin	ıgs kit 820400-901)*		
A	PrepHT	21.2 x 250	10	410910-102	410910-101
A	PrepHT	21.2 x 150	10	413910-102	413910-101
A	PrepHT	21.2 x 50	10	446910-102	
A	PrepHT	21.2 x 150	5	443905-102	443905-101
A	PrepHT	21.2 x 100	5	449905-102	449905-101
A	PrepHT	21.2 x 50	5	446905-102	446905-101
A	PrepHT endfitting	s, 2/pk		820400-901	820400-901
Standard	l Columns (no spec	ial hardware req	juired)		
	Prep 30	30.0 x 250	10	410910-302	410910-301
	Prep 30	30.0 x 150	10	413910-302	413910-301
	Prep 30	30.0 x 100	10	419910-302	419910-301
	Prep 30	30.0 x 100	5	449905-302	449905-301
	Prep 30	30.0 x 50	5	446905-302	446905-301
	Prep 50	50.0 x 250	10	410910-502	410910-501
	Prep 50	50.0 x 150	10	413910-502	413910-501
	Prep 50	50.0 x 100	10	419910-502	419910-501
	Prep 50	50.0 x 100	5	449905-502	449905-501
Guard Co	olumns (hardware r	equired)			
A	PrepHT Guard Cartridges, 2/pk	21.2 x 10	10	420212-902	420212-901
A	Guard Cartridge I	Hardware		820444-901	820444-901
A	PrepHT External (Guard Hardware	Kit	420420-901	420420-901
	Bulk Packing (1kg	g)	10	420910-902	420910-901

^{*}All PrepHT cartridge columns require hardware kit P/N 820400-901. If a guard column is desired for the 21.2 mm ID columns, the PrepHT Guard Hardware Kit, P/N 820444-901, is also required. If the guard column is used on a 30 mm ID column then the external guard column hardware kit, P/N 420420-901, is required.

924

High Efficiency Purification for Small Molecule Separations

- Small column sizes for high-speed media selection, method development and purification
- Comprehensive range of selectivities
- Packed columns and bulk media

Agilent offers a range of high efficiency, small particle silica and polymeric HPLC materials. These are pre-packed preparative columns and bulk media for reverse phase, normal phase and ion exchange purification. A range of pore sizes is available, providing maximum capacity for all applications, from small molecules to biological macromolecules.

Small Molecule Separations

Separation	Media Characterization	Column
Hydrophobic	Highest Mass Loading	Pursuit XRs 100Å C18
		Pursuit XRs 100Å C8
	Hydrophobic Work Horse	Pursuit 200Å C18
		Pursuit 200Å C8
	Aromatic/Double Bonds	Pursuit 200Å Diphenyl
Hydrophilic	Polar Selectivity	Polaris 200Å C18-A
,		Polaris 200Å C8-A
	H-bond Accepting	Polaris 200Å C18-Ether
		Polaris 200Å C8-Ether
	Reverse or Normal-Phase	Polaris 200Å NH2
	H-bonding	Polaris 200Å Amide-C8
	Normal-Phase Organic Soluble	Pursuit XRs Si
		Pursuit XRs Diol
Extreme Conditions	pH Extremes/High Temperatures	PLRP-S 100Å, 8 μm

Pursuit High Efficiency XRs Columns for Small Molecule Separations

Size (mm)	Particle Size (µm)	XRs C18	XRs C8	XRs Diphenyl	XRs Diol	XRs Si
21.2 x 250	10	A6002250X212				A6004250X100
21.2 x 250	5	A6000250X212		A6020250X212	A3040250X212	
21.2 x 100	5		A6010100X212	A6020100X212	A3040100X212	
10.0 x 250	10	A6002250X100				A6004250X100
10.0 x 250	5	A6000250X100		A6020250X100		
High Efficiency Bulk Med	lia					
100 g	10	A6002100G	A6012100G			A6004100G

Pursuit High Efficiency Columns for Small Molecule Separations

Size (mm)	Particle Size (μm)	C18	C8	Diphenyl	PFP
21.2 x 250	10	A6002250X212	A3032250X212	A3042250X212	
21.2 x 250	5	A3000250X212	A3030250X212	A3040250X212	A3050250X212
10.0 x 250	10	A6002250X100	A3032250X100	A3042250X100	
10.0 x 250	5	A3000250X100	A3030250X100	A3040250X100	A3050250X100

Polaris High Efficiency Columns for Small Molecule Separations

Size (mm)	Particle Size (µm)	C18-A	C18-Ether	Amide C18	C8-A	C8-Ether	NH2	Si-A
21.2 x 250	10	A2002250X212		A2008250X212				A2004250X212
21.2 x 250	5	A2000250X212	A2030250X212	A2006250X212	A2010250X212	A2030250X212	A2013250X212	A2003250X212
10.0 x 250	10			A2008250X100				
10.0 x 250	5	A2000250X100	A2020250X100	A2006250X100	A2010250X100	A2030250X100	A2013250X100	

Dynamax Preparative HPLC Columns

- Modular design with reusable end fittings reduces hardware costs
- Three internal diameters 10, 21.4 and 41.4 mm for easy scale-up
- Integral guard column option for longer column lifetimes with complex samples

The Dynamax preparative column hardware utilizes a patented dynamic axial compression (DAC) design and is the ideal format for the development and optimization of a high throughput or high yield purification. The DAC principle of operation maintains packed bed integrity and improves column performance over an extended period of time with a reduction in operating costs.

Agilent offers Dynamax columns as compression modules (cartridges) onto which separate axial compression end fittings are fitted. This provides a means of eliminating voids that may form at the column inlet during use and also enables the end fittings to be reused. When changing the column it is only necessary to replace the compression module with one of a similar internal diameter.

There are three options when configuring a Dynamax column. To simplify choice, end fittings kits are available for each of the configurations. Kit #1 contains the end fittings for using the Dynamax column without a guard module. Kit #2 contains all the parts needed to operate with a protective guard module. There is also a guard coupling assembly parts kit to upgrade Kit #1 to Kit #2. When the guard column is used as a short preparative column only the standalone guard holder is needed.

SepTech ST60 10-C18 and SepTech ST150 10-C18 media designed for high performance separations at high capacity are available in the Dynamax format for rapid method development and small-scale separations.

Dynamax Column Hardware Kits

Description	ID (mm)	Part No.
End fittings kit #1	10	R000083810
	21.4	R000083820
	41.4	R000083840
End fittings kit #2	10	R000083812
	21.4	R000083822
	41.4	R000083842
Guard coupling assembly	10	R000083811
Upgrades kit #1 to kit #2	21.4	R000083821
	41.4	R000083841
Standalone guard holder	10	R000083814
	21.4	R000083824
	41.4	R000083844

SepTech C18 Reverse Phase Media

- Symmetrical peaks improve yield of high purity product
- · High capacity delivers maximum throughput
- Narrow particle size distribution improves packed bed stability

SepTech media has been developed specifically for prep to process HPLC, from the definition of the base silica particle, pore sizes, pore volume, specific surface area, mechanical strength and particle size distribution through to the bonding chemistry, ligand density and end capping. The result is two products: SepTech ST60 10-C18 - optimized for small molecule purifications, and SepTech ST150 10-C18 — the preferred option for larger, natural molecules and biomolecules.

The high level of batch-to-batch reproducibility and particle integrity give consistent performance and ease of column packing, which are essential for minimizing production downtime. SepTech media helps you meet the demands of a robust and economical process by purifying the maximum amount of product at the required purity in the shortest period of time.

Column Specifications						
Characteristics	SepTech ST60 10-C18	SepTech ST150 10-C18				
Nominal Particle Size	10 μm	10 μm				
Nominal Pore Size	60Å	150Å				
Nominal Distribution	<2 d90/d10	<2 d90/d10				
Shape	Spherical	Spherical				
Silica Purity	99.999%	99.999%				
Chemistry	Octadecyl	Octadecyl				
End Capping	Yes	Yes				
Carbon Load	25%	15%				
Ligand Coverage	3.5 μmol/m ²	3.8 µmol/m ²				
Working pH Range	1.5-10	1.5-10				

SepTech ST60 10-C18

Size (mm)	Part No.
4.6 x 250	A8060250X046
10 x 50	A8060050DG100
10 x 250	A8060250DM100
21.2 x 50	A8060050DG214
21.2 x 250	A8060250DM214
41.4 x 50	A8060050DG414
41.4 x 250	A8060250DM414
100 g	A80600100G
1 kg	A8060001KG
	4.6 x 250 10 x 50 10 x 250 21.2 x 50 21.2 x 250 41.4 x 50 41.4 x 250 100 g

SepTech ST150 10-C18

Description	Size (mm)	Part No.
Method Development Column	4.6 x 250	A8150250X046
Dynamax Packed Cartridge Module	10 x 50	A8150050DG100
	10 x 250	A8150250DM100
	21.2 x 50	A8150050DG214
	21.2 x 250	A8150250DM214
	41.4 x 50	A8150050DG414
	41.4 x 250	A8150250DM414
Bulk media	100 g	A81500100G
	1 kg	A8150001KG

Tips & Tools

Don't forget, we have special offers throughout the year.

To learn more, visit www.agilent.com/chem/specialoffers

FlowTrap

- · Reduced dry-down times improve productivity
- Desalting in situ preserves compound integrity
- Retentive sorbent handles a wide range of sample pH and pKa

FlowTrap columns contain ultra-retentive, high capacity, and hydrophobic polymeric material that captures and concentrates small molecules. Once trapped, the desired analyte can be back eluted using a small volume of volatile organic solvent, affording simple compound isolation. FlowTrap columns give you excellent retention and easy elution. The efficiency of the packed bed delivers superior reproducibility and can be used for up to 500 flow-trapping cycles when run under optimized conditions.

With FlowTrap you can solvent switch from a high volume of water-based HPLC eluent to a low volume of volatile solvent, dramatically reducing the evaporation times needed for compound isolation. Ion pairing reagents such as TFA can be removed from the compound during trapping, allowing the isolation of free-base compounds and reducing the risk of potential compound hydrolysis.

FlowTrap is available in standard HPLC column hardware covering a range of column sizes that handle seamless scale-up as compound batch sizes increase. Using FlowTrap columns will help you dramatically reduce dry-down times, increasing throughput for compound recovery.

Tips & Tools

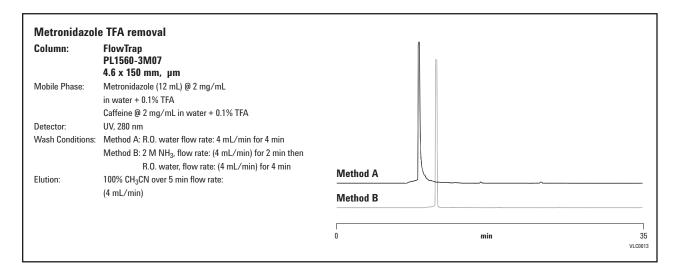
More information is a click away. We have a variety of educational primers, application notes, maintenance guides, and literature available from Agilent for free.

To learn more, visit www.agilent.com/chem/OnlineLibrary

FlowTrap

•		
Size (mm)	Capacity Range (mg)*	Part No.
4.6 x 150	50	PL1560-3M07
7.5 x 150	50-150	PL1160-3M07
10.0 x 150	150-200	PL1060-3M07
21.2 x 150	200-400	PL1E60-3M07

^{*}Recommendation only, based on representative loading studies. Capacity will vary according to compound type and eluent constitution



Load & Lock Preparative HPLC Systems

Agilent offers a complete range of Load & Lock column systems for laboratory and process preparative LC. They are designed to enable you to easily and quickly pack your own preparative high efficiency columns. This is the right solution for applications ranging in scale from discovery (milligrams) to production (multi-kilos) of pharmaceutical compounds, peptides, and natural products. Our Load & Lock columns have a unique fluid/sample distribution system to maximize productivity. It is the only system that provides dynamic axial compression (DAC) and static "locked" axial compression (SAC) and is designed for easy operation to deliver greater convenience.

Laboratory Load & Lock Columns

- Mobile packing station supports three different column sizes
- Runs on compressed air with no need for a power supply
- Quick and easy packing and unpacking within minutes

Agilent's laboratory scale Load & Lock columns combine excellent packed-bed stability with enhanced flow distribution to deliver the highest quality purification possible with maximum speed, flexibility and ease of operation. Three different column sizes are supported: 1 in., 2 in. and 3 in. ID. Because the station is powered by compressed air, it is the perfect solution for hazardous environments. The quick-release single bolt clamp offers speedy and easy packing and unpacking within minutes.

Load & Lock Preparative HPLC Systems

Description	Water Jacket	Size (mm)	Part No.
Load & Lock 4001 Column	No	25 x 500	PCG93LL500X25
	Yes	25 x 500	PCG93LL500X25WJ
	Spare parts kit		PCG931AAKIT
Load & Lock 4002 Column	No	50 x 500	PCG93LL500X50
	Yes	50 x 500	PCG93LL500X50WJ
	Spare parts kit		PCG932AAKIT
Load & Lock 4003 Column	No	75 x 500	PCG93LL500X75
	Yes	75 x 500	PCG93LL500X75WJ
	Spare parts kit		PCG933AAKIT
Mobile packing station (air driven hydraulic)			PCG93LLSTAND123

Flash Chromatography

- Isolate compounds from synthesis mixtures quickly and easily
- · Maximize compound purity and recovery with superior purification columns
- Enhance gradient accuracy with solid loading system

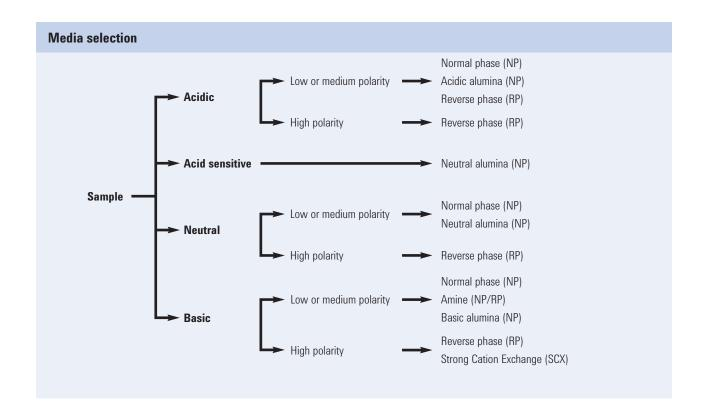
Flash chromatography purifies reaction products to isolate the target compound. Flash columns are designed for purification. Every element has been thought out, custom designed and carefully manufactured for excellent purification performance, time after time.

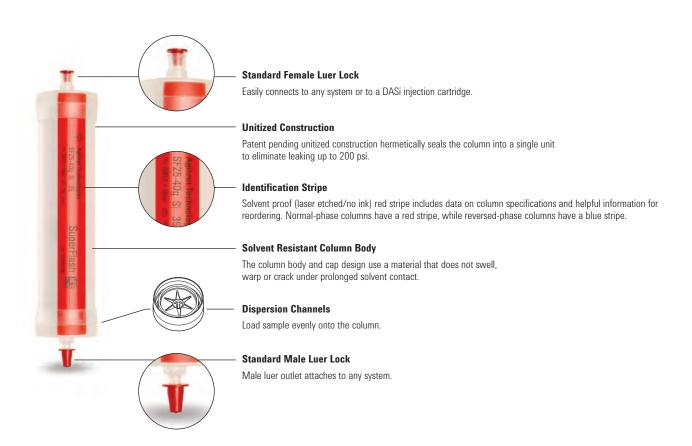


SuperFlash Purification Columns

- Sixteen standard sizes plus customized sizes for a wide application range
- Short, wide columns for speed and long, thin columns for resolution
- Flat packaging for stock room organization and supply visibility to maintain inventory

Each element of the SuperFlash compound purification column, with our patented and patent-pending technologies, delivers optimal performance, offering maximum recovery of high purity compounds time after time. Our columns, available in Si 50, Si 35, C18, PLRP-S and SCX for normal and reverse phase separations, and a variety of other sorbents, eliminate the common problems of leaking, size limitations, complicated connections and poor compound separation. Instead, you receive a cost-effective, high performance disposable column specifically designed for delivering convenient, efficient separations.





Polarity Index at 20°C		Solvent
Non-polar	0.0	Heptane
Ĺ	0.0	Hexane
	0.0	Pentane
	0.2	Cyclohexane
	1.0	Trichloroethylene
	1.6	Carbon tetrachloride
	2.8	di-Ethyl ether
	3.1	Dichloromethane
	3.9	Propan-2-ol
	4.0	Propan-1-ol
	4.0	Tetrahydrofuran
	4.1	Chloroform
	5.1	Acetone
	5.1	Methanol
1	5.2	Ethanol
▼	5.8	Acetonitrile
Polar	9.0	Water



SuperFlash Notes

This information applies to the following SuperFlash ordering tables.

- Maximum pressure for all columns is 14 bar (200 psi).
- Obey pressure maximum limits marked on every column. Confirm the instrument has been set to the appropriate maximum pressure before attaching column.
- Dimensions are for sorbent bed diameter x overall column length.
- Flow rates up to 40% higher than the recommended normal operating flow rates may be used to reduce equilibration times.
- Sample loading values are suggested. Results may vary with specific samples.



SuperFlash Si 50

Model	Diameter x Length (mm)	Particle Size (µm)	Flow Rate (mL/min)	Sample Load	Unit	Part No.
SF10 - 4 g	14.2 x 95	50	18	40 - 400 mg	8/pk	AX1368-8
SF10 - 8 g	14.2 x 136	50	18	80 - 800 mg	8/pk	AX1403-8
SF15 - 12 g	20.8 x 112	50	30	120 mg - 1.2 g	7/pk	AX1369-7
SF15 - 24 g	20.8 x 175	50	30	240 mg - 2.4 g	7/pk	AX1404-7
SF25 - 40 g	28.2 x 164	50	40	400 mg - 4 g	6/pk	AX1281-6
SF25 - 60 g	28.2 x 214	50	40	600 mg - 6 g	6/pk	AX1212-6
SF25 - 80 g	28.2 x 280	50	40	800 mg - 8 g	6/pk	AX1213-6
SF25 - 120 g	28.2 x 388	50	40	1.2 - 12 g	6/pk	AX1214-6
SF25 - 160 g	28.2 x 507	50	40	1.6 - 16 g	6/pk	AX1215-6
SF40 - 80 g	40.6 x 158	50	85	800 mg - 8 g	4/pk	AX1356-4
SF40 - 120 g	40.6 x 202	50	85	1.2 - 11.5 g	4/pk	AX1216-4
SF40 - 150 g	40.6 x 257	50	85	1.5 - 15 g	4/pk	AX1217-4
SF40 - 240 g	40.6 x 371	50	85	2.4 - 24 g	4/pk	AX1218-4
SF65 - 200 g	66 x 156	50	100	2 - 20 g	3/pk	AX1357-3
SF65 - 400 g	66 x 256	50	100	4 - 40 g	3/pk	AX1219-3
SF65 - 600 g	66 x 365	50	100	6 - 60 g	3/pk	AX1220-3

SuperFlash Si 35

Model	Diameter x Length (mm)	Particle Size (μm)	Flow Rate (mL/min)	Sample Load	Unit	Part No.
SF10 - 4 q	14.2 x 95	35	18	40 - 400 mg	8/pk	AX1370-8
SF10 - 8 g	14.2 x 136	35	18	80 - 800 mg	8/pk	AX1407-8
SF15 - 12 g	20.8 x 112	35	30	120 mg - 1.2 g	7/pk	AX1371-7
SF15 - 24 g	20.8 x 175	35	30	240 mg - 2.4 g	7/pk	AX1408-7
SF25 - 40 g	28.2 x 164	35	40	400 mg - 4 g	6/pk	AX1393-6
SF25 - 60 g	28.2 x 215	35	40	600 mg - 6 g	6/pk	AX1292-6
SF25 - 80 g	28.2 x 280	35	40	800 mg - 8 g	6/pk	AX1293-6
SF25 - 120 g	28.2 x 388	35	40	1.2 - 12 g	6/pk	AX1294-6
SF25 -160 g	40.6 x 507	35	40	1.6 - 16 g	6/pk	AX1295-6
SF40 - 80 g	40.6 x 158	35	85	800 mg - 8 g	4/pk	AX1405-4
SF40 - 115 g	40.6 x 202	35	85	1.2 - 11.5 g	4/pk	AX1296-4
SF40 - 150 g	40.6 x 257	35	85	1.5 - 15 g	4/pk	AX1297-4
SF40 - 240 g	40.6 x 371	35	85	2.4 - 24 g	4/pk	AX1298-4
SF65 - 200 g	66 x 156	35	100	2 - 20 g	3/pk	AX1406-3
SF65 - 400 g	66 x 256	35	100	4 - 40 g	3/pk	AX1299-3
SF65 - 600 g	66 x 365	35	100	6 - 60 g	3/pk	AX1300-3

${\bf SuperFlash\ Aminopropyl-NH2}$

	Diameter x	Particle Size	Flow Rate		
Model	Length (mm)	(μm)	(mL/min)	Unit	Part No.
SF10 - 5 g	14.2 x 96	40	18	1/pk	AX1374-1
SF10 - 10 g	14.2 x 136	40	18	1/pk	AX1511-1
SF15 - 15 g	20.8 x 113	40	30	1/pk	AX1375-1
SF15 - 30 g	20.8 x 174	40	30	1/pk	AX1512-1
SF25 - 50 g	28.2 x 163	40	40	1/pk	AX1311-1
SF25 - 75 g	28.2 x 220	40	40	1/pk	AX1376-1
SF25 - 100 g	28.2 x 277	40	40	1/pk	AX1377-1
SF25 - 150 g	28.2 x 391	40	40	1/pk	AX1378-1
SF25 -200 g	28.2 x 506	40	40	1/pk	AX1379-1
SF40 - 100 g	40.6 x 159	40	85	1/pk	AX1380-1
SF40 - 150 g	40.6 x 207	40	85	1/pk	AX1316-1
SF40 - 200 g	40.6 x 255	40	85	1/pk	AX1317-1
SF40 - 300 g	40.6 x 379	40	85	1/pk	AX1381-1
SF65 - 250 g	66 x 157	40	100	1/pk	AX1382-1
SF65 - 500 g	66 x 262	40	100	1/pk	AX1319-1
SF65 - 750 g	66 x 365	40	100	1/pk	AX1383-1

Strong Cation Exchange (SCX)

SuperFlash SCX

Model	Diameter x Length (mm)	Particle Size (μm)	Flow Rate (mL/min)	Unit	Part No.
SF10 - 5 g	14.2 x 49	50	18	8/pk	AX2130-8
SF10 - 8 g	14.2 x 81	50	18	8/pk	AX2135-8
SF15 - 14 g	20.8 x 63	50	30	7/pk	AX2140-7
SF15 - 25 g	20.8 x 114	50	30	7/pk	AX2145-7
SF25 - 45 g	28.2 x 114	50	40	6/pk	AX2150-6
SF25 - 70 g	28.2 x 186	50	40	6/pk	AX2155-6
SF25 - 80 g	28.2 x 206	50	40	6/pk	AX2160-6
SF25 - 120 g	28.2 x 308	50	40	6/pk	AX2165-6
SF25 - 160 g	28.2 x 414	50	40	6/pk	AX2170-6
SF40 - 80 g	40.6 x 99	50	85	4/pk	AX2175-4
SF40 - 125 g	40.6 x 153	50	85	4/pk	AX2180-4
SF40 - 160 g	40.6 x 208	50	85	4/pk	AX2185-4
SF40 - 245 g	40.6 x 299	50	85	4/pk	AX2190-4
SF65 - 250 g	66 x 118	50	100	3/pk	AX2195-3
SF65 - 440 g	66 x 204	50	100	3/pk	AX2200-3
SF65 - 650 g	66 x 302	50	100	3/pk	AX2205-3



Reversed Phase (RP)

SuperFlash PLRP-S

Model	Diameter x Length (mm)	Particle Size (μm)	Flow Rate (mL/min)	Sample Load	Unit	Part No.
SF10 - 2.5 g	14.2 x 95	50	12	15 - 60 mg	1/pk	AX2250-1
SF10 - 4 g	14.2 x 127	50	12	25 - 100 mg	1/pk	AX2255-1
SF15 - 7 g	20.8 x 112	50	20	41 - 167 mg	1/pk	AX2260-1
SF15 - 13 g	20.8 x 163	50	20	75 - 300 mg	1/pk	AX2265-1
SF25 - 24 g	28.2 x 163	50	30	138 - 500 mg	1/pk	AX2270-1
SF25 - 38 g	28.2 x 235	50	30	188 - 750 mg	1/pk	AX2275-1
SF25 - 42 g	28.2 x 255	50	30	250 mg - 1 g	1/pk	AX2280-1
SF25 - 63 g	28.2 x 357	50	30	375 mg - 1.5 g	1/pk	AX2285-1
SF25 - 85 g	28.2 x 463	50	30	500 mg - 2 g	1/pk	AX2290-1
SF40 - 42 g	40.6 x 148	50	50	250 mg - 1 g	1/pk	AX2295-1
SF40 - 65 g	40.6 x 202	50	50	375 mg - 1.5 g	1/pk	AX2300-1
SF40 - 90 g	40.6 x 257	50	50	500 mg - 2 g	1/pk	AX2305-1
SF40 - 130 g	40.6 x 348	50	50	750 mg - 3 g	1/pk	AX2310-1
SF65 - 133 g	66 x 170	50	65	750 mg - 3 g	1/pk	AX2315-1
SF65 - 230 g	66 x 256	50	65	1.4 - 5.4 g	1/pk	AX2320-1
SF65 - 340 g	66 x 354	50	65	2 - 8 g	1/pk	AX2325-1

SuperFlash C18

Model	Diameter x Length (mm)	Particle Size (μm)	Flow Rate (mL/min)	Sample Load	Unit	Part No.
SF10 - 5 g	14.2 x 95	50	12	15 - 60 mg	1/pk	AX1372-1
SF10 - 10 g	14.2 x 127	50	12	25 - 100 mg	1/pk	AX1409-1
SF15 - 16 g	20.8 x 112	50	20	41 - 167 mg	1/pk	AX1373-1
SF15 - 30 g	20.8 x 163	50	20	75 - 300 mg	1/pk	AX1410-1
SF25 - 55 g	28.2 x 163	50	30	138 - 500 mg	1/pk	AX1394-1
SF25 - 75 g	28.2 x 235	50	30	188 - 750 mg	1/pk	AX1302-1
SF25 - 100 g	28.2 x 255	50	30	250 mg - 1 g	1/pk	AX1303-1
SF25 - 150 g	28.2 x 357	50	30	375 mg - 1.5 g	1/pk	AX1304-1
SF25 - 200 g	28.2 x 463	50	30	500 mg - 2 g	1/pk	AX1305-1
SF40 - 100 g	40.6 x 148	50	50	250 mg - 1 g	1/pk	AX1411-1
SF40 - 150 g	40.6 x 202	50	50	375 mg - 1.5 g	1/pk	AX1306-1
SF40 - 205 g	40.6 x 257	50	50	500 mg - 2 g	1/pk	AX1307-1
SF40 - 300 g	40.6 x 348	50	50	750 mg - 3 g	1/pk	AX1308-1
SF65 - 300 g	66 x 172	50	65	750 mg - 3 g	1/pk	AX1412-1
SF65 - 540 g	66 x 256	50	65	1.4 - 5.4 g	1/pk	AX1309-1
SF65 - 800 g	66 x 354	50	65	2 - 8 g	1/pk	AX1310-1

Normal Phase (NP) Alumina

SuperFlash Alumina

Diameter x	Particle Size					
Length (mm)	(µm)	Sample Load	Unit	Alumina Neutral	Alumina Acidic	Alumina Basic
14.2 x 95	125	80 - 400 mg	8/pk	AX1448-8	AX1474-8	AX1450-8
14.2 x 136	125	150 - 750 mg	8/pk	AX1477-8	AX1494-8	AX1476-8
20.8 x 112	125	230 mg - 1.2 g	7/pk	AX1466-7	AX1495-7	AX1467-7
20.8 x 175	125	450 mg - 2.2 g	7/pk	AX1468-7	AX1496-7	AX1469-7
28.2 x 163	125	750 mg - 2.2 g	6/pk	AX1449-6	AX1497-6	AX1478-6
28.2 x 215	125	1.1 - 5.5 g	6/pk	AX1481-6	AX1498-6	AX1480-6
28.2 x 280	125	1.5 - 7.5 g	6/pk	AX1483-6	AX1499-6	AX1482-6
28.2 x 388	125	2.2 - 11 g	6/pk	AX1462-6	AX1500-6	AX1464-6
28.2 x 507	125	3 - 15 g	6/pk	AX1485-6	AX1501-6	AX1484-6
40.6 x 158	125	1.5 - 7.5 g	4/pk	AX1487-4	AX1502-4	AX1486-4
40.6 x 214	125	2.2 - 11 g	4/pk	AX1489-4	AX1503-4	AX1488-4
40.6 x 256	125	2.8 - 10 g	4/pk	AX1438-4	AX1504-4	AX1437-4
40.6 x 388	125	4.5 - 22.5 g	4/pk	AX1473-4	AX1505-4	AX1479-4
66 x 157	125	3.7 - 18.5 g	3/pk	AX1463-3	AX1506-3	AX1465-3
66 x 262	125	7.5 - 37.5 g	3/pk	AX1491-3	AX1507-3	AX1490-3
66 x 365	125	11.2 - 56 g	3/pk	AX1493-3	AX1508-3	AX1492-3
	Length (mm) 14.2 x 95 14.2 x 136 20.8 x 112 20.8 x 175 28.2 x 163 28.2 x 215 28.2 x 280 28.2 x 388 28.2 x 507 40.6 x 158 40.6 x 214 40.6 x 256 40.6 x 388 66 x 157 66 x 262	Length (mm) (μm) 14.2 x 95 125 14.2 x 136 125 20.8 x 112 125 20.8 x 175 125 28.2 x 163 125 28.2 x 215 125 28.2 x 280 125 28.2 x 388 125 28.2 x 507 125 40.6 x 158 125 40.6 x 214 125 40.6 x 256 125 40.6 x 388 125 66 x 157 125 66 x 262 125	Length (mm) (μm) Sample Load 14.2×95 125 $80 - 400 \text{ mg}$ 14.2×136 125 $150 - 750 \text{ mg}$ 20.8×112 125 $230 \text{ mg} - 1.2 \text{ g}$ 20.8×175 125 $450 \text{ mg} - 2.2 \text{ g}$ 28.2×163 125 $750 \text{ mg} - 2.2 \text{ g}$ 28.2×215 125 $1.1 - 5.5 \text{ g}$ 28.2×280 125 $1.5 - 7.5 \text{ g}$ 28.2×388 125 $2.2 - 11 \text{ g}$ 40.6×158 125 $1.5 - 7.5 \text{ g}$ 40.6×158 125 $1.5 - 7.5 \text{ g}$ 40.6×214 125 $2.2 - 11 \text{ g}$ 40.6×256 125 $2.8 - 10 \text{ g}$ 40.6×388 125 $4.5 - 22.5 \text{ g}$ 66×157 125 $3.7 - 18.5 \text{ g}$ 66×262 125 $7.5 - 37.5 \text{ g}$	Length (mm) (μm) Sample Load Unit 14.2 x 95 125 80 - 400 mg 8/pk 14.2 x 136 125 150 - 750 mg 8/pk 20.8 x 112 125 230 mg - 1.2 g 7/pk 20.8 x 175 125 450 mg - 2.2 g 7/pk 28.2 x 163 125 750 mg - 2.2 g 6/pk 28.2 x 215 125 1.1 - 5.5 g 6/pk 28.2 x 280 125 1.5 - 7.5 g 6/pk 28.2 x 388 125 2.2 - 11 g 6/pk 28.2 x 507 125 3 - 15 g 6/pk 40.6 x 158 125 1.5 - 7.5 g 4/pk 40.6 x 214 125 2.2 - 11 g 4/pk 40.6 x 256 125 2.8 - 10 g 4/pk 40.6 x 388 125 4.5 - 22.5 g 4/pk 66 x 157 125 3.7 - 18.5 g 3/pk 66 x 262 125 7.5 - 37.5 g 3/pk	Length (mm) (μm) Sample Load Unit Alumina Neutral 14.2 x 95 125 80 - 400 mg 8/pk AX1448-8 14.2 x 136 125 150 - 750 mg 8/pk AX1477-8 20.8 x 112 125 230 mg - 1.2 g 7/pk AX1466-7 20.8 x 175 125 450 mg - 2.2 g 7/pk AX1468-7 28.2 x 163 125 750 mg - 2.2 g 6/pk AX1449-6 28.2 x 215 125 1.1 - 5.5 g 6/pk AX1481-6 28.2 x 280 125 1.5 - 7.5 g 6/pk AX1483-6 28.2 x 388 125 2.2 - 11 g 6/pk AX1462-6 28.2 x 507 125 3 - 15 g 6/pk AX1485-6 40.6 x 158 125 1.5 - 7.5 g 4/pk AX1487-4 40.6 x 214 125 2.2 - 11 g 4/pk AX1489-4 40.6 x 256 125 2.8 - 10 g 4/pk AX1438-4 40.6 x 388 125 4.5 - 22.5 g 4/pk AX1473-4	Length (mm) (μm) Sample Load Unit Alumina Neutral Alumina Acidic 14.2 x 95 125 80 - 400 mg 8/pk AX1448-8 AX1474-8 14.2 x 136 125 150 - 750 mg 8/pk AX1477-8 AX1494-8 20.8 x 112 125 230 mg - 1.2 g 7/pk AX1466-7 AX1495-7 20.8 x 175 125 450 mg - 2.2 g 6/pk AX1468-7 AX1496-7 28.2 x 163 125 750 mg - 2.2 g 6/pk AX1449-6 AX1497-6 28.2 x 215 125 1.1 - 5.5 g 6/pk AX1481-6 AX1498-6 28.2 x 280 125 1.5 - 7.5 g 6/pk AX1483-6 AX1499-6 28.2 x 388 125 2.2 - 11 g 6/pk AX1462-6 AX1500-6 28.2 x 507 125 3 - 15 g 6/pk AX1485-6 AX1500-6 40.6 x 158 125 1.5 - 7.5 g 4/pk AX1487-4 AX1502-4 40.6 x 256 125 2.8 - 10 g 4/pk AX1489-4

Tips & Tools

Agilent offers a variety of e-Seminars and on-site training to help you learn how to be a more effective chromatographer.

For more information, visit www.agilent.com/chem/education

Flash F75/F150 Cartridges

- Available in a variety of sizes for development systems
- Convenient sorbents to meet your needs
- Consistent packing for less channelling and fraction dilution

If you regularly purify more than a few grams of compound, Flash F75/F150 cartridges deliver the convenience and compatibility you need. The cartridges are packed with silica for normal phase separations and silica C18 for reverse phase purifications. For development scale they are available in different bed diameters and bed masses to provide solutions for a range of sample sizes.

Flash F75 Cartridges

Model	Sorbent	Unit	Part No.
F75S - 200 g	Si 50	2/pk	AX0346-2
F75S - 200 g	Si 50	10/pk	AX0346-10
F75S - 200 g	Si 35	2/pk	AX1363-2
F75S - 200 g	Si 35	10/pk	AX1363-10
F75S - 300 g	C18	1/pk	AX0349-1
F75M - 400 g	Si 50	2/pk	AX0347-2
F75M - 400 g	Si 35	10/pk	AX0347-10
F75M - 400 g	Si 35	2/pk	AX1364-2
F75M - 400 g	Si 35	10/pk	AX1364-10
F75M - 600 g	C18	1/pk	AX0350-1
F75L - 800 g	Si 50	2/pk	AX0348-2
F75L - 800 g	Si 50	10/pk	AX0348-10
F75L - 800 g	Si 35	2/pk	AX1352-2
F75L - 800 g	Si 35	10/pk	AX1352-10
F75L - 1.2 kg	C18	1/pk	AX0351-1
F75XL - 1.6 kg	Si 50	2/pk	AX1178-2

Flash F150 Cartridges

Model	Sorbent	Unit	Part No.
F150M - 2.5 kg	Si 50	2/pk	AX0355-2
F150M - 2.5 kg	Si 50	10/pk	AX0355-10
F150M - 2.5 kg	Si 35	2/pk	AX1360-2
F150M - 2.5 kg	Si 35	10/pk	AX1360-10
F150M - 3.9 kg	C18	1/pk	AX0357-1
F150L - 5 kg	Si 50	2/pk	AX0356-2
F150L - 5 kg	Si 50	10/pk	AX0356-10
F150L - 5 kg	Si 35	2/pk	AX1361-2
F150L - 5 kg	Si 35	10/pk	AX1361-10
F150L - 9 kg	C18	1/pk	AX0414-1

DASi Sample Loading Module

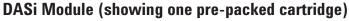
- For even loading of low solubility and high viscosity compounds
- Modules are available in three sizes to match your sample needs
- Adjustable plunger eliminates dead volume and maintains gradient accuracy
- Provides security as a guard column for high-cost, specialty-sorbent columns

DASi Module Kits

Description	Part No.
DASi 12 module kit	AX1238-1
Includes five empty cartridges and two Si 50, 5 g packed cartridges	
DASi 35 module kit	AX1237-1
Includes five empty cartridges, two Si 50, 5 g packed cartridges and two Si 50, 10 g packed cartridges	
DASi 65 module kit	AX1236-1
Includes five empty cartridges, two Si 50, 5 g packed cartridges, two Si 50, 15 g packed cartridges and two Si 50, 25 g packed cartridges	
DASi 12, 35 and 65 module kit	AX1239-1
Fach module kit contains plunger assembly and appropriate DASi Si Cartridge Sampler Kit	

DASi Si Cartridge Sampler Pack

Description	Part No.
DASi 12 cartridge sampler pack	AX1266-1
DASi 35 cartridge sampler pack	AX1263-1
DASi 65 cartridge sampler pack	AX1252-1



Standard Female Luer Lock

Easily connect the DASi to any system with a female Luer lock top fitting.

Patent Pending Locking Mechanism

Easily push piston down. Assembly will remain in position until released.

Adjustable Plunger Head

Eliminates dead volume to maintain the superior gradient accuracy of the 971-FP instrument (especially important for DCM/methanol solvent combination).

Sample Cartridge

Solvent compatible cartridge body does not swell, warp, or crack under prolonged solvent contact.

Dispersion Channels

Distribute solvent evenly on the sample bed for tight, thin separation bands.

Standard Male Luer Lock

Male Luer outlet attaches to any system or to the top of a SuperFlash column.





Flash Purification

- Excellent purification performance of UV-active compounds at different wavelengths
- Eliminates uncontrolled sample loss to ensure sample security and retention
- Method-guiding functionality optimizes solvent, column and gradient options to increase efficiency and flexibility
- Ready-to-Run technology reduces downtime

The 971-FP system enhances productivity through its ready-to-run technology that eliminates warmup time, performs self diagnostics to ensure proper operation, supplies helpful navigation run start software and introduces walk-away start features like system auto-prime and sample auto-inject. The instrument incorporates the latest compound separation innovations, and contains new sample security and retention technology.

Solutions

Description	Part No.
971-FP multiple wavelength UV flash chromatography workstation	AX1600-1
Includes advanced features pack (AFP)	
971-FP single wavelength UV flash chromatography workstation	AX1605-1

Instrument Supplies

Agilent offers several accessories to support the 971-FP, including a Multi-column Controller to connect additional stations for uninterrupted column operation. The Advanced Feature Package (AFP) offers uninterrupted solvent supply, waste level monitoring and feedback, Guide Me functionality and dynamic run queues for multi-column control capacity. A high-speed processor and advanced operating software are integral to the AFP. The integral fume enclosure traps solvent fumes for use in areas without hoods (requires a 4 in. or greater exhaust ventilation connection), and the solvent bottle safety tray provides additional support of storing 4 L solvent bottles.

Instrument Supplies

Description	Part No.
MCC2 – Multi-column controller	AX1426-1
Advanced feature package (AFP)	AX1440-1
Integral fume enclosure	AX1429-1
Solvent bottle safety tray	AX1441-1

Accessory Racks

A variety of accessory racks for the 971-FP, all with radio frequency identification (RFID), is available.

Accessory Racks

Description	Part No.
13 x 100 mm rack, holds 90 tubes	AX1442-1
16 x 100 mm rack, holds 60 tubes	AX1443-1
16 x 150 mm rack, holds 60 tubes	AX1444-1
18 x 150 mm rack, holds 40 tubes	AX1446-1
25 x 150 mm rack, holds 24 tubes	AX1447-1

■ GPC/SEC COLUMNS AND CALIBRANTS

Agilent delivers leading solutions for characterizing and separating polymers by GPC/SEC. We manufacture all components for accurate polymer analysis, including columns and standards.

With the addition of Varian in 2010, Agilent greatly expanded its GPC/SEC portfolio to include the highly respected PLgel, PolarGel, PlusPore, and PL aquagel-OH column families, as well as an extensive line of polymer standards for GPC/SEC.

If you're currently using one of these part numbers for GPC/SEC columns or standards, reorder using the new part number listed below:

Cross Refer	ence Guide for GPC/SEC Columns	s & Standards	
If you're using	J		Reorder this
Part No.	Description	Size (mm)	New Part No.
Organic GPC			
79911GP-110	PLgel 10 µm guard	7.5 x 50	PL1110-1120
79911GP-510	PLgel 5 µm guard	7.5 x 50	PL1110-1520
79911GP-MXB	PLgel 10 µm MIXED-B	7.5 x 300	PL1110-6100
79911GP-100	PLgel 10 µm 50Å	7.5 x 300	PL1110-6115
79911GP-101	PLgel 10 µm 100Å	7.5 x 300	PL1110-6120
79911GP-102	PLgel 10 µm 500Å	7.5 x 300	PL1110-6125
79911GP-103	PLgel 10 µm 10 ³ Å	7.5 x 300	PL1110-6130
79911GP-104	PLgel 10 µm 10 ⁴ Å	7.5 x 300	PL1110-6140
79911GP-105	PLgel 10 μm 10 ⁵ Å	7.5 x 300	PL1110-6150
79911GP-106	PLgel 10 µm 106Å	7.5 x 300	PL1110-6160
79911GP-MXA	PLgel 20 µm MIXED-A	7.5 x 300	PL1110-6200
79911GP-MXE	PLgel 3 µm MIXED-E	7.5 x 300	PL1110-6300
79911GP-MXC	PLgel 5 µm MIXED-C	7.5 x 300	PL1110-6500
79911GP-MXD	PLgel 5 µm MIXED-D	7.5 x 300	PL1110-6504
79911GP-500	PLgel 5 µm 50Å	7.5 x 300	PL1110-6515
79911GP-501	PLgel 5 µm 100Å	7.5 x 300	PL1110-6520
79911GP-502	PLgel 5 µm 500Å	7.5 x 300	PL1110-6525
79911GP-503	PLgel 5 µm 10 ³ Å	7.5 x 300	PL1110-6530
79911GP-504	PLgel 5 µm 10 ⁴ Å	7.5 x 300	PL1110-6540
79911GP-505	PLgel 5 μm 10 ⁵ Å	7.5 x 300	PL1110-6550

(Continued)

Cross Refer	ence Guide for GPC/SEC Columns 8	& Standards		
If you're using	J		Reorder this	
Part No.	Description	Size (mm)	New Part No.	
Aqueous SEC o	of Polymers			
79911GF-083	PL aquagel-OH 30 8 μm	7.5 x 300	PL1120-6830	
79911GF-080	PL aquagel-OH 8 µm guard	7.5 x 50	PL1149-1840	
79911GF-MXA	PL aquagel-OH MIXED-H 8 µm	7.5 x 300	PL1149-6800	
79911GF-084	PL aquagel-OH 40 8 µm	7.5 x 300	PL1149-6840	
79911GF-085	PL aquagel-OH 50 8 μm	7.5 x 300	PL1149-6850	
79911GF-086	PL aquagel-OH 60 8 μm	7.5 x 300	PL1149-6860	
Polymer Standards for GPC/SEC				
79911-60500	S-L-10 polystyrene calibration kit, 10 x 0.5 g		PL2010-0101	
79911-60501	79911-60501 S-M-10 polystyrene calibration kit, 10 x 0.5 g PL2010-010		PL2010-0100	
79911-60502	S-H-10 polystyrene calibration kit, 10 x 0.5 g		PL2010-0103	
5064-8281	64-8281 EasiVial PS-H, pre-weighted calibration kit PL2010-02		PL2010-0201	
1535-4545 Polyethylene glycol/oxide calibration kits, PEG-10, 10 x 0.5 g			PL2070-0100	
5064-8280	EasiVial PEG/PEO, pre-weighted calibration kit PL2080-			
1535-4546	Polyacrylic acid - Na salt calibration kit, PAA-10, 10 x 0.2 g		PL2140-0100	

Organic GPC

PLgel GPC Columns

- Robust performance under the most exacting conditions
- Temperature stability up to 220°C
- Solvent compatibility allows easy and rapid transfer between solvents of varying polarity

PLgel materials have high pore volume and high efficiency to maximize resolution. Their unequalled solvent compatibility makes for easy transfer between polar and non-polar eluents, and outstanding physical rigidity provides extended lifetimes that minimize downtime.

The key to successful GPC separations is the correct choice of columns. The comprehensive range of PLgel products has been designed to cover virtually all organic solvent-based polymer analysis application areas, and to make selection of the correct column, solvent and calibration standard fast and reliable.

PLgel is a highly cross-linked, porous polystyrene/divinylbenzene matrix, which is recognized as a market leader in GPC column technology. PLgel is manufactured to ISO 9001:2000 and benefits from comprehensive QC/QA for total reproducibility, batch-to-batch and column-to-column.

Tips & Tools

More information is a click away. We have a variety of educational primers, application notes, maintenance guides, and literature available from Agilent for free.

To learn more, visit www.agilent.com/chem/OnlineLibrary

Solvent Compatibility	
Solvent Polarity	Solvent
6.0	Perfluoroalkane
7.3	Hexane
8.2	Cyclohexane
8.9	Toluene
9.1	Ethyl acetate
9.1	Tetrahydrofuran (THF)
9.3	Chloroform
9.3	Methyl ethyl ketone (MEK)
9.7	Dichloromethane
9.8	Dichloroethene
9.9	Acetone
10.0	o-Dichlorobenzene (o-DCB)
10.0	Trichlorobenzene (TCB)
10.2	m-Cresol
10.2	o-Chlorophenol (o-CP)
10.7	Pyridine
10.8	Dimethyl acetamide (DMAc)
11.3	n-Methyl pyrolidone (NMP)
12.0	Dimethyl sulfoxide (DMSO)
12.1	Dimethyl formamide (DMF)

Tips & Tools

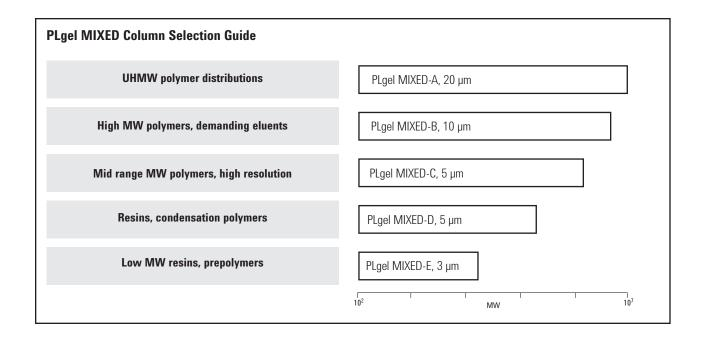
Don't forget, we have special offers throughout the year.

To learn more, visit www.agilent.com/chem/specialoffers

PLgel MIXED Columns

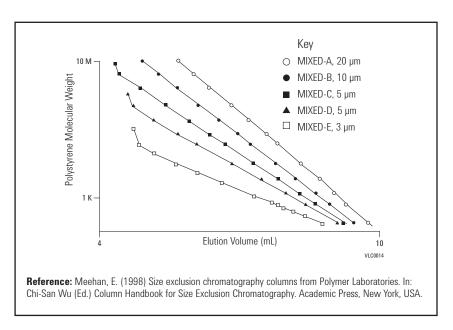
The PLgel MIXED range greatly simplifies column selection for easy decision making. Using these mixed columns you can eliminate mismatched column sets and spurious peaks for more reliable results. Every column contains a mixture of individual pore size materials, accurately blended to cover a specified broad range of molecular weight with a linear calibration to eliminate column mismatch. Simply add extra columns for even greater resolution.

	Linear MW	Guaranteed				
Column	Operating Range (g/mol)	Column Efficiency	Typical Pressure	Maximum Flow Rate	Maximum Pressure	Maximum Temperature
MIXED-A	2,000-40,000,000	> 17,000 p/m	1 mL/min (7.5 mm ID): ≈ 3 bar (44 psi) per 300 mm 0.3 mL/min (4.6 mm ID): ≈ 2.4 bar (35 psi) per 250 mm (THF @ 20°C, TCB @ 140°C)	7.5 mm ID: 1.5 mL/min 4.6 mm ID: 0.5 mL/min	150 bar (2175 psi)	220°C
MIXED-B	500-10,000,000	> 35,000 p/m	1 mL/min (7.5 mm ID): ≈ 10 bar (145 psi) per 300 mm 0.3 mL/min (4.6 mm ID): ≈ 8 bar (116 psi) per 250 mm (THF @ 20°C, TCB @ 140°C)	7.5 mm ID: 1.5 mL/min 4.6 mm ID: 0.5 mL/min	150 bar (2175 psi)	220°C
MIXED-C	200-2,000,000	> 50,000 p/m	1 mL/min (7.5 mm ID): ≈ 30 bar (435 psi) per 300 mm 0.3 mL/min (4.6 mm ID): ≈ 24 bar (348 psi) per 250 mm (THF @ 20°C, TCB @ 140°C)	7.5 mm ID: 1.5 mL/min 4.6 mm ID: 0.5 mL/min	150 bar (2175 psi)	150°C
MIXED-D	200-400,000	> 50,000 p/m	1 mL/min (7.5 mm ID): ≈ 30 bar (435 psi) per 300 mm 0.3 mL/min (4.6 mm ID): ≈ 24 bar (348 psi) per 250 mm (THF @ 20°C, TCB @ 140°C)	7.5 mm ID: 1.5 mL/min 4.6 mm ID: 0.5 mL/min	150 bar (2175 psi)	150°C
MIXED-E	up to 30,0000	7.5 x 300 mm: > 80,000 p/m 4.6 x 250 mm: > 70,000 p/m	1 mL/min (7.5 mm ID): ~ 50 bar (725 psi) per 300 mm 0.3 mL/min (4.6 mm ID): ~ 42 bar (609 psi) per 250 mm (THF @ 20°C)	7.5 mm ID: 1.5 mL/min 4.6 mm ID: 0.5 mL/min	180 bar (2611 psi)	110°C



PLgel MIXED Gel Calibration Curves

MIXED gel calibration curves are designed to be linear over a specified molecular weight range, ensuring that the same degree of resolution is achieved across the full operating range of the column. The particle size of the packing and porosity of a particular MIXED gel column are carefully matched to the MW range and application, thus optimizing performance and eliminating the effects of shear degradation. Resolution in GPC is controlled by the slope of the calibration curve and the particle size of the packing material. Agilent has scientifically determined the minimum number of MIXED gel columns required to perform accurate MWD determinations based on specific resolution (Rsp). Thus you can have complete confidence in the accuracy and precision of the calculated data.



950

PLgel MIXED Columns

Description	Size (mm)	Part No.
PLgel 20 µm MIXED-A	7.5 x 300	PL1110-6200
PLgel 10 µm MIXED-B	7.5 x 300	PL1110-6100
PLgel 5 µm MIXED-C	7.5 x 300	PL1110-6500
PLgel 5 µm MIXED-D	7.5 x 300	PL1110-6504
PLgel 3 µm MIXED-E	7.5 x 300	PL1110-6300

PLgel MIXED Guards

Size (mm)	Particle Size (μm)	Part No.
7.5 x 50	20	PL1110-1220
7.5 x 50	10	PL1110-1120
7.5 x 50	5	PL1110-1520
7.5 x 50	3	PL1110-1320

PLgel MIXED-LS Columns

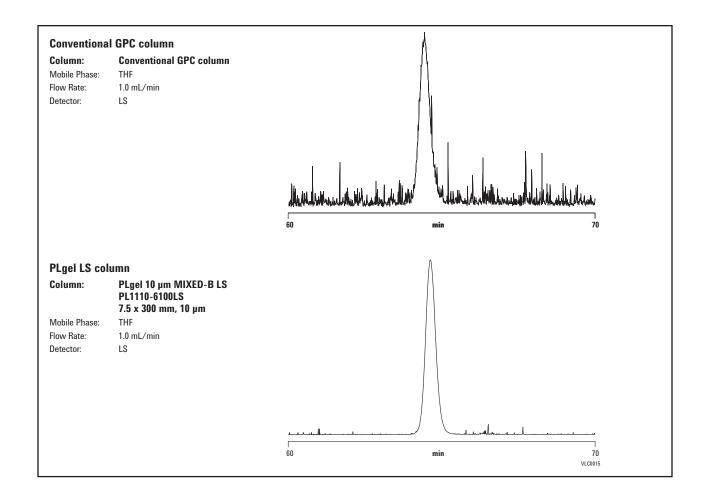
- Obtain an instant improvement in data quality
- No need for conditioning, saving time and solvent costs
- Maximize the potential of light scattering detectors

The PLgel MIXED-LS series is a PS/DVB packing using an innovative proprietary suspension polymerization technique to virtually eliminate nano-particle leakage. A startling improvement is achieved immediately in the quality of light scattering data obtained with PLgel MIXED-LS columns in place of conventional GPC columns. The light scattering chromatograms shown here were obtained after flushing the columns for one hour in THF at 1 mL/min. A polystyrene standard (Mp 210,000) was injected at 1 mg/mL in order to illustrate the dramatic improvement in signal-to-noise with the PLgel MIXED-LS column.

The performance of PLgel MIXED-LS columns has been matched to PLgel 20 μm MIXED-A and PLgel 10 µm MIXED-B columns in terms of calibration, column efficiency, wide solvent compatibility and operating temperature. MIXED-LS are also ideal for online viscosity detection, minimizing the risk of capillary blockage, and can be used with regular PLgel guard columns that are packed with rigid low pore size gels with no particle bleed.

PLgel MIXED-LS Columns

Description	Size (mm)	Linear MW Operating Range (g/mol) (PS)	Guaranteed Efficiency (p/m)	Part No.
PLgel 10 µm MIXED-B LS	7.5 x 300	500-10,000,000	> 35,000	PL1110-6100LS
PLgel 10 µm guard	7.5 x 50			PL1110-1120
PLgel 20 µm MIXED-A LS	7.5 x 300	2,000-40,000,000	> 17,000	PL1110-6200LS
PLgel guard 20 µm	7.5 x 50			PL1110-1220



PLgel MiniMIX Columns

- Use about 70% less solvent and save money
- Store less solvent and increase operator safety
- High performance comparable to Agilent's conventional ID columns

For reduced solvent cost and consumption, use industry standard PLgel MiniMIX mixed gel columns in 250 x 4.6 mm narrow bore dimensions. These narrow bore columns offer high performance, excellent solvent compatibility and mechanical stability. PLgel MiniMIX columns can be used with conventional GPC equipment.

To maintain the same linear velocity through the column, the volumetric flow rate must be reduced to 0.3 mL/min in line with the column cross sectional area, resulting in significantly lower solvent consumption. Sample loading should also be scaled down in line with reduced column volume, and system dead volume should be minimized to avoid excessive band broadening.

PLgel MiniMIX Columns

Description	Size (mm)	Linear MW Operating Range (g/mol) (PS)	Guaranteed Efficiency (p/m)	Part No.
PLgel 20 µm MiniMIX-A	4.6 x 250	2,000-40,000,000	> 17,000	PL1510-5200
PLgel 20 µm MiniMIX-A guard	4.6 x 50			PL1510-1200
PLgel 10 µm MiniMIX-B	4.6 x 250	500-10,000,000	> 35,000	PL1510-5100
Plgel 10 µm MiniMIX-B guard	4.6 x 50			PL1510-1100
PLgel 5 µm MiniMIX-C	4.6 x 250	200-2,000,000	> 50,000	PL1510-5500
PLgel 5 µm MiniMIX-C guard	4.6 x 50			PL1510-1500
PLgel 5 µm MiniMIX-D	4.6 x 250	200-400,000	> 50,000	PL1510-5504
PLgel 5 µm MiniMIX-D guard	4.6 x 50			PL1510-1504
PLgel 3 µm MiniMIX-E	4.6 x 250	up to 30,000	> 70,000	PL1510-5300
PLgel 3 µm MiniMIX-E guard	4.6 x 50			PL1510-1300

954

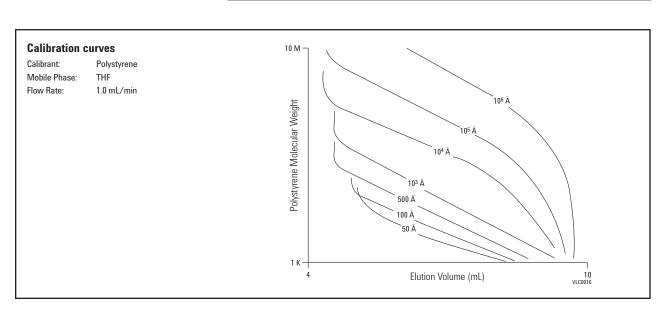
PLgel Individual Pore Size Columns

- Very high efficiency improves productivity
- Choose the optimum column for a perfect match of performance and application
- Fast analysis with fewer columns saves time and money

Individual pore size GPC columns offer high resolution over a specific molecular weight range. The linear portion of the calibration curve, where the slope is at its shallowest, defines the MW region over which optimum resolution will be achieved.

PLgel Individual Pore Size Columns

Size (mm)	Particle Size (µm)	Pore Size (Å)	Linear MW Operating Range (g/mol) (PS)	Guaranteed Efficiency (p/m)	Part No.
7.5 x 300	3	100	up to 4,000	> 100,000	PL1110-6320
7.5 x 300	5	50	up to 2,000	> 60,000	PL1110-6515
7.5 x 300	5	100	up to 4,000	> 60,000	PL1110-6520
7.5 x 300	5	500	500-30,000	> 60,000	PL1110-6525
7.5 x 300	5	10 ³	500-60,000	> 50,000	PL1110-6530
7.5 x 300	5	104	10,000-600,000	> 50,000	PL1110-6540
7.5 x 300	5	105	60,000-2,000,000	> 50,000	PL1110-6550
7.5 x 300	10	50	up to 2,000	> 35,000	PL1110-6115
7.5 x 300	10	100	up to 4,000	> 35,000	PL1110-6120
7.5 x 300	10	500	500-30,000	> 35,000	PL1110-6125
7.5 x 300	10	103	500-60,000	> 35,000	PL1110-6130
7.5 x 300	10	104	10,000-600,000	> 35,000	PL1110-6140
7.5 x 300	10	10 ⁵	60,000-2,000,000	> 35,000	PL1110-6150
7.5 x 300	10	10 ⁶	600,000-10,000,000	> 35,000	PL1110-6160



PLgel Preparative Columns

- Excellent column efficiency provides optimum resolution
- High loading can isolate mg amounts for further study
- Over 10 times scale up permits efficient quantification

Preparative GPC is generally employed to fractionate polymers, isolate components in a polymer formulation or simplify mixtures of relatively small molecules in complex matrices. Mixtures of materials are easily separated on the basis of size, preferably in a low boiling organic solvent. They are then collected as a series of discrete fractions and isolated by simple evaporation of the solvent.

PLgel preparative columns are packed with the same rigid, high performance media as the analytical columns. The 10 µm particle provides high column efficiency (> 25,000 p/m) for optimum resolution and loading characteristics. PLgel 25 mm ID preparative columns offer over 10 times scale-up compared to the 7.5 mm analytical columns. The increased ID and column volume permit even higher loading. With low molecular weight materials, sample concentration can also be significantly increased, enabling production of milligram quantities of very pure material. The actual loading is ultimately controlled by the sample and its molecular weight.

PLgel Preparative Columns

		Pore Size	Linear MW Operating Range	
Size (mm)	Particle Size (µm)	(Å)	(g/mol) (PS)	Part No.
25 x 300	10	50	up to 2,000	PL1210-6115
25 x 300	10	10	up to 4,000	PL1210-6120
25 x 300	10	500	500-30,000	PL1210-6125
25 x 300	10	103	500-60,000	PL1210-6130
25 x 300	10	104	10,000-600,000	PL1210-6140
25 x 300	10	10 ⁵	60,000-2,000,000	PL1210-6150
25 x 300	10	10 ⁶	600,000-10,000,000	PL1210-6160
MIXED-B	10		500-10,000,000	PL1210-6100
25 x 300				
MIXED-D	10		200-400,000	PL1210-6104
25 x 300				
Prep guard				PL1210-1120
25 x 25				

Columns for Special GPC/SEC Applications

EnviroPrep

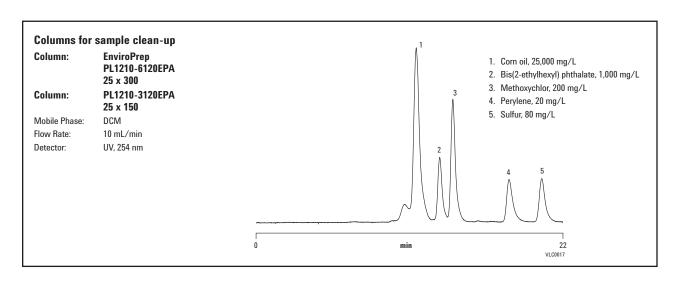
- High sample loading ensures effective trace analysis
- Simple clean-up procedure saves sample preparation costs
- Optimized particle size distribution provides high resolution

EnviroPrep columns permit a simple, one stage clean-up as part of a methodology to determine pesticides in many organic matrices. The higher molecular weight fractions such as lipids, polymers, natural resins and dispersed high molecular weight components are easily eliminated in the GPC analysis.

Preparative GPC for soil extract clean-up is described in EPA Method 3640A using 300 x 25 mm and 150 x 25 mm columns to give higher sample loading and fraction yields, which is particularly useful for low levels of pollutants. Low pore size EnviroPrep columns are ideal for this method. The columns have 10 μ m particles with 100Å pore sizes for high resolution, with an exclusion limit of 4000 MW. The preparative columns offer good resolution and high loading through optimization of the particle size distribution.

EnviroPrep

Size (mm)	Part No.
21.2 x 150	PL1E10-3120EPA
25 x 150	PL1210-3120EPA
21.2 x 300	PL1E10-6120EPA
25 x 300	PL1210-6120EPA



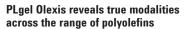
PLgel Olexis

- Optimized design for polyolefin analysis
- High temperature capability
- High resolution with no damage from sample shear provides clean separations

PLgel Olexis is designed for the analysis of very high molecular weight polymers, specifically polyolefins. The column resolves up to 100,000,000 g/mol (polystyrene in THF), and is packed with 13 µm particles to optimize efficiency and resolution without the risk of sample shear degradation during analysis. The packing of PLgel Olexis has the mechanical stability and robustness expected from a PLgel column, and so it is able to operate up to 220°C for the analysis of highly crystalline materials.

PLgel Olexis

Description	Size (mm)	Part No.
PLgel Olexis	7.5 x 300	PL1110-6400
PLgel Olexis guard	7.5 x 50	PL1110-1400



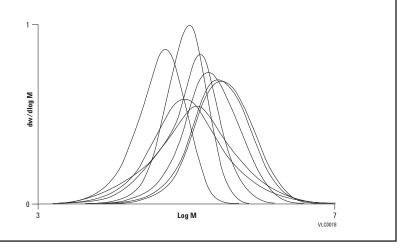
Column: 3 x PLgel Olexis, 7.5 x 300 mm

PL1110-6400

Mobile Phase: Trichlorobenzene + 0.0125% BHT

Flow Rate: 1.0 mL/min Injection Volume: 200 µL Temperature: 160°C

PL-GPC 220 (RI) Detector:



958

PL HFIPgel

- Optimized separation range delivers high performance with no artifacts
- · Highly durable packing prolongs column lifetime
- Low operating pressure reduces system wear and unnecessary downtimes

Hexafluoroisopropanol (HFIP) is used as a solvent in GPC for the analysis of important industrial polymers such as polyesters, polyamides and polylactide/glycolide copolymers. For greatly improved performance in extremely polar solvents such as HFIP and trifluoroethanol, we have developed novel "multipore" technology to produce PL HFIPgel, a PS/DVB packing featuring a monodisperse particle size, high pore volume and high resolution.

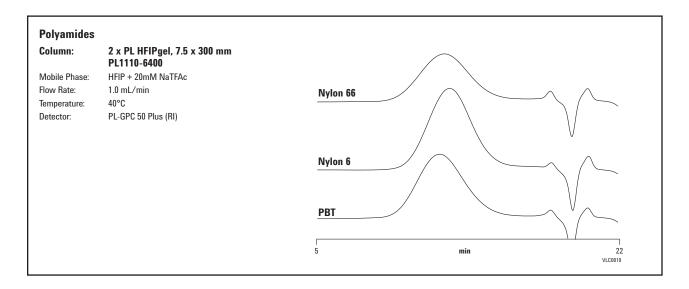
Using PL HFIPgel avoids issues associated with conventional packing and HFIP, such as excessive curvature of calibration curves, dislocations/shoulders on peaks for polydisperse samples and poor resolution in the low MW region.

Column efficiency is guaranteed > 30,000 p/m and the columns are very durable, with a maximum operating pressure of 145 bar (2030 psi). They are packed and tested in methanol but shipped ready-to-use in HFIP.

PL HFIPgel columns with 7.5 mm ID normally operate at 1 mL/min. However, the 4.6 mm ID columns run at 0.3 mL/min, providing a 70% reduction in solvent consumption with consequent savings in the cost of buying and disposing of solvents.

PL HFIPgel

Description	Size (mm)	Part No.
PL HFIPgel	4.6 x 250	PL1514-5900HFIP
PL HFIPgel	7.5 x 300	PL1114-6900HFIP
PL HFIPgel guard	7.5 x 50	PL1114-1900HFIP
PL HFIPgel guard	4.6 x 50	PL1514-1900HFIP



PL Rapide

- Analysis in less than ten minutes saves time
- · Significantly increased sample throughput improves efficiency
- · Reduced solvent consumption and disposal costs save money
- Available in L, M and H versions for low, medium and high molecular weights; available in F version for flow injection analysis

Rapid GPC is an excellent tool for screening polymer MWD for trend analysis. Short PL Rapide columns reduce analysis times while maintaining the excellent solvent compatibility and mechanical stability of all GPC columns from Agilent.

PL Rapide columns are ideal for high speed applications such as high throughput screening, process monitoring, or tracking changes in MW distributions, where time is the most critical factor in the analysis. Packed with high quality gels, these columns cover the complete spectrum of molecular weights and are available for the analysis of both organic and water soluble polymers. Key features include high pore volume and high resolution packing materials, no special system requirements, choice of molecular weight resolving range, wide solvent compatibility, and excellent mechanical stability.

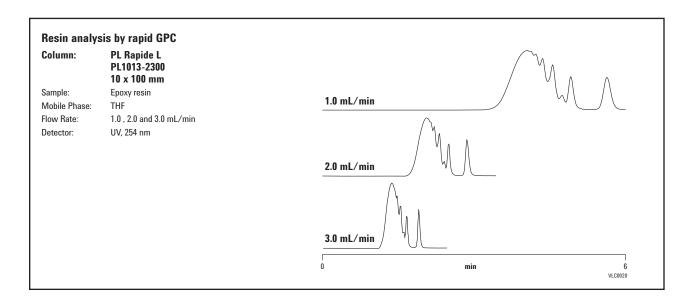
Tips & Tools

Agilent offers a variety of e-Seminars and on-site training to help you learn how to be a more effective chromatographer.

For more information, visit www.agilent.com/chem/education

PL Rapide

Description	Size (mm)	MW Range (g/mol)	Guaranteed Efficiency (p/m)	Part No.
PL Rapide H	7.5 x 150	500-10,000,000	> 35,000	PL1113-3100
	10 x 100			PL1013-2100
PL Rapide M	7.5 x 150	200-2,000,000	> 60,000	PL1113-3500
	10 x 100			PL1013-2500
PL Rapide L	7.5 x 150	200-400,000	> 80,000	PL1113-3300
	10 x 100			PL1013-2300
PL Rapide F	7.5 x 150	up to 4,500	> 55,000	PL1113-3120
	10 x 100	up to 4,000	> 40,000	PL1013-2120
PL Rapide Aqua H	7.5 x 150	100-10,000,000	> 35,000	PL1149-3800
	10 x 100			PL1049-2800
PL Rapide Aqua L	7.5 x 150	100-30,000	> 35,000	PL1120-3830
	10 x 100			PL1020-2830



PolarGel

- · Medium polarity surface and high mechanical stability
- Operate in a wide range of solvents and solvent combinations
- Available in two resolving ranges, PolarGel-L and PolarGel-M

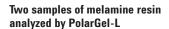
The PolarGel range is ideal for use with polar solvents, such as dimethyl formamide (DMF) and dimethyl sulfoxide (DMSO), and for solvent combinations such as tetrahydrofuran with water. These eluents are very useful in GPC/SEC to separate polar materials, such as polar resins, modified polysaccharides or complex polar polymers that are difficult to analyze in traditional SEC solvents, such as tetrahydrofuran alone. PolarGel-L is used for low molecular weight polar polymers and PolarGel-M for high MW polar polymers.

With polar polymers, highly polar groups can lead to non-specific interactions and secondary separation mechanisms when using polar solvents and traditional non-polar styrene/divinylbenzene columns. Additives and/or column conditioning are normally required to reduce these interactions. PolarGel has no need for these interventions, and also avoids the interactions and secondary effects that produce chromatogram distortions.

These PolarGel "mixed bed" columns have a medium polarity surface and high mechanical stability. They are capable of operating in a wide range of solvents and solvent combinations, greatly enhancing your ability to analyze polar polymers that are not necessarily water soluble. PolarGel is available in two resolving ranges to meet your precise requirements.

PolarGel

Description	Size (mm)	Part No.
PolarGel-L	7.5 x 300	PL1117-6830
PolarGel-L guard	7.5 x 50	PL1117-1830
PolarGel-L repair gel		PL1417-0830
PolarGel-M	7.5 x 300	PL1117-6800
PolarGel-M guard	7.5 x 50	PL1117-1800
PolarGel-M repair gel		PL1417-0800



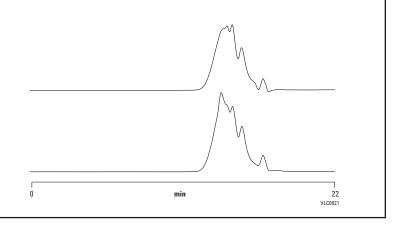
2 x PolarGel-L, 300 x 7.5 mm Column:

PL1117-6830

Dimethylacetamide + 0.1% LiBr Mobile Phase:

Flow Rate: 1.0 mL/min Injection Volume: 100 µL

Agilent PL-GPC 220 (RI) Detector:



Excellent separation of two phenol formaldehyde resins with PolarGel-M

Column: 2 x PolarGel-M, 300 x 7.5 mm

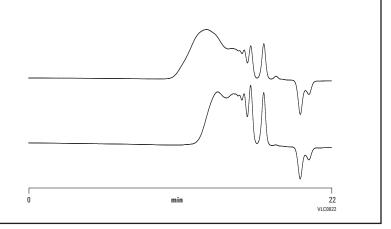
PL1117-6800

Mobile Phase: 0.2% (w/v) DMF & 0.1% LiBr to reduce

sample aggregation

Flow Rate: 1.0 mL/min Injection Volume: 100 μL

Agilent PL-GPC 50 (RI) Detector:



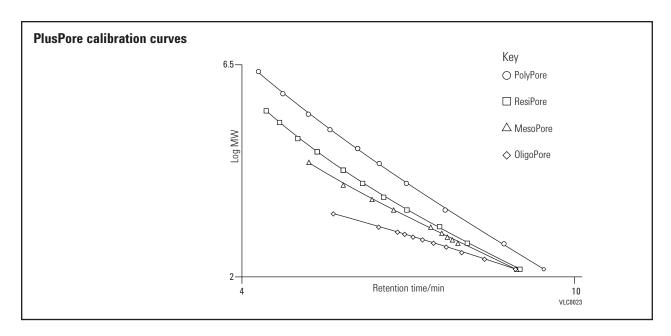
964

PlusPore

The PlusPore range has an increased pore volume that provides high resolution for specific applications. The high stability media permits the use of a wide range of organic solvents with accuracy and precision so that there is no distortion of the MW distribution shape.

The PlusPore series of columns has been specifically designed for high resolution GPC, and represents the very latest in GPC column technology. These novel packing materials are based on the industry standard, highly cross-linked polystyrene/divinylbenzene (PS/DVB), for the widest applicability and solvent compatibility. Each is made using a novel polymerization process to produce particles that exhibit a specific, controlled pore structure for optimum GPC performance. Typical applications include resins, condensation polymers, prepolymers, and oligomers.

For high resolution polymer analysis, the PolyPore, ResiPore, MesoPore and OligoPore columns of the PlusPore product series exhibit a wide pore size distribution with near linear calibration curves covering an extended molecular weight range. These so-called "multipore" structures have increased pore volume compared to regular PS/DVB packing materials. This results in very high resolution GPC columns designed for specific application areas. The highly cross-linked porous particles provide excellent chemical and physical stability and permit easy transfer across the full range of organic solvents with little change in the shape of the calibration curve or the efficiency of the columns. As this multipore column technology does not require the combination of individual pore size packing materials, the result is high accuracy and precision without any artifacts in the shape of the molecular weight distribution.



PlusPore Selection Guide					
Column	MW Range (g/mol) (PS)	Nominal Particle Size (µm)	Typical Efficiency (p/m)	Recommended Calibrants	Frit Porosity (µm)
PolyPore	200-2,000,000	5	> 60,000	EasiCal PS-1or EasiVial PS-H	2
ResiPore	200-400,000	3	> 80,000	EasiCal PS-2 or EasiVial PS-M	2
MesoPore	up to 25,000	3	> 80,000	Polystyrene S-L-10 Kit	2
OligoPore	up to 4,500	6	> 55,000	Polystyrene S-L2-10 Kit	2

966

PolyPore

- Routine polymer analysis with very high resolution
- Wide operating range simplifies column choice
- Low particle size extracts maximum information from the analyte

PolyPore columns have been specifically developed to give unrivaled resolution for the analysis of polymers with broad molecular weight distributions. With a wide operating range covering many decades of molecular weight, PolyPore columns combine a low 5 μ m particle size with extremely high pore volume to give the highest possible resolution, ensuring the most detailed information possible from your analysis.

PolyPore

Description	Size (mm)	Part No.
PolyPore	7.5 x 300	PL1113-6500
PolyPore guard	7.5 x 50	PL1113-1500

Tips & Tools

More information is a click away. We have a variety of educational primers, application notes, maintenance guides, and literature available from Agilent for free.

To learn more, visit www.agilent.com/chem/OnlineLibrary

Comparison of PolyPore with conventional individual pore size GPC columns

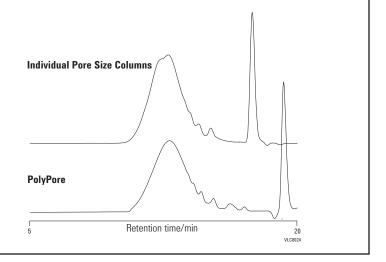
2 x PolyPore, 300 x 7.5 mm Column:

PL1113-6500

High MW Resin Sample:

Mobile Phase: THF Flow Rate: 1.0 mL/min Injection Volume: 100 μL

Agilent PL-GPC 50 (RI) Detector:



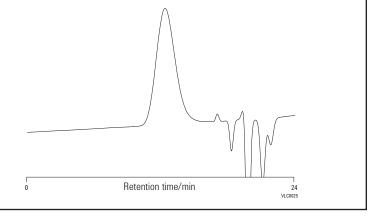
Polymethylmethacrylate in DMF

2 x PolyPore, 7.5 x 300 mm Column:

PL1113-6500

Commercial PMMA Sample: Mobile Phase: DMF + 0.1% LiBr Flow Rate: 1.0 mL/min 80°C Temperature: Injection Volume: 100 µL

Agilent PL-GPC 50 (RI) Detector:



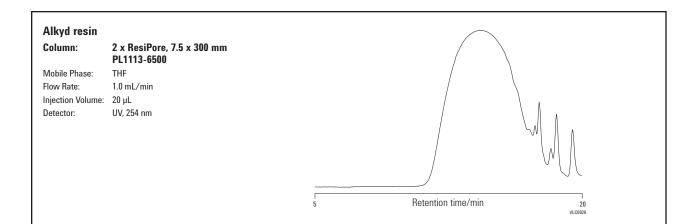
ResiPore

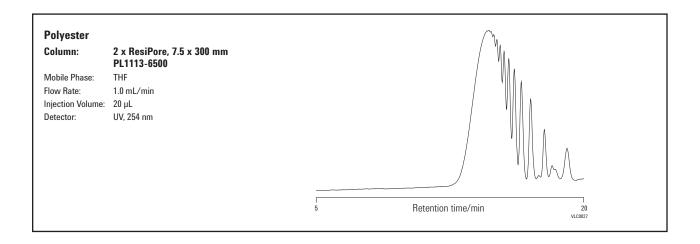
- Efficient separation of complex molecular weight distributions
- Reveals oligomer content to provide a true representation of the sample
- High pore volume extracts maximum information from the analyte

ResiPore columns are the ideal choice for the analysis of resins and condensation polymers with complex molecular weight distributions that include oligomer content. By combining a low 3 μ m particle size and high pore volume, high efficiency ResiPore columns offer maximum resolution of these intermediate molecular weight polymers.

ResiPore

Description	Size (mm)	Part No.
ResiPore	7.5 x 300	PL1113-6300
ResiPore guard	7.5 x 50	PL1113-1300





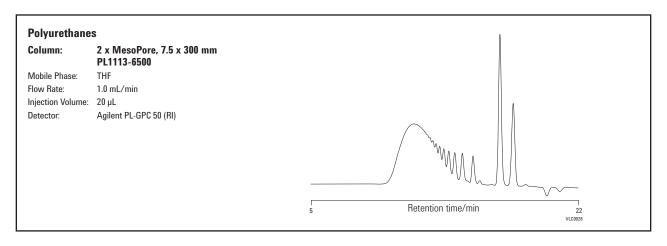
MesoPore

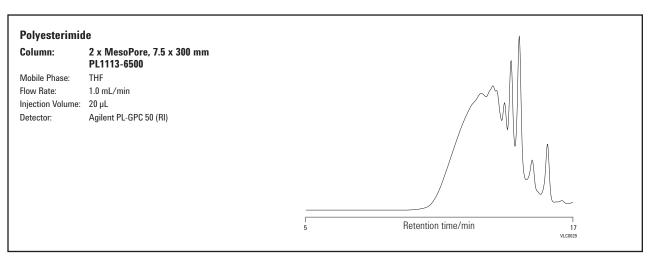
- Full solvent compatibility with no detrimental effect on efficiency
- Low particle size extracts maximum information from the analyte
- No MWD dislocations so the distribution is an accurate representation of the sample

MesoPore columns have been specifically designed to provide optimum results in the analysis of prepolymers, i.e. polymeric materials with a large oligomeric component. By combining a 3 μm particle size with high pore volume, MesoPore columns give the highest resolution separations for the analysis of low molecular weight polymers, such as prepolymers, resins, polyols and siloxanes.

MesoPore

Description	Size (mm)	Part No.
MesoPore	7.5 x 300	PL1113-6325
MesoPore guard	7.5 x 50	PL1113-1325





OligoPore

- Near linear calibration curve for best accuracy and precision
- Very stable media allows for a wide choice of solvents
- Isolation of individual fractions reveals more information from whole samples

OligoPore columns have been developed from an innovative new media that exhibits significantly increased pore volumes compared to conventional low pore size GPC columns. The outcome is higher resolution in the oligomeric region. The 300 x 25 mm preparative column offers high resolution at greatly increased loading for effective isolation of individual components. Oligomer fractions collected from the OligoPore preparative column can then be re-injected on analytical columns to check for the purity of the fractions and for comparison with the whole sample.

OligoPore

Description	Size (mm)	Part No.
OligoPore	25 x 300	PL1213-6520
OligoPore	7.5 x 300	PL1113-6520
OligoPore guard	7.5 x 50	PL1113-1320

Tips & Tools

Don't forget, we have special offers throughout the year.

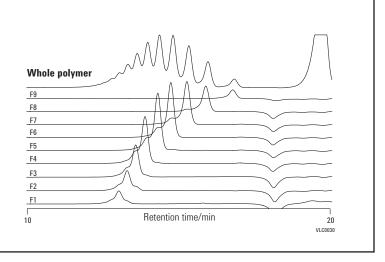
To learn more, visit www.agilent.com/chem/specialoffers

Analysis of low molecular weight polystyrene and oligomer fractions collected from OligoPore preparative columns

Column: 2 x OligoPore, 7.5 x 300 mm

PL1113-6500

Mobile Phase: THF
Flow Rate: 1.0 mL/min
Detector: UV



Analytical separation of low molecular weight polystyrene

Column: 2 x OligoPore, 7.5 x 300 mm

PL1113-6500

Mobile Phase: THF
Flow Rate: 1.0 mL/min
Loading: 0.2%, 100 mL

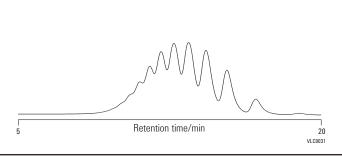
Detector: UV

Preparative separation of low molecular weight polystyrene

Column: 2 x OligoPore, 25 x 300 mm

PL1113-6500

Mobile Phase: THF
Flow Rate: 10.0 mL/min
Loading: 2.0%, 2 mL
Detector: UV



Retention time/min

Aqueous SEC of Polymers

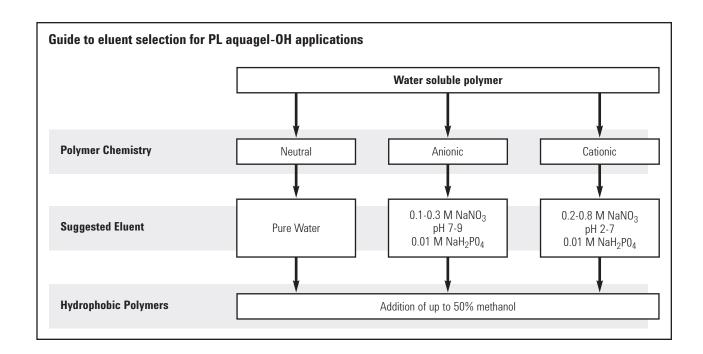
PL aquagel-OH SEC

Aqueous size exclusion chromatography (SEC) is widely used for the determination of molecular weight distributions of a variety of synthetic and naturally occurring water-soluble polymers, and separations of oligomers and small molecules. The requirement to eliminate ionic and hydrophobic effects makes aqueous SEC very demanding.

The PL aguagel-OH series provides a chemically and physically stable matrix for reliable agueous SEC separations. The columns are packed with macroporous copolymer beads with an extremely hydrophilic polyhydroxyl functionality. The "neutral" surface and the capability to operate across a wide range of eluent conditions provide for high performance analyses of compounds with neutral, ionic and hydrophobic moieties, alone or in combination. PL aquagel-OH is available for analytical and preparative applications.

Optimizing Conditions for Aqueous SEC with PL aquagel-OH Columns

Due to the complex nature of water-soluble polymers, it is often necessary to modify the eluent in order to avoid sample-to-sample and sample-to-column interactions which can result in poor aqueous SEC separations. The excellent stability of the PL aquagel-OH packing material allows the eluent to be tailored to suit the polymer, while retaining the high column efficiency. For ionic interactions, the eluent can be modified by the addition of salt and/or the adjustment of pH. For water soluble polymers with a hydrophobic character, only the addition of a weak organic solvent (methanol) is required to inhibit hydrophobic interactions.



Sample Type	Typical Applications	Recommended Column Sets	
Low MW polymers and oligomers	Surfactants, oligosaccharides, PEGs,	2 or 3 30, 20	
	lignosulfonates, polyacrylates	PL aquagel-OH 8 μm, or	
		PL aquagel-OH 20 5 μm, or	
		PL aquagel-OH MIXED-M 8 μm	
Polydisperse synthetic or naturally occurring polymers	Polysaccharides, PVA, cellulose derivatives, PEO, polyacrylic acid	2 or 3	
		PL aquagel-OH MIXED-H 8 μm, or	
		PL aquagel-OH 60/50/40 8 μm	
Very high MW polymers	Polyacrylamides, hyaluronic acids, CMC, starches, gums	PL aquagel-OH 60/50/40 15 µm in series	

Tips & Tools

Buffers in a stored column may crystallize and cause damage. Flush the column with water containing a small amount of sodium azide to prevent biological growth.


PL aquagel-OH Analytical

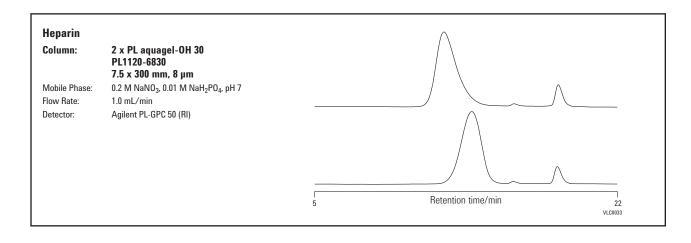
- Highly stable matrix ensures reliable separations, even with modified eluents
- MIXED columns cover a wide range of molecular weights, simplifying column selection
- Highly versatile for neutral, polar, anionic and cationic samples

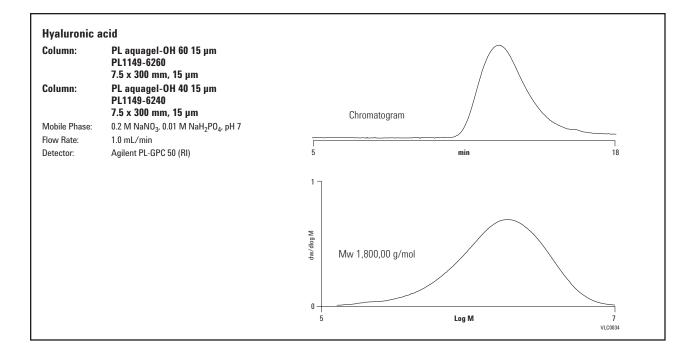
The PL aquagel-OH analytical series has a pH range of 2-10, compatibility with organic solvent (up to 50% methanol), mechanical stability up to 140 bar (2030 psi) and low column operating pressures.

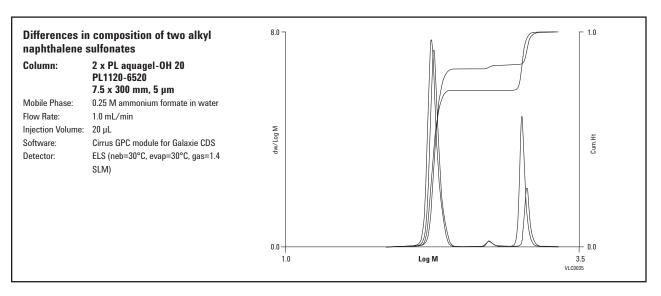
PL aquagel-OH Analytical

		MW Range	Guaranteed Efficiency	
Description	Size (mm)	(g/mol) (PEG/PEO)	(p/m)	Part No.
PL aquagel-OH 20 5 μm	7.5 x 300	100-20,000	> 55,000	PL1120-6520
PL aquagel-OH 20 8 μm	7.5 x 300	100-20,000	> 35,000	PL1149-6820
PL aquagel-OH 30 8 μm	7.5 x 300	100-30,000	> 35,000	PL1120-6830
PL aquagel-OH 40 8 μm	7.5 x 300	10,000-200,000	> 35,000	PL1149-6840
PL aquagel-OH 40 15 μm	7.5 x 300	10,000-200,000	> 15,000	PL1149-6240
PL aquagel-OH 50 8 μm	7.5 x 300	50,000-1,000,000	> 35,000	PL1149-6850
PL aquagel-OH 50 15 μm	7.5 x 300	50,000-1,000,000	> 15,000	PL1149-6250
PL aquagel-OH 60 8 μm	7.5 x 300	200,000 - > 10,000,000	> 35,000	PL1149-6860
PL aquagel-OH 60 15 μm	7.5 x 300	200,000 - > 10,000,000	> 15,000	PL1149-6260
PL aquagel-OH MIXED-H 8 µm	7.5 x 300	100-10,000,000	> 35,000	PL1149-6800
PL aquagel-OH MIXED-M 8 µm	7.5 x 300	100-10,000,000	> 35,000	PL1149-6801
PL aquagel-OH 10 µm guard	25 x 25			PL1249-1120
PL aquagel-OH 5 µm guard	7.5 x 50			PL1149-1530
PL aquagel-OH 8 µm guard	7.5 x 50			PL1149-1840









PL aquagel-OH Preparative

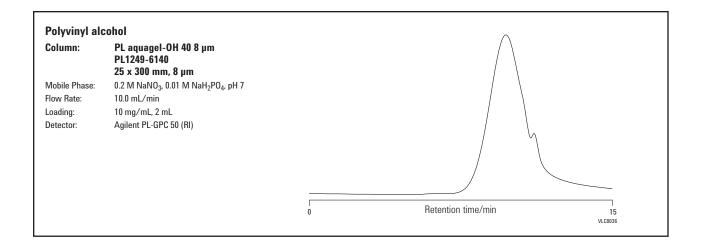
- Up to 10 times scale-up maximizes yield
- High loading maximizes sample throughput
- Carefully chosen particle size provides optimum resolution

Preparative SEC is used for the fractionation of a wide variety of water-soluble samples based on their size in solution. The technique is applied to the fractionation of disperse polymers or to isolate components in a polymer formulation.

Preparative PL aquagel-0H columns and associated guard columns enable rapid and convenient scale-up from analytical separations. The 25 mm ID prep column offers at least a 10 times scale-up in loading from the 7.5 mm ID analytical columns. Typically, a 10 mL/min flow rate results in a separation time of ten minutes with a 300 mm column. The columns are packed with the same robust macroporous particles as the analytical column range. The 8 μ m article size provides optimum resolution and loading characteristics with column efficiency > 20,000 plates/m.

PL aquagel-OH Preparative

		MW Range	
Description	Size (mm)	(g/mol) (PEG/PEO)	Part No.
PL aquagel-OH 30 8 μm	25 x 300	100-30,000	PL1220-6130
PL aquagel-OH 40 8 μm	25 x 300	10,000-200,000	PL1249-6140
PL aquagel-OH 50 8 μm	25 x 300	50,000-1,000,000	PL1249-6150
PL aquagel-OH MIXED 8 µm	25 x 300	100-10,000,000	PL1249-6100
PL aquagel-OH 10 µm guard	25 x 25		PL1249-1120



GPC Column Accessories

Description	Unit	Part No.
Frit removal tool for threaded columns only	1/pk	PL1310-0001
2 μm frit kit for threaded columns, 7.5 mm ID	5/pk	PL1310-0002
5 μm frit kit for threaded columns, 7.5 mm ID	5/pk	PL1310-0012
10 μm frit kit for threaded columns, 7.5 mm ID	5/pk	PL1310-0036
PLgel column repair gel, 10 μm	1/pk	PL1410-0101
PLgel column repair gel, 5 µm	1/pk	PL1410-0501
Column connecting nuts, 1/16 in. tube	5/pk	PL1310-0007
Tubing ferrules, 1/16 in. tube	5/pk	PL1310-0008
Connecting tubing, 10 cm length, 0.01 in. ID	10/pk	PL1310-0048
LDV intercolumn stainless steel connector	1/pk	PL1310-0005

980

Polymer Standards for GPC/SEC

Polymer standards from Agilent are the ideal reference materials for generating accurate, reliable GPC/SEC column calibrations, with the assurance of the ISO 9001:2000 quality standard. Additional applications for our highly characterized homopolymers and copolymers exhibiting unique characteristics are as model polymers for research and analytical method development.

Agilent manufactures the highest quality polymer standards with extremely narrow polydispersity and the widest molecular weight range commercially available. These quality polymer standards are supplied with extensive characterization data utilizing a variety of independent techniques (e.g. light scattering and viscometry) and high performance GPC to verify polydispersity and assign that all important peak molecular weight (Mp).

Our comprehensive range of EasiVial, EasiCal and traditional calibration kits has been specifically designed to cover all molecular weight ranges for organic and aqueous GPC/SEC applications. We provide you with the widest choice to maximize your specific characterization needs. In addition, we supply other polymers as individual molecular weights, and broad distribution polymers for system validation or broad standard calibration procedures.

Calibration Kits

Agilent offers a wide range of polymer standards kits for conventional GPC/SEC column calibration or for calibrating light scattering and viscometry detectors. The kits are in boxed sets of ten different polymer standards covering a particular molecular weight range, to be used with organic and aqueous, medium polarity and polar solvents. Every individual polymer has its own Certificate of Analysis of the analytical conditions and values, such as Mp needed for constructing a calibration plot. The polymers are chosen to give equidistant calibration points on a logarithmic MW scale, providing a more uniform calibration curve.

Individual Polymer Molecular Weights

We design our individual standards to have the narrowest molecular weight distribution commercially available. Additionally, they cover the widest molecular weight range, from 162-15 million MW. The current polystyrene nominal molecular weight of 15 million MW has a polydispersity ≤1.10. These standards are generally available in 1, 5 and 10 g quantities, and each comes with its own Certificate of Analysis detailing analysis conditions and relevant data.

GPC/SEC Standards Selection Guide					
Polymer Type	Individual MW	Calibration Kits	EasiCal	EasiVial	Type of GPC/SEC
Polystyrene	*	*	•	*	Organic
Polymethylmethacrylate	*	*		*	Organic
Polyethylene	*	*			Organic
Polyethylene glycol (PEG)	*	*		*	Organic/Aqueous
Polyethylene oxide (PEO)	*	*		•	Organic/Aqueous
Pullulan polysaccharide	*	*			Organic/Aqueous
Polyacrylic acid Na salt	*	*			Aqueous

FasiVial

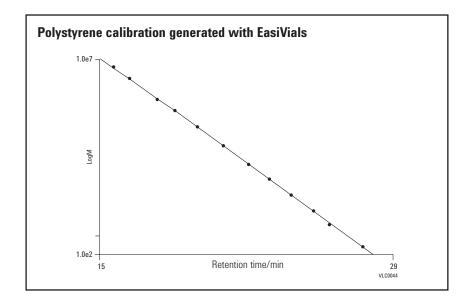
- Eliminates tedious weighing procedures to improve calibration accuracy
- Reduces solvent dispensing to limit risks associated with handling solvents
- · For conventional and multi-detector GPC to maximize applicability

For organic and aqueous GPC/SEC column calibration, this premier product is the quickest and most convenient method to deliver an accurate 12-point column calibration.

The key to achieving baseline separation from polymer mixtures, therefore eliminating doubt and errors, is in selecting only the narrowest polydispersity polymers. This is where Agilent polymer standards excel and deliver, as shown in the chromatograms.

The EasiVial standards kit is a pre-prepared, time saving product for rapid and reliable GPC column calibration. EasiVial kits contain three vials, each with a mixture of four accurately pre-weighed polymer standards, providing a 12-point GPC calibration in just three injections. The mass of each polymer in the vial is accurately known, so that upon addition of a fixed volume of eluent, the solution is prepared at a precise concentration. EasiVial is ideal for both conventional and multi-detector GPC calibration. Simply prepare and manually inject, or transfer to autosampler vials, or place directly into a compatible autosampler.

Every EasiVial kit contains 30 vials (ten of each type) that are color-coded for easy identification and are available in 4 or 2 mL vials making them suitable for most autosamplers. The kits are available for polystyrene (PS), polymethylmethacrylate (PMMA), polyethylene glycol/oxide (PEG/PEO) and polyethylene glycol (PEG). For added value, a Tri-Pack (90 vials) is offered, extending reproducibility.



EasiVial Pre-weighed Calibration Kits

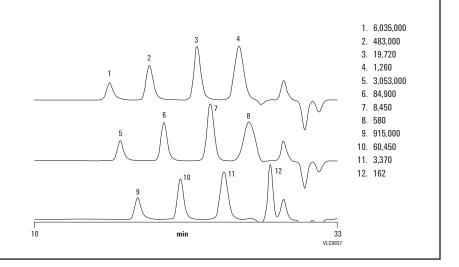
Lasiviai i ie-vvei				
Description	Range of Nominal Mp (g/mol)	Vial Volume (mL)	Unit	Part No.
EasiVial PEG/PE0	100-1,200,000	2	30/pk	PL2080-0201
EasiVial PEG/PE0	100-1,200,000	4	30/pk	PL2080-0200
EasiVial PEG	106-35,000	2	30/pk	PL2070-0201
EasiVial PEG	106-35,000	4	30/pk	PL2070-0200
EasiVial PM	600-2,000,000	2	30/pk	PL2020-0201
EasiVial PM	600-2,000,000	4	30/pk	PL2020-0200
EasiVial PS-H	162-6,000,000	2	30/pk	PL2010-0201
EasiVial PS-H	162-6,000,000	4	30/pk	PL2010-0200
EasiVial PS-M	162-400,000	2	30/pk	PL2010-0301
EasiVial PS-M	162-400,000	4	30/pk	PL2010-0300
EasiVial PS-L	162-40,000	2	30/pk	PL2010-0401
EasiVial PS-L	162-40,000	4	30/pk	PL2010-0400
PEG/PEO Tri-Pack		2	90/pk	PL2080-0202
PEG/PEO Tri-Pack		4	90/pk	PL2080-0203
PEG Tri-Pack		2	90/pk	PL2070-0202
PEG Tri-Pack		4	90/pk	PL2070-0203
PMMA Tri-Pack		2	90/pk	PL2020-0202
PMMA Tri-Pack		4	90/pk	PL2020-0203
PS-H Tri-Pack		2	90/pk	PL2010-0202
PS-H Tri-Pack		4	90/pk	PL2010-0203
PS-L Tri-Pack		3	90/pk	PL2010-0402
PS-L Tri-Pack		4	90/pk	PL2010-0403



3 x PLgel MIXED-B, 10 μm

PL1110-6100 7.5 x 300 mm, 10 µm

Mobile Phase: Flow Rate: 1.0 mL/min Temperature: 40°C Detector: PL-GPC 220 (RI)



984

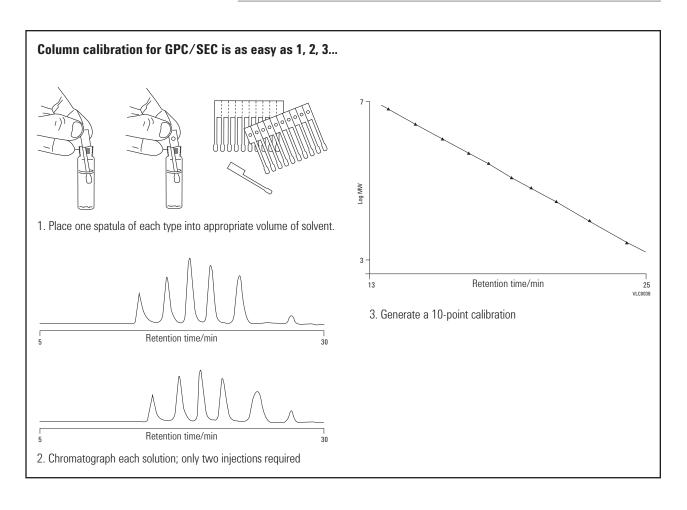
EasiCal

- · Easy three-step process with no fuss
- · Cost-effective format saves money
- · Only two injections for improved productivity

The EasiCal system for organic solvents consists of two different combs, each with ten detachable spatulas, supporting a mixture of five polymer standards. The thin film of polymer (approximately 5 mg) on the tip of the PTFE spatulas rapidly dissolves when immersed in eluent to provide two GPC/SEC calibration solutions. A single pack provides ten spatulas of each type, with MWs selected to provide equidistant calibration points for greater accuracy.

EasiCal Pre-prepared Polystyrene Kits

Description	Range of Nominal Mp (g/mol)	Unit	Part No.
Polystyrene PS-1	580-7,500,000	1/pk	PL2010-0501
		5/pk	PL2010-0505
Polystyrene PS-2	580-400,000	1/pk	PL2010-0601
		5/pk	PL2010-0605



Polystyrene

- Compatible with most organic solvents
- Certificate of Analysis meets international protocols
- Calibration capability for virtually all applications

Polystyrene standards are the first choice for many organic solvents, either for conventional GPC column calibration or for calibrating light scattering and viscosity detectors. Our organic polymers cover a range from 162-15 million MW, with MWs selected to provide equidistant calibration points for greater accuracy. Every kit contains 0.5 g of ten different molecular weight standards.

Calibration Kits

Description	Range of Nominal Mp (g/mol)	Part No.
S-H-10, 10 x 0.5 g	300,000-15,000,000	PL2010-0103
S-H2-10, 10 x 0.5 g	1,000-15,000,000	PL2010-0104
S-M-10, 10 x 0.5 g	580-3,000,000	PL2010-0100
S-M2-10, 10 x 0.5 g	580-300,000	PL2010-0102
S-L-10, 10 x 0.5 g	162-20,000	PL2010-0101
S-L2-10, 10 x 0.5 g	162-4,500	PL2010-0105

Tips & Tools

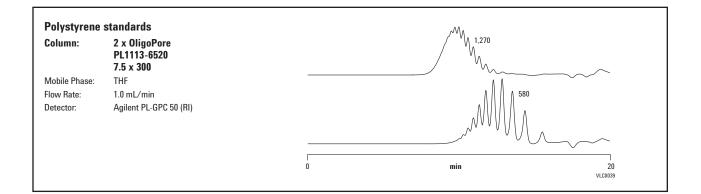
More information is a click away. We have a variety of educational primers, application notes, maintenance guides, and literature available from Agilent for free.

To learn more, visit www.agilent.com/chem/OnlineLibrary

986

Individual Polymer Molecular Weights

Polymer Nominal Mp (g/mol)	Nominal Mw/Mn	1 g Part No.	5 g Part No.	10 g Part No.
162	1.00	PL2012-1001	PL2012-1005	PL2012-1010
370	1.11	PL2012-0001	PL2012-0005	PL2012-0010
580	1.11	PL2012-2001	PL2012-2005	PL2012-2010
1,000	1.09	PL2012-3001	PL2012-3005	PL2012-3010
1,300	1.07	PL2012-4001	PL2012-4005	PL2012-4010
2,000	1.05	PL2012-5001	PL2012-5005	PL2012-5010
3,000	1.04	PL2012-6001	PL2012-6005	PL2012-6010
5,000	1.03	PL2012-7001	PL2012-7005	PL2012-7010
7,000	1.04	PL2012-8001	PL2012-8005	PL2012-8010
10,000	1.02	PL2012-9001	PL2012-9005	PL2012-9010
20,000	1.02	PL2013-1001	PL2013-1005	PL2013-1010
30,000	1.02	PL2013-2001	PL2013-2005	PL2013-2010
50,000	1.03	PL2013-3001	PL2013-3005	PL2013-3010
70,000	1.03	PL2013-4001	PL2013-4005	PL2013-4010
100,000	1.02	PL2013-5001	PL2013-5005	PL2013-5010
130,000	1.01	PL2013-6001	PL2013-6005	PL2013-6010
200,000	1.05	PL2013-7001	PL2013-7005	PL2013-7010
300,000	1.03	PL2013-8001	PL2013-8005	PL2013-8010
500,000	1.03	PL2013-9001	PL2013-9005	PL2013-9010
700,000	1.03	PL2014-0001	PL2014-0005	PL2014-0010
1,000,000	1.05	PL2014-1001	PL2014-1005	PL2014-1010
1,500,000	1.04	PL2014-2001	PL2014-2005	PL2014-2010
2,000,000	1.04	PL2014-3001	PL2014-3005	PL2014-3010
2,500,000	1.05	PL2014-4001	PL2014-4005	PL2014-4010
4,000,000	1.04	PL2014-6001	PL2014-6005	PL2014-6010
7,000,000	1.04	PL2014-7001	PL2014-7005	PL2014-7010
10,000,000	1.06	PL2014-8001	PL2014-8005	PL2014-8010
15,000,000	1.06	PL2014-9001	PL2014-9005	PL2014-9010



Polymethylmethacrylate

- · Many solvent options increase applicability
- Stringent quality control improves performance
- · Proprietary manufacturing methods ensure consistent supply

Polymethylmethacrylate (PMMA) standards are extremely versatile as they can be used for organic GPC with a wide range of medium polarity eluents, such as tetrahydrofuran, toluene, methyl ethyl ketone, and ethyl acetate. They also work well with more polar organic eluents, for example dimethylformamide, dimethylacetamide, and hexafluoroisopropanol. The MWs are selected to provide equidistant calibration points for greater accuracy, covering from 600-1.5 million MW. Every kit contains 0.5 g of ten different molecular weight standards.

Calibration Kits

Description	Range of Nominal Mp (g/mol)	Part No.
M-L-10, 10 x 0.5 g	600-50,000	PL2020-0100
M-M-10, 10 x 0.5 g	1,000-1,500,000	PL2020-0101

Individual Polymer Molecular Weights

Polymer Nominal Mp (g/mol)	Nominal Mw/Mn	1 g Part No.	5 g Part No.	10 g Part No.
500	1.19	PL2022-2001	PL2022-2005	PL2022-2010
1,000	1.26	PL2022-3001	PL2022-3005	PL2022-3010
2,000	1.08	PL2022-5001	PL2022-5005	PL2022-5010
3,000	1.08	PL2022-6001	PL2022-6005	PL2022-6010
5,000	1.09	PL2022-7001	PL2022-7005	PL2022-7010
7,000	1.08	PL2022-8001	PL2022-8005	PL2022-8010
10,000	1.03	PL2022-9001	PL2022-9005	PL2022-9010
13,000	1.03	PL2023-0001	PL2023-0005	PL2023-0010
20,000	1.03	PL2023-1001	PL2023-1005	PL2023-1010
30,000	1.02	PL2023-2001	PL2023-2005	PL2023-2010
50,000	1.02	PL2023-3001	PL2023-3005	PL2023-3010
70,000	1.02	PL2023-4001	PL2023-4005	PL2023-4010
100,000	1.02	PL2023-5001	PL2023-5005	PL2023-5010
130,000	1.05	PL2023-6001	PL2023-6005	PL2023-6010
200,000	1.02	PL2023-7001	PL2023-7005	PL2023-7010
300,000	1.02	PL2023-8001	PL2023-8005	PL2023-8010
500,000	1.06	PL2023-9001	PL2023-9005	PL2023-9010
700,000	1.03	PL2024-0001	PL2024-0005	PL2024-0010
1,000,000	1.09	PL2024-1001	PL2024-1005	PL2024-1010
15,000,000	1.09	PL2024-2001	PL2024-2005	PL2024-2010



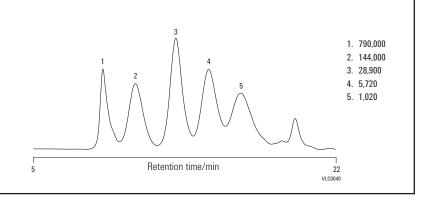
Column: 2 x PL HFIPge

2 x PL HFIPgel PL1114-6900HFIP 7.5 x 300

Mobile Phase: HFIP + 20 mM NaTFAc

Flow Rate: 1.0 mL/min
Temperature: 40°C

Detector: Agilent PL-GPC 50 (RI)



Polyethylene Glycol/Oxide

- Simple-to-use kit form
- Combines glycols and oxides to extend the MW range and cover more applications
- MWs selected to provide equidistant calibration points for greater accuracy

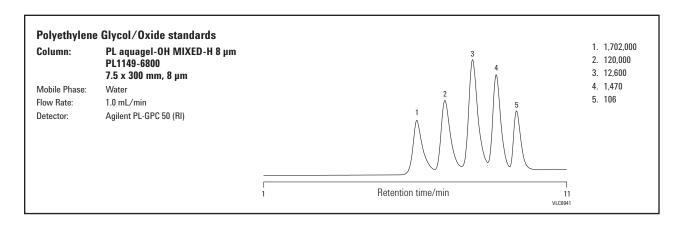
These hydrophilic polymers are suitable for both aqueous SEC and organic GPC using the majority of polar organic solvents. The oxides are available in high molecular weights, while the glycols cover the lower molecular weight range. The two types are chemically similar so they can be used together across a wider molecular weight range, with aqueous and organic polymers from 106-1 million MW. Every kit contains 0.2 g or 0.5 g of ten different molecular weight standards.

Calibration Kits

Description	Range of Nominal Mp (g/mol)	Part No.
PEG-10, 10 x 0.5 g	106-20,000	PL2070-0100
PEO-10, 10 x 0.5 g	20,000-1,000,000	PL2080-0101

Individual Polymer Molecular Weights

Polymer Nominal Mp (g/mol)	Nominal Mw/Mn	1 g Part No.	5 g Part No.	10 g Part No.
Polyethylene Glycol				
106	1.00	PL2070-1001	PL2070-1005	PL2070-1010
194	1.00	PL2070-2001	PL2070-2005	PL2070-2010
238	1.00	PL2071-2001	PL2071-2005	PL2071-2010
282	1.00	PL2071-3001	PL2071-3005	PL2071-3010
420	1.09	PL2070-3001	PL2070-3005	PL2070-3010
600	1.06	PL2070-4001	PL2070-4005	PL2070-4010
1,000	1.04	PL2070-5001	PL2070-5005	PL2070-5010
1,500	1.04	PL2070-6001	PL2070-6005	PL2070-6010
4,000	1.03	PL2070-7001	PL2070-7005	PL2070-7010
7,000	1.04	PL2070-8001	PL2070-8005	PL2070-8010
10,000	1.05	PL2070-9001	PL2070-9005	PL2070-9010
13,000	1.07	PL2071-0001	PL2071-0005	PL2071-0010
20,000	1.07	PL2071-1001	PL2071-1005	PL2071-1010
Polyethylene Oxide				
20,000	1.05	PL2083-1001	PL2083-1005	PL2083-1010
30,000	1.07	PL2083-2001	PL2083-2005	PL2083-2010
50,000	1.05	PL2083-3001	PL2083-3005	PL2083-3010
70,000	1.05	PL2083-4001	PL2083-4005	PL2083-4010
100,000	1.06	PL2083-5001	PL2083-5005	PL2083-5010
130,000	1.07	PL2083-6001	PL2083-6005	PL2083-6010
200,000	1.07	PL2083-7001	PL2083-7005	PL2083-7010
300,000	1.07	PL2083-8001	PL2083-8005	PL2083-8010
500,000	1.06	PL2083-9001	PL2083-9005	PL2083-9010
700,000	1.07	PL2084-0001	PL2084-0005	PL2084-0010
1,000,000	1.12	PL2084-1001	PL2084-1005	PL2084-1010
1,500,000	1.13	PL2084-2001	PL2084-2005	PL2084-2010



Polysaccharides

- Comprehensive format provides full MW range in one handy kit
- Also available as individual standards

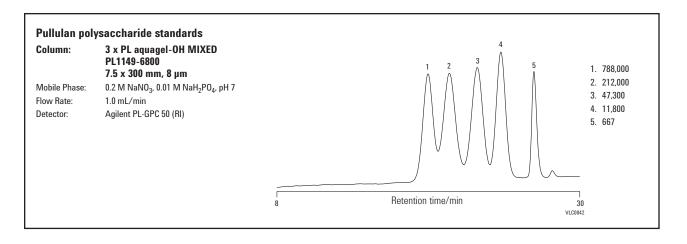
The pullulan polysaccharides kit consists of several simple sugars with relatively narrow polydispersity linear macromolecules of maltotriose units.

Calibration Kits

Description	Range of Nominal Mp (g/mol)	Part No.
SAC-10, 10 x 0.2 g	180-700,000	PL2090-0100

Individual Polymer Molecular Weights

Polymer Nominal Mp (g/mol)	Unit	Part No.
1,500	0.2 g	PL2091-2000
2,000	0.2 g	PL2091-3000
3,000	0.2 g	PL2091-4000
5,000	0.5 g	PL2090-1000
20,000	0.5 g	PL2090-3000
50,000	0.5 g	PL2090-4000
100,000	0.5 g	PL2090-5000
200,000	0.5 g	PL2090-6000
700,000	0.5 g	PL2090-8000
1,660,000	0.2 g	PL2091-1000



Polyethylene

- Robust particles provide reliable high temperature calibrations
- Two linear molecular weight ranges maximize choice
- Short chain branching kit, for FT-IR calibration and TREF/CRYSTAF reference

Linear polyethylene standards with low polydispersities (1.01 to 1.9) deliver accurate GPC/SEC calibration curves, from 170-1.5 million MW. The E-MW-10 kit is recommended for polyolefins, and is designed for direct column calibration in solvents such as trichlorobenzene and o-dichlorobenzene from 135-180°C. Every kit contains 0.1 or 0.2 g of ten different molecular weight standards.

Short chain branching standards

Determination of short chain branching (SCB) as a function of MWD in polyethylene is now possible using high temperature GPC coupled with FT-IR. This series of well-characterized polyethylene SCB standards is a valuable reference set for temperature rising elution fractionation/crystallization analysis fractionation (TREF/CRYSTAF).

Calibration Kits

Description	Range of Nominal Mp (g/mol)	Part No.
E-M-10, 10 x 0.2 g	170-120,000	PL2650-0101
E-MW-10, 10 x 0.1 g	5,000-1,500,000	PL2650-0102
Polyethylene Short Chain Branching Calibration Kit	Range of Polmyer Nominal Methyl/ 1000 Total Carbons (NMR)	Part No.
E-SCB, 10 x 0.1 g	1.27-62.50	PL2650-0103

Individual Polymer Molecular Weights

Polymer Nominal Mp (g/mol)	Nominal Mw/Mn	Unit	Part No.
170	1.00	1 g	PL2650-8001
282	1.00	1 g	PL2650-9001
394	1.00	1 g	PL2650-0001
540	1.09	1 g	PL2650-4001
750	1.18	1 g	PL2650-1001
1,100	1.09	1 g	PL2650-2001
2,155	1.14	1 g	PL2650-3001
14,000	1.2	0.2 g	PL2650-5000
32,000	1.11	0.2 g	PL2650-6000
120,000	1.19	0.2 g	PL2650-7000
Polyethylene Broad MWD Individual Mole	cular Weights		
250,000	9.50	1 g	PL2660-7001
Polyethylene Broad MWD/SCB Individual	Molecular Weights		
35,000	5.0	0.2 g	PL2660-8001
400,000	5.0	0.2 g	PL2660-9001

Polyacrylic Acid

- Compatible with all aqueous columns for wide applicability
- Aqueous polymers 1,000-1 million MW
- Well-characterized Mp values ensure wide utility

Calibration Kits

Description	Range of Nominal Mp (g/mol)	Part No.	
PAA-10, 10 x 0.2 g	1,000-1,000,000	PL2140-0100	

Individual Polymer Molecular Weights

1,000	PL2142-3000	PL2142-3001
		1 LZ 14Z-3001
2,000	PL2142-5000	PL2142-5001
3,000	PL2142-6000	PL2142-6001
5,000	PL2142-7000	PL2142-7001
7,000	PL2142-8000	PL2142-8001
13,000	PL2143-0000	PL2143-0101
30,000	PL2143-2000	PL2143-2001
50,000	PL2143-3000	PL2143-3001
70,000	PL2143-4000	PL2143-4001
100,000	PL2143-5000	PL2143-5001
130,000	PL2143-6000	PL2143-6001
200,000	PL2143-7000	PL2143-7001
300,000	PL2143-8000	PL2143-8001
500,000	PL2143-9000	PL2143-9001
700,000	PL2144-0000	PL2144-0101
1,000,000	PL2144-1000	PL2144-1001
1,500,000	PL2144-2000	PL2144-2001
2,000,000	PL2144-3000	PL2144-3001

Methoxy Polyethylene Glycols (MPEGs)

Agilent offers a range of highly characterized, very narrow polydispersity methoxy polyethylene glycols (MPEGs). These very pure polymers are ideal as molecular weight reference materials or for further modification where cross-linking should be avoided.

Methoxy Polyethylene Glycols (MPEGs)

Polymer Nominal Mp (g/mol)	Nominal Mw/Mn	Part No.
5,000	1.03	PL2570-5001
10,000	1.05	PL2571-0001
20000	1.05	PL2572-0001
30,000	1.06	PL2573-0001
40,000	1.06	PL2574-0001
50,000	1.06	PL2575-0001

AGILENT BIOSOLUTIONS AND COLUMNS FOR BIOLOGIC CHARACTERIZATION

Is your lab ready for the ever-increasing number and variety of HPLC applications for biocharacterization and analysis of biomolecules?

Basic peptide separations. High-sensitivity, high-resolution amino acid analyses. Fast size exclusion separations of antibodies. The number of bio-HPLC applications continues to grow at an unprecedented rate. Agilent's durable and reproducible line of silica and polymeric bio-HPLC columns can help meet your lab's evolving needs for performance and speed.

On the following pages, you will find key facts and specifications for the following columns for bio-HPLC:

- Size Exclusion Columns
- Ion Exchange Columns
- Reversed-Phase Columns for Proteins
- Capillary, Nano and MicroBore Columns
- Preparative HPLC Columns
- Oligo Solutions

Size Exclusion Columns

Agilent Bio SEC-3 HPLC Columns

- Exceptional loading capacity, stability, and reproducibility for size-based, bio-molecule separations
- · Sharper peaks, higher resolution, and better protein recovery
- Faster separations than large-particle SEC columns
- · Compatibility with most aqueous buffers
- Excellent stability in high-salt and low-salt conditions

Agilent Bio SEC-3 HPLC columns are a breakthrough technology for size exclusion chromatography (SEC). They are packed with spherical, narrowly dispersed 3 μ m silica particles coated with a proprietary hydrophilic layer. This thin polymeric layer is chemically bonded to pure, mechanically stable silica under controlled conditions, ensuring a highly efficient size exclusion particle.

Agilent Bio SEC-3 HPLC columns are available in 100Å, 150Å and 300Å pore sizes to accommodate most peptide and protein size exclusion separations.

Column Specifications	
Column phase	Size Exclusion
Packing	Spherical, high purity, porous silica with a hydrophilic polymeric coating
Particle size	3 μm
Pore structure	100Å, 150Å, 300Å
Column exclusion limits (in Daltons)	100Å MW range: 100-100,000
	150Å MW range: 500-150,000
	300Å MW range: 5,000-1,250,000
pH stability	2-8.5
Operating temperature limit	Recommended range: 10-30°C
	Maximum: 80°C
Operating pressure limit	Recommended operating pressure: 137 bar (2,000 psi)
	Maximum pressure: 240 bar (3,500 psi)
Mobile phase compatibility	Recommended: 150 mM phosphate buffer, pH 7.0
	Other aqueous buffers with high and low salt
	can be used
Working flow rate	0.1-1.25 mL/min for 7.8 mm ID columns
	0.1-0.4 mL/min for 4.6 mm ID columns

Aggregation Analysis of a Humanized Monoclonal Antibody

Bio SEC-3, 300Å Column:

5190-2511

 $7.8~x~300~mm,\,3~\mu m$

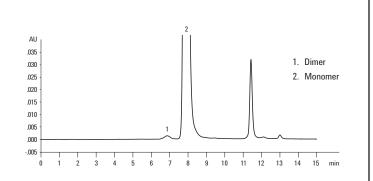
Mobile Phase: 150 mM Phosphate, pH 7

Flow Rate: 1.0 mL/min Temperature: Ambient

Sample: Monoclonal antibody

 $(10 \ \mu L, 5 \ mg/mL)$

Agilent Bio SEC-3 HPLC columns provide baseline separation of the antibody aggregate and monomer peaks in 15 minutes.



Separation of E. coli Lysate

Bio SEC-3, 150Å Column:

5190-2506

7.8 x 300 mm, 3 µm

Bio SEC-3, 300Å Column:

5190-2511

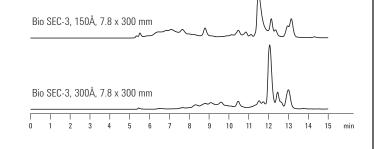
 $7.8~x~300~mm,\,3~\mu m$

Mobile Phase: 0.15 M Phosphate, pH 7.0

Flow Rate: 1.0 mL/min Temperature: Ambient Detector: UV 214 nm

Injection: 10 μL

E. coli lysate (2.5 mg/mL) Sample:



Separation of E. coli lysate on 150Å and 300Å Agilent Bio SEC-3 HPLC columns. The smaller pore size 150Å column provides better resolution of smaller proteins.

Agilent Bio SEC-3 HPLC Columns

Size (mm)	Particle Size (μm)	Bio SEC-3 100Å	Bio SEC-3 150Å	Bio SEC-3 300Å
7.8 x 300	3	5190-2501	5190-2506	5190-2511
7.8 x 150	3	5190-2502	5190-2507	5190-2512
4.6 x 300	3	5190-2503	5190-2508	5190-2513
4.6 x 150	3	5190-2504	5190-2509	5190-2514
7.8 x 50, Guard	3	5190-2505	5190-2510	5190-2515

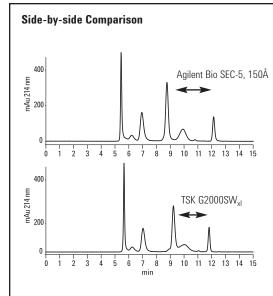
Agilent Bio SEC-5 HPLC Columns

- Maximum recovery for a broad range of size-based, biomolecule separations
- Outstanding reproducibility and column lifetime
- Excellent stability, even under high-pH, high-salt, and low-salt conditions
- · Compatibility with most aqueous buffers

Agilent Bio SEC-5 HPLC columns are packed with $5 \mu m$ silica particles coated with a proprietary, neutral, hydrophilic layer for maximum efficiency and stability. Our specially designed packing also provides high pore volume, improving both peak capacity and resolution.

Bio SEC-5 columns are available in 5 μ m particles with 100Å, 150Å, 300Å, 500Å, 1000Å, and 2000Å nominal pore sizes.

Column Specifications	
Column phase	Size Exclusion
Packing	Spherical, high purity, porous silica with a hydrophilic polymeric coating
Particle size	5 μm
Pore structure	100Å, 150Å, 300Å, 500Å, 1000Å, 2000Å
Column exclusion limits	100Å MW range: 100-100,000
(in Daltons)	150Å MW range: 500-150,000
	300Å MW range: 5,000-1,250,000
	500Å MW range: 15,000-5,000,000
	1000Å MW range: 50,000-7,500,000
	2000Å MW range: >10,000,000
pH stability	2-8.5
Operating temperature limit	Recommended range: 10-30°C
	Maximum: 80°C
Operating pressure limit	Recommended operating pressure: 137 bar (2,000 psi)
	Maximum pressure: 240 bar (3,500 psi)
Mobile phase compatibility	Recommended: 150 mM phosphate buffer, pH 7.0
	Other aqueous buffers with high and low salt can be used
Working flow rate	0.1-1.25 mL/min for 7.8 mm ID columns
	0.1-0.4 mL/min for 4.6 mm ID columns



- 1. Thyroglobulin, 5.43 min
- 2. BSA dimer, 6.19 min
- 3. BSA monomer, 6.93 min
- 4. Ribonuclease A, 8.74 min
- 5. Poly-DL-alanine (1-5 kDa), 9.90 min
- 6. Uracil, 12.13 min
- 1. Thyroglobulin, 5.64 min
- 2. BSA dimer, 6.23 min
- BSA monomer, 7.02 min
- 4. Ribonuclease A, 9.22 min
- 5. Poly-DL-alanine (1-5 kDa), 10.02 min
- 6. Uracil, 11.81 min

Separation of a protein mixture on an Agilent Bio SEC-5 HPLC column and a Tosoh TSK-Gel column. Notice the sharper peaks and better resolution on the Agilent Bio SEC-5 HPLC column.

Exceptional Lot-to-lot Reproducibility

Bio SEC-5, 150Å Column:

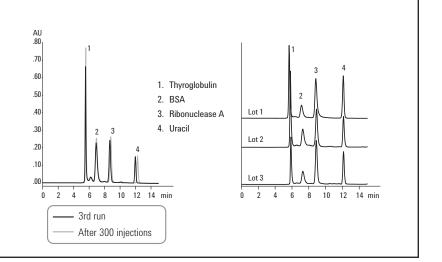
5190-2521 7.8 x 300 mm, 5 µm

150 mM Phosphate Mobile Phase:

Buffer, pH 7.0

The four protein mixture shows excellent retention time reproducibility over 300 injections and on three columns from different

manufacturing lots.



Agilent Bio SEC-5 HPLC Columns

Size (mm)	Particle Size (µm)	Bio SEC-5 100Å	Bio SEC-5 150Å	Bio SEC-5 300Å	Bio SEC-5 500Å	Bio SEC-5 1000Å	Bio SEC-5 2000Å
7.8 x 300	5	5190-2516	5190-2521	5190-2526	5190-2531	5190-2536	5190-2541
7.8 x 150	5	5190-2517	5190-2522	5190-2527	5190-2532	5190-2537	5190-2542
4.6 x 300	5	5190-2518	5190-2523	5190-2528	5190-2533	5190-2538	5190-2543
4.6 x 150	5	5190-2519	5190-2524	5190-2529	5190-2534	5190-2539	5190-2544
7.8 x 50, Guard	5	5190-2520	5190-2525	5190-2530	5190-2535	5190-2540	5190-2545

ZORBAX GF-250 and GF-450 Gel Filtration Columns

- High efficiency and reproducibility with short analysis time
- Hydrophilic diol bonded phase for good protein recovery
- Compatible with organic modifiers and denaturants
- Wide usable pH range (3-8)

Agilent ZORBAX GF-250 and GF-450 size exclusion (gel filtration) columns are ideal for the size separations of proteins and other biomolecules. The separation range is 4,000-900,000 for globular proteins when using GF-250 and GF-450 columns in series. The GF-250/GF-450 size exclusion columns have a hydrophilic diol bonded phase for high recovery of proteins (typically >90%) and a unique zirconia modification of the silica for a pH operating range from 3-8. The GF-250 and GF-450 columns are packed with precisely sized porous silica microspheres with narrow pore size and particle size distributions. The result is a highly efficient, rugged and reproducible size exclusion column for separations of proteins with flow rates of up to 3 mL/min. These columns are compatible with organic modifiers (<25%) and denaturants in the mobile phase to eliminate protein aggregation for proper size determination. Some common applications include separations of protein monomers, dimers and aggregates, desalting, protein molecular weight estimation and separations of modified proteins.

Column Specific	ations						
Bonded Phase	Pore Size	Particle Size	MW Range	Surface Area	pH Range	Flow Rate	Max Pressure
ZORBAX GF-250	150Å	4 μm	4,000-400,000	140 m ² /g	3.0-8.0	<3.0 mL/min	350 bar
ZORBAX GF-450	300Å	6 μm	10,000-900,000	50 m ² /g	3.0-8.0	<3.0 mL/min	350 bar

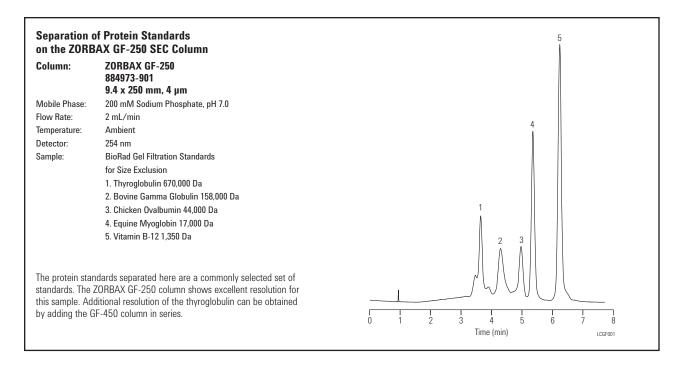
Specifications represent typical values only.

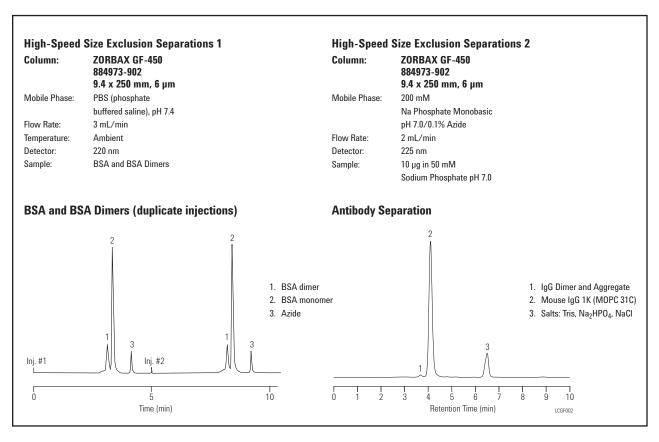
Tips & Tools

Agilent offers a variety of e-Seminars and on-site training to help you learn how to be a more effective chromatographer.

For more information, visit www.agilent.com/chem/education







ZORBAX GF-250 (USP L33) and GF-450 (USP L35) Gel Filtration Columns

	, ,	,		
Hardware	Description	Size (mm)	Particle Size (µm)	Part No.
	GF-250, 150Å	9.4 x 250	4	884973-901
	GF-250, 150Å	4.6 x 250	4	884973-701
	GF-450, 300Å	9.4 x 250	6	884973-902
Guard Colu	mns (hardware required)			
P	GF-250 Diol, Guard Cartridge, 2/pk	9.4 x 15	6	820675-111
2009	GF-250 Diol, Guard Cartridge, 4/pk	4.6 x 12.5	6	820950-911
Р	GF-450 Diol, Guard Cartridge, 2/pk	9.4 x 15	6	820675-111
600	GF-250 Diol, Guard Cartridge, 4/pk	4.6 x 12.5	6	820950-911
P	Guard Hardware Kit			840140-901
600	Guard Hardware Kit			820999-901
PrepHT Co	lumns			
A	PrepHT GF-250, 150Å	21.2 x 250	6	877974-901
A	PrepHT GF-450, 300Å	21.2 x 250	6	877974-910
A	PrepHT endfittings, 2/pk			820400-901
A	PrepHT GF-250, Guard Cartridge, 2/pk	17 x 7.5	5	820212-911
A	PrepHT GF-450, Guard Cartridge, 2/pk	17 x 7.5	5	820212-911
A	Guard Cartridge Hardware	<u> </u>		820444-901

Ion Exchange Columns

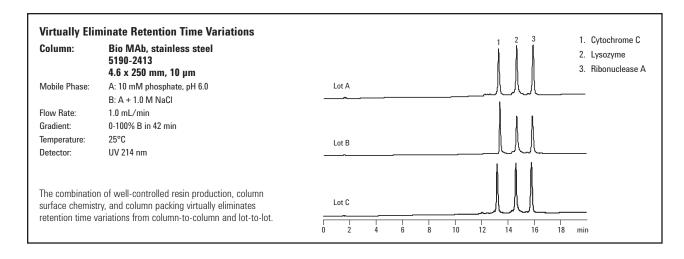
Agilent Bio MAb HPLC Columns

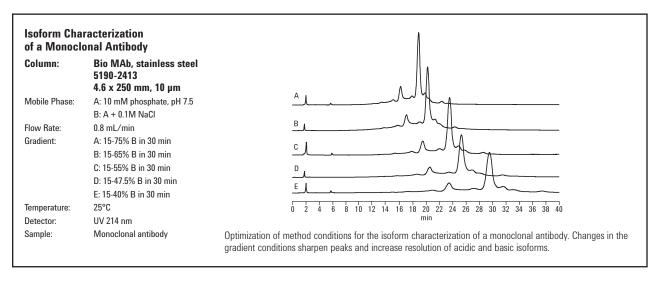
- A packing support composed of a rigid, spherical, highly cross-linked polystyrene divinylbenzene (PS/DVB) non-porous bead
- Particles grafted with a hydrophilic, polymeric layer, virtually eliminating non-specific binding of antibody proteins
- Particles use a different process to layer the weak cation exchange phase to the particle making it a higher density than the Agilent Bio WCX column particles

Thorough characterization of monoclonal antibodies includes the identification and monitoring of acidic and basic isoforms. Agilent Bio MAb HPLC columns feature a unique resin specifically designed for high-resolution, charge-based separations of monoclonal antibodies.

Bio MAb columns are available in 1.7, 3, 5 and 10 µm sizes, providing higher resolution with smaller particles.

Column Specifications	
Column phase	Weak Cation Exchange (carboxylate)
Packing	Non-porous, poly(styrene divinylbenzene) (PS/DVB), grafted hydrophilic coating and bonded with a uniform, weak cation exchange layer
Particle size	1.7, 3, 5 and 10 μm
Pore structure	Non-porous
pH stability	2-12
Operating temperature limit	80°C
Column hardware operating pressure limit	600 bar (8,700 psi) for stainless steel column hardware 400 bar (5,800 psi) for PEEK column hardware
Particle operating pressure limit	275 bar (4,000 psi) for 10 μm particles 413 bar (6,000 psi) for 5 μm particles 551 bar (8,000 psi) for 3 μm particles 689 bar (10,000 psi) for 1.7 μm particles
Mobile phase compatibility	Compatible with aqueous solution buffers, acetonitrile/acetone/methanol and water mixtures. Commonly used buffers: phosphate, tris, MES and acetate.
Working flow rate	Typical 0.1-1.0 mL/min for a 4.6 mm ID column or 2.1 mm I.D. column; always start a low flow rate and set default to the maximum hardware and/or particle pressure, whichever is lower.





Agilent Bio MAb HPLC Columns

		Bio MAb	Bio MAb
Size (mm)	Particle Size (µm)	PEEK	Stainless Steel
4.6 x 250	10	5190-2415	5190-2413
4.6 x 50, Guard	10	5190-2416	
4.6 x 250	5	5190-2407	5190-2405
4.6 x 50, Guard	5	5190-2408	
4.6 x 50	3		5190-2403
4.6 x 50	1.7		5190-2401
4.0 x 10, Guard	10		5190-2414
4.0 x 10, Guard	5		5190-2406
4.0 x 10, Guard	3		5190-2404
4.0 x 10, Guard	1.7		5190-2402
2.1 x 250	10	5190-2419	
2.1 x 50, Guard	10	5190-2420	
2.1 x 250	5	5190-2411	
2.1 x 50, Guard	5	5190-2412	

Agilent Bio IEX HPLC Columns

- Highly cross-linked and rigid nonporous poly(styrene divinylbenzene) (PS/DVB) particles are grafted with a hydrophilic, polymeric layer, eliminating nonspecific binding
- Uniform, densely packed ion exchange functional groups are chemically bonded to the hydrophilic layer (multiple ion exchange groups per anchoring) to increase column capacity
- Particles, coating and bonding are resistant to high pressures, promoting higher resolution and faster separations
- Multiple ion-exchange groups are captured on one anchoring to increase capacity

Agilent Bio IEX HPLC columns are packed with polymeric, nonporous, ion exchange particles and are designed for high resolution, high recovery and highly efficient separations of peptides, oligonucleotides and proteins.

The Bio IEX family offers strong cation exchange (SCX), weak cation exchange (WCX), strong anion exchange (SAX) and weak anion exchange (WAX) phases. All phases are available in 1.7, 3, 5 and 10 µm non-porous particles sizes.

Tips & Tools

More information is a click away. We have a variety of educational primers, application notes, maintenance guides, and literature available from Agilent for free.

To learn more, visit www.agilent.com/chem/OnlineLibrary

Column Specifications				
Column phase	WCX (We SAX (Stro	ng cation exchar ak cation exchar ng anion exchan ak anion exchan	nge) — COOH ge) — N(CH ₃) ₃	
Packing		us, poly(styrene drophilic coating nge layer		
Particle size	1.7, 3, 5 a	and 10 µm		
Pore structure	Non-poro	us		
pH stability	2-12			
Operating temperature limit	80°C			
Column hardware operating	600 bar (8	3,700 psi) for sta	ninless steel co	lumn hardware
pressure limit	400 bar (5,800 psi) for PEEK column hardware			
Particle operating pressure limit	413 bar (6 551 bar (8	4,000 psi) for 10 6,000 psi) for 5 p 8,000 psi) for 3 p 10,000 psi) for 1	um particles um particles	S
Mobile phase compatibility	Compatible with aqueous solution buffers, acetonitrile/acetone/methanol and water mixtures. Commonly used buffers: phosphate, tris, MES and acetate			
Working flow rate	Typical 0.1-1.0 mL/min for a 4.6 mm ID column or 2.1 mm I.D. column; always start a low flow rate and set default to the maximum hardware and/or particle pressure, whichever is lower.			
Dynamic binding capacity		NP3	NP5	NP10
	SCX	53 mg/mL	38 mg/mL	20 mg/mL
	WCX	19 mg/mL	15 mg/mL	10 mg/mL
	SAX	35 mg/mL	28 mg/mL	17 mg/mL
	WAX	26 mg/mL	18 mg/mL	12 mg/mL

Biosolutions and Columns for Biologic Characterization

Exceptional Separating Power

Agilent Bio SCX, stainless steel Column:

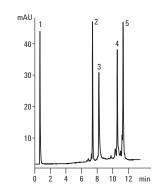
5190-2423 4.6 x 50 mm, 3 µm

10 mM Phosphate, pH 6.0 Buffer:

Flow Rate: 0.5 mL/min Gradient: 0-1.0 M NaCl, 15 min

Detector: 280 nm

The hydrophilic, polymeric layer and densely packed ion exchange functional groups provide extremely sharp peak shapes and high resolution of a mixture of proteins with a broad range of isoelectric points (pl).



- 1. Ovalbumin, 4.6 pl
- 2. Ribonuclease A, 8.7 pl
- 3. Cytochrome C, 9.6 pl
- 4. Aprotinin, 10.0 pl
- 5. Lysozyme, 11.0 pl

N > 100,000/50 mm for Lysozyme

Resolving Ovalbumin and BSA using Agilent Bio SAX

Column: Agilent Bio SAX, stainless steel

5190-2463

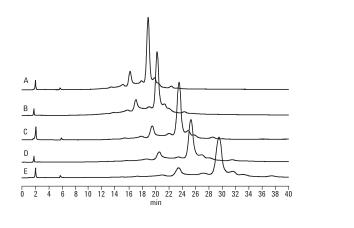
4.6 x 50 mm, 3 μm 20 mM Tris, pH 8.0 Buffer: Flow Rate: 0.5 mL/min

Gradient: 0-0.3 M NaCl (15 min)

1,600 psi Backpressure: 214 nm Detector:

Isoforms and impurities of both ovalbumin and BSA can easily be resolved when an Agilent Bio SAX NP3 (3 µm particle)

column is used.



Agilent Bio IEX HPLC Columns, PEEK

Particle Size (um)	Bio SCX Part No.	Bio WCX Part No.	Bio SAX Part No.	Bio WAX Part No.
10	5190-2435	5190-2455	5190-2475	5190-2495
10	5190-2436	5190-2456	5190-2476	5190-2496
5	5190-2427	5190-2447	5190-2467	5190-2487
5	5190-2428	5190-2448	5190-2468	5190-2488
10	5190-2439	5190-2459	5190-2479	5190-2499
10	5190-2440	5190-2460	5190-2480	5190-2500
5	5190-2431	5190-2451	5190-2471	5190-2491
5	5190-2432	5190-2452	5190-2472	5190-2492
	Size (µm) 10 10 5 5 10 10 5 5 5 5 10 5 10 5	Size (μm) Part No. 10 5190-2435 10 5190-2436 5 5190-2427 5 5190-2428 10 5190-2439 10 5190-2440 5 5190-2431	Size (μm) Part No. Part No. 10 5190-2435 5190-2455 10 5190-2436 5190-2456 5 5190-2427 5190-2447 5 5190-2428 5190-2448 10 5190-2439 5190-2459 10 5190-2440 5190-2460 5 5190-2431 5190-2451	Size (μm) Part No. Part No. Part No. 10 5190-2435 5190-2455 5190-2475 10 5190-2436 5190-2456 5190-2476 5 5190-2427 5190-2447 5190-2467 5 5190-2428 5190-2448 5190-2468 10 5190-2439 5190-2459 5190-2479 10 5190-2440 5190-2460 5190-2480 5 5190-2431 5190-2451 5190-2471

Agilent Bio IEX HPLC Columns, Stainless Steel

Particle	Bio SCX	Bio WCX	Bio SAX	Bio WAX
Size (µm)	Part No.	Part No.	Part No.	Part No.
10	5190-2433	5190-2453	5190-2473	5190-2493
5	5190-2425	5190-2445	5190-2465	5190-2485
3	5190-2423	5190-2443	5190-2463	5190-2483
1.7	5190-2421	5190-2441	5190-2461	5190-2481
10	5190-2434	5190-2454	5190-2474	5190-2494
5	5190-2426	5190-2446	5190-2466	5190-2486
3	5190-2424	5190-2444	5190-2464	5190-2484
1.7	5190-2422	5190-2442	5190-2462	5190-2482
	Size (μm) 10 5 3 1.7 10 5 3	Size (μm) Part No. 10 5190-2433 5 5190-2425 3 5190-2423 1.7 5190-2421 10 5190-2434 5 5190-2426 3 5190-2424	Size (μm) Part No. Part No. 10 5190-2433 5190-2453 5 5190-2425 5190-2445 3 5190-2423 5190-2443 1.7 5190-2421 5190-2441 10 5190-2434 5190-2454 5 5190-2426 5190-2446 3 5190-2424 5190-2444	Size (μm) Part No. Part No. Part No. 10 5190-2433 5190-2453 5190-2473 5 5190-2425 5190-2445 5190-2465 3 5190-2423 5190-2443 5190-2463 1.7 5190-2421 5190-2441 5190-2461 10 5190-2434 5190-2454 5190-2474 5 5190-2426 5190-2446 5190-2466 3 5190-2424 5190-2444 5190-2464

Tips & Tools

Don't forget, we have special offers throughout the year.

To learn more, visit www.agilent.com/chem/specialoffers



Agilent Bio-Monolith HPLC Columns

- Polymer-based, monolith HPLC columns designed for macro bio-molecule separations
- Flow-rate independent separations; no diffusion, no pores and no void volume make transport between mobile and stationary phase very rapid
- Monolith disk is 5.2 mm x 4.95 mm (100 µL column volume) with continuous channels, eliminating diffusion mass transfer
- Extremely fast separations speed up method development time and decrease costs. Locking in method parameters takes significantly less time and buffer

Agilent Bio-Monolith HPLC columns provide high resolution and rapid separations of antibodies (IgG, IgM), plasmid DNA, viruses, phages and other macro bio-molecules. The product family offers strong cation exchange, strong and weak anion exchange and Protein A phases. Bio-Monolith HPLC columns are compatible with HPLC and preparative LC systems, including Agilent 1100 and 1200 HPLC systems.

Column Specifications	
Dimensions	5.2 mm x 4.95 mm
Column volume	100 μL
Maximum pressure	150 bar (15 MPa, 2200 psi)
Temperature min/max	Working: 4°C-40°C
	Storage: 4°C-30°C
Recommended pH	Working range: 2-13
	Cleaning-in-place: 1-14
Materials of construction	Hardware: Stainless steel
	Packing: poly (glycidyl methacrylate-co-ethylene dimethacrylate) highly porous monolith
Color ring identifier	Bio-Monolith QA: Blue
	Bio-Monolith DEAE: Green
	Bio-Monolith SO ₃ : Red
	Bio-Monolith Protein A: White
Shelf life/expiration date	Protein A: 12 months
	SO ₃ , QA, DEAE: 24-36 months

Agilent Bio-Monolith HPLC Column Selection Guide

Column	Description	Key Applications	Part No.
Bio-Monolith QA	The quaternary amine bonded phase (Strong Anion Exchange) is fully charged over a working pH range of 2-13, binding negatively charged bio-molecules.	 Adenovirus process monitoring and quality control IgM purification monitoring and quality control Monitoring DNA impurity removal Monitoring endotoxin removal HSA Purity 	5069-3635
Bio-Monolith DEAE	The diethylaminoethyl bonded phase (Weak Anion Exchange) offers increased selectivity of biomolecules with negative charge over a working pH range of 3-9.	 Process monitoring and quality control of bacteriophage manufacturing and purification Process monitoring and quality control of plasmid DNA purification 	5069-3636
Bio-Monolith SO ₃	The sulfonyl bonded phase (Strong Cation Exchange) is fully charged over a working pH range of 2-13, binding positively charged bio-molecules.	 Fast and high resolution analytical separations of large molecules such as proteins and antibodies Hemoglobin A1c fast analytics 	5069-3637
Bio-Monolith Protein A	The Protein A affinity column is designed for the analytical separation of all IgG (human and mouse), except for IgG class3.	Quantitative determination of IgG (fermentation titer calculation)	5069-3639

Bio-Monolith DEAE Column Monitors Phage Production During Fermentation

Column: DEAE 5069-3636 5.2 x 4.95 mm

Mobile Phase: A: 125 mM Phosphate buffer, pH 7.0

B: 125 mM Phosphate buffer + 1 M NaCl,

pH 7.0

Flow Rate: 1 mL/min

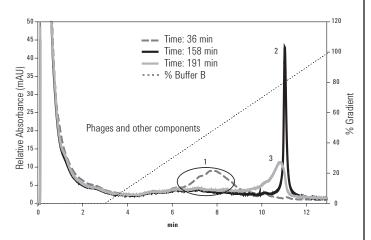
Gradient: 100% buffer A (2.5 min)

0-100% buffer B (10 min) 100% buffer A (2 min)

Detector: UV at 280 nm

Instrument: High pressure gradient HPLC system,

Agilent 1200



As phage proliferation progresses, the genomic DNA (gDNA) concentration increases as the host cells are being lysed. In the late stages of fermentation, gDNA begins to degrade into fragments. These gDNA fragments cannot be easily removed by purification media, therefore it is critical to stop the fermentation cycle prior to the degradation of the genomic DNA. The chromatogram above represents three samples taken from the bioreactor at 36, 158 and 191 minutes. Peak 1 represents phage, media and host cells, peak 2 the intact gDNA and peak 3 the fragmented gDNA.


ZORBAX Bio-SCX Series II

ZORBAX has Bio-SCX Series II columns designed for optimized 2-D separations of peptides and proteins using LC/MS. This packing is based on ultra-pure 3.5 µm ZORBAX silica particles, bonded with a bio-friendly polymer that is functionalized with sulfonic acid groups. This gives strong retention and good peak shape in the ion exchange step of 2-D analysis of peptides and proteins.

Column Specifications								
Bonded Phase	Pore Size	Surface Area	pH Range	Functionality	Max Pressure			
ZORBAX Bio-SCX Series II	300Å	90 m ² /g	2.5-8.5	Sulfonic acid	350 bar			

ZORBAX Bio-SCX Series II

Description	Size (mm)	Particle Size (µm)	Bio-SCX Series II
Capillary	0.3 x 35	3.5	5065-9912
Capillary	0.8 x 50	3.5	5065-9942
Guard Cartridge, 4/pk	4.6 x 12.5	6	820950-903
Guard Hardware Kit			820888-901



ZORBAX Bio SCX Series II Column:

5065-9912

0.3 x 35 mm, 3.5 µm

Mobile Phase: 95% 40 mM NaCl: 5% ACN,

5 μL/min

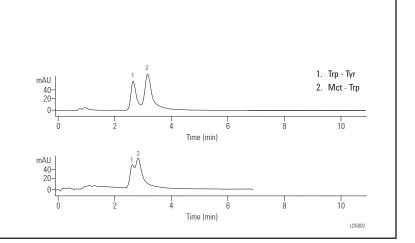
0.3% Formic Acid

Flow Rate:

Detector: 230 nm

Synthetic Dipeptides Sample:

The new ZORBAX Bio-SCX Series II column retains smaller peptides more strongly than some other SCX columns. The result is increased resolution of more hydrophilic peptides fragments and more accurate identification when these columns are used in 2-D HPLC analysis.



PL-SAX Strong Anion Exchange Columns

- Small particles deliver excellent chromatographic performance
- Wide range of particle sizes for flexible analysis to scale-up purification
- · Exceptional stability for long column lifetime

PL-SAX -N(CH₃)₃+ is ideal for the anion exchange HPLC separations of proteins and deprotected synthetic oligonucleotides under denaturing conditions. The strong anion exchange functionality, covalently linked to a chemically stable polymer, extends the operating pH range. In addition, the anion exchange capacity is independent of pH. For synthetic oligonucleotides, separations using denaturing conditions of temperature, organic solvent, and high pH are all possible. PL-SAX delivers improved chromatography for self-complementary or G-rich sequences that may associate to form aggregates or hairpin structures. The 5 μ m material provides high efficiency separations of n and n-1 sequences. A wide range of particle sizes and column geometries permits analysis and scale-up to purification. The strong anion exchange functionality provides a material with exceptional chemical and thermal stability, even with sodium hydroxide eluents, leading to long column lifetime.

High resolution separation of a Poly-T-Oligonucleotide size standard spiked with 10mer, 15mer, 30mer and 50mer (main peaks)

Column: PL-SAX 1000Å

PL1551-1802 4.6 x 50 mm, 8 μm

Mobile Phase: A: 7:93 v/v ACN: 0.1 M TEAA, pH 8.5

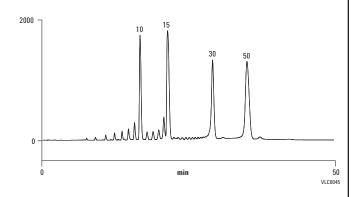
B: 7:93 v/v ACN: 0.1 M TEAA, 1 M ammonium chloride,

pH 8.5

Gradient: 0-40% B in 10 min, followed by 40-70% B

in 14 min and 70-100% B in 25 min

Flow Rate: 1.5 mL/min
Temperature: 60°C
Detector: UV, 220 nm



Biosolutions and Columns for Biologic Characterization

PL-SAX Strong Anion Exchange Columns

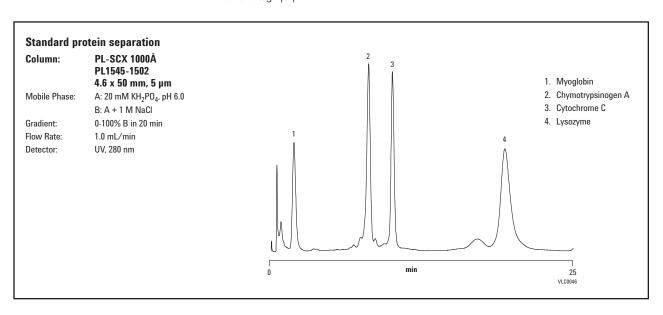
Size (mm)	Particle Size (µm)	PL-SAX 1000Å	PL-SAX 4000Å
7.5 x 150	8	PL1151-3802	PL1151-3803
7.5 x 50	8	PL1151-1802	PL1151-1803
4.6 x 250	30	PL1551-5702	PL1551-5703
4.6 x 150	30	PL1551-3702	PL1551-3703
4.6 x 250	10	PL1551-5102	PL1551-5103
4.6 x 150	10	PL1551-3102	PL1551-3103
4.6 x 150	8	PL1551-3802	PL1551-3803
4.6 x 50	8	PL1551-1802	PL1551-1803
4.6 x 50	5	PL1551-1502	PL1551-1503
2.1 x 150	8	PL1951-3802	PL1951-3803
2.1 x 50	8	PL1951-1802	PL1951-1803
2.1 x 50	5	PL1951-1502	PL1951-1503

PL-SAX and PL-SCX columns are also available for Prep to Process. Turn to page 1042.

PL-SCX Strong Cation Exchange Columns

- Optimal design for effective separation of biomolecules
- · Pore sizes allow use of a range of solute sizes
- Exceptional stability for long column lifetime

PL-SCX -SO $_3$ - is a macroporous PS/DVB matrix with a very hydrophilic coating and strong cation exchange functionality. This process is controlled to provide the optimum density of strong cation exchange moieties for the analysis, separation and purification of a wide range of biomolecules, from small peptides to large proteins. Two pore sizes are available, 1000Å and 4000Å, to provide good mass transfer characteristics for a range of solute sizes. The 5 μ m media delivers separations at higher resolution with the 30 μ m media used for medium pressure liquid chromatography.



PL-SCX Strong Cation Exchange Columns

Size (mm)	Particle Size (μm)	PL-SCX 1000Å	PL-SCX 4000Å
7.5 x 50	8	PL1145-1802	PL1145-1803
4.6 x 250	30	PL1545-5702	PL1545-5703
4.6 x 150	30	PL1545-3702	PL1545-3703
4.6 x 250	10	PL1545-5102	PL1545-5103
4.6 x 150	10	PL1545-3102	PL1545-3103
4.6 x 150	8	PL1545-3802	PL1545-3803
4.6 x 50	8	PL1545-1802	PL1545-1803
4.6 x 50	5	PL1545-1502	PL1545-1503
2.1 x 150	8	PL1945-3802	PL1945-3803
2.1 x 50	8	PL1945-1802	PL1945-1803
2.1 x 50	5	PL1945-1502	PL1945-1503



Reversed-Phase Columns for Proteins and Peptides

Poroshell 300



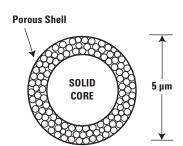
- High efficiency and recovery with proteins (up to 1,000 kDa) and monoclonal antibodies
- Achieve long lifetime at low pH with Poroshell 300SB; at high pH with 300Extend-C18
- Optimize recovery and selectivity with four different bonded phases 300SB-C18, 300SB-C8, 300SB-C3, and 300Extend-C18

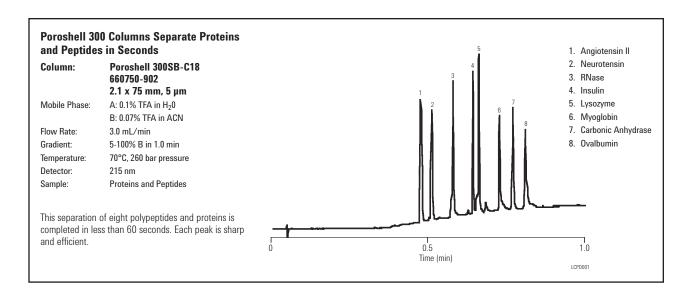
Agilent Poroshell 300 columns are ideal for fast separations of proteins and peptides because the superficially porous particle allows for fast flow rates to be used while maintaining sharp, efficient peaks. Peptides and proteins are typically separated slowly to reduce the potential peak broadening of these slow diffusing analytes. However, Poroshell columns use a superficially porous particle made with a thin layer of porous silica on a solid core of silica, reducing the diffusion distance for proteins making practical rapid HPLC separations of peptides and proteins up to 500-1,000 kDA. Poroshell columns bonded with StableBond bonded phases provide excellent stability and selectivity choices with TFA and formic acid mobile phases. The Poroshell 300Extend-C18 column can be used from pH 2-11 for unique separations. These columns can be used for analytical protein separations as well as LC/MS separations.

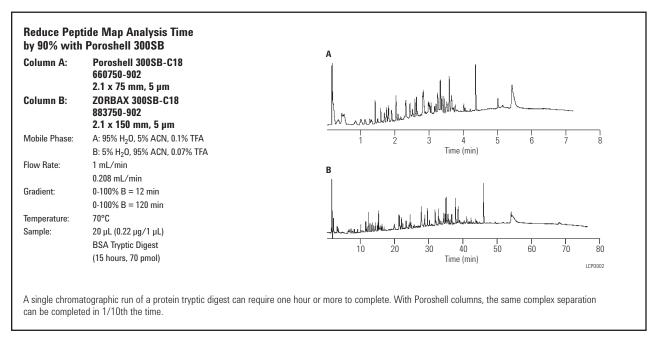
Column Specifications								
Bonded Phase	Pore Size	Temp. Limits*	pH Range	Endcapped				
Poroshell 300SB-C18, C8, C3	300Å	90°C	1.0-8.0	No				
Poroshell 300Extend-C18	300Å	40°C above pH 8 60°C below pH 8	2.0-11.0	Yes				

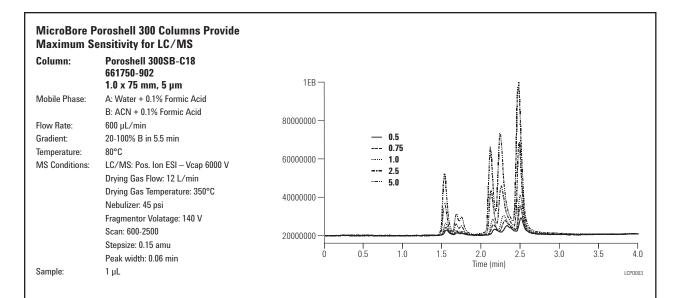
Specifications represent typical values only.

*300StableBond columns are designed for optimal use at low pH. At pH 6-8, highest column stability for all silica-based columns is obtained by operating at temperatures <40°C and using low buffer concentrations in the range of 0.01-0.02 M. At mid or high pH, 300Extend-C18 is recommended





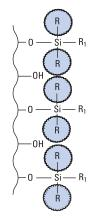




With narrow bore diameters of 2.1 mm, 1.0 mm, and 0.5 mm, Poroshell columns make an ideal LC/MS partner. When the sample is very limited, the 1.0 mm or 0.5 mm ID Poroshell columns are an excellent choice for high sensitivity LC/MS analyses. Sensitive MS molecular weight determinations are possible with as little as 0.5 to 5 pmole of protein on Poroshell columns. Poroshell columns have also been used for rapid MS identification of intact proteins, even in the presence of stabilizers and tissue culture media.

Poroshell 300

Hardware	Description	Size (mm)	Particle Size (µm)	Poroshell 300SB-C18	Poroshell 300SB-C8	Poroshell 300SB-C3	Poroshell 300Extend-C18
	Narrow Bore	2.1 x 75	5	660750-902	660750-906	660750-909	670750-902
	MicroBore	1.0 x 75	5	661750-902	661750-906	661750-909	671750-902
	Capillary	0.5 x 75	5		5065-4468		
660	Guard Cartridge, 4/pk	2.1 x 12.5	5	821075-920	821075-918	821075-924	
600	Guard Hardware Kit			820999-901	820999-901	820999-901	
	MicroBore Guard, 3/pk	1.0 x 17	5	5185-5968	5185-5968	5185-5968	5185-5968



Sterically Protected 300StableBond Bonded Phase

ZORBAX 300Å StableBond

Agilent ZORBAX 300StableBond columns are an ideal choice for the reproducible separations of proteins and peptides for two key reasons. First, wide-pore, 300Å columns are necessary for an efficient separation of proteins and peptides, or other large molecules, in order to allow these analytes to completely access the bonded phase. Second, 300StableBond columns are unmatched in their durability at low pH, such as with TFA-containing mobile phases typically used for protein and peptide separations. For LC/MS separations at low pH, 300StableBond columns can also be used with formic acid and acetic acid mobile phase modifiers. These columns are available in four different bonded phases (C18, C8, C3, and CN) for selectivity and recovery optimization of proteins and polypeptides. To further increase sample recovery and improve efficiency for difficult proteins, 300StableBond columns can be used up to 80-90°C. 300SB-C18 and 300SB-C8 columns are an ideal choice for complex protein and protein digest separations. These columns are available in capillary (0.3 and 0.5 mm ID) and nano (0.075 and 0.10 mm ID) dimensions for reversed-phase LC/MS separations of protein digests. Capillary and nano columns can be used for either 1-D or 2-D proteomics separations.

Column Specifications								
Bonded Phase	Pore Size	Surface Area	Temp. Limits*	pH Range*	Endcapped	Carbon Load		
ZORBAX 300SB-C18	300Å	45 m ² /g	90°C	1.0-8.0	No	2.8%		
ZORBAX 300SB-C8	300Å	45 m ² /g	80°C	1.0-8.0	No	1.5%		
ZORBAX 300SB-C3	300Å	45 m ² /g	80°C	1.0-8.0	No	1.1%		
ZORBAX 300SB-CN	300Å	45 m ² /g	80°C	1.0-8.0	No	1.2%		

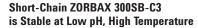
Specifications represent typical values only.

Tips & Tools

Typical mobile phases for protein and peptide separations combine a very low pH with TFA (or other acids) to solubilize proteins. StableBond columns have extremely long lifetimes under these conditions. They are available in 300Å pore size for proteins up to 100-500 kDa, or 80Å pore size for peptides below 4000 Da.



^{*300}StableBond columns are designed for optimal use at low pH. At pH 6-8, highest column stability for all silica-based columns is obtained by operating at temperatures <40°C and using low buffer concentrations in the range of 0.01-0.02 M. At mid or high pH, 300Extend-C18 is recommended.



ZORBAX 300SB-C3 Column:

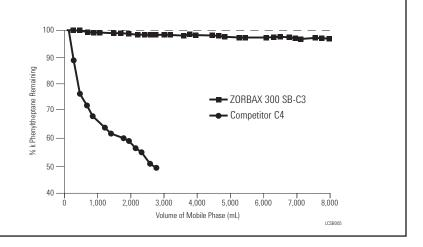
883995-909

4.6 x 150 mm, 5 μm

Mobile Phase: Gradients 0-100% B in 80 min

A: 0.5% TFA in Water B: 0.5% TFA in Acetonitrile **Isocratic Retention Test Conditions:** 1-phenylheptane 50% A, 50% B

1.0 mL/min Flow Rate: Temperature: 60°C



Four Different 300SB Bonded Phases Optimize Separation of Large Polypeptides

ZORBAX 300SB-C18 Column A:

883995-902

4.6 x 150 mm, 5 µm

Column B: ZORBAX 300SB-C8

883995-906

4.6 x 150 mm, 5 µm

Column C: ZORBAX 300SB-C3

883995-909

4.6 x 150 mm, 5 µm

Column D: **ZORBAX 300SB-CN**

883995-905

4.6 x 150 mm, 5 µm

Mobile Phase: Linear Gradient, 25 - 70% B in 40 min

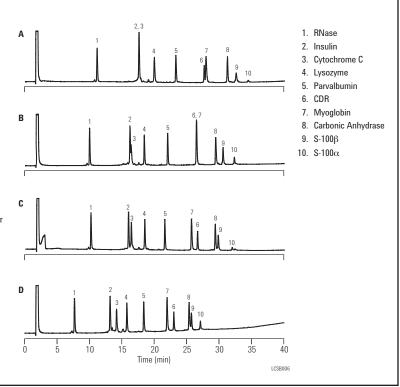
A: 0.1% TFA in Water

B: 0.09% TFA in 80% Acetonitrile/20% Water

Flow Rate: 1.0 mL/min Temperature: 60°C

Sample: 3 µg each protein

The 300SB-C18, C8, C3, and CN bonded phases all provide a different separation of this group of polypeptides. This adds an important parameter for quickly optimizing protein separations. The 300SB-CN column offers unique selectivity for more hydrophilic polypeptides.



Capillary Columns for HPLC Analyses with UV and MS Detection

ZORBAX 300SB-C18 Column:

5064-8263

0.3 x 150 mm, 5 µm

Mobile Phase: 5-55% B in 50 min, to 85% B from 55-57 min

> A: 0.1% Formic Acid in Water B: 0.1% Formic Acid in ACN

Flow Rate: 5.5 µL/min 206 nm Detector:

MS Conditions: LC/MS: Pos. Ion ESI with

> LC/MSD trap-Vcap 4000 V Drying Gas Flow: 7 L/min Drying Gas Temperature: 250°C

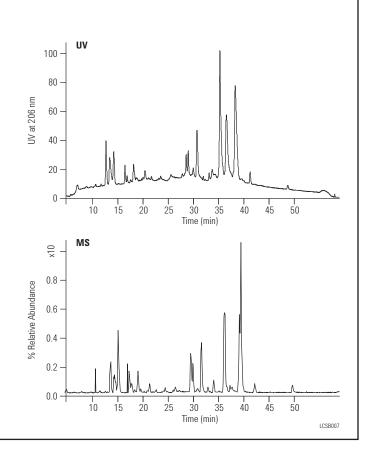
Nebulizer: 15 psi Capillary Exit Volt: 50 V Max Accum Time: 300 ms Total Averages: 3 Isolation Width: 3 m/z

Frag Ampitude: 1.0 V

Sample: 100 nL

Beta Casein Digest (4 pmol)

A ZORBAX 300SB-C18 capillary column (0.3 mm ID) is used for the separation of the protein digest. Detection is by both UV and Electrospray MS. MS detection can be used for identification of peptide fragments.



ZORBAX Nano Columns For High Sensitivity Protein Digest Analysis by LC/MS

Column: ZORBAX 300SB-C18

5065-9911

0.075 x 150 mm, 3.5 μm A: Water + 0.1% Formic Acid,

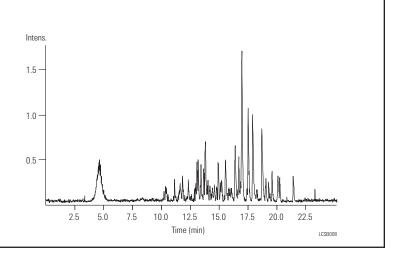
B: ACN + 0.1% Formic Acid

Flow Rate: 600 nL/min

Mobile Phase:

Gradient: 2% B to 52% B in 25 min Positive Ion Nano Electrospray MS Detector: 100 fm (1 µl) Digest of 8 Proteins Sample:

A ZORBAX nano HPLC column, 0.075 mm ID, is used for high sensitivity LC/MS analysis of a protein digest sample.



Biosolutions and Columns for Biologic Characterization

ZORBAX 300Å StableBond

			-	300SB-C18	300SB-C8	300SB-CN	300SB-C3
Hardware	Description	Size (mm)	Particle Size (µm)	USP L1	USP L7	USP L10	USP L56
Standard C	Columns (no special hardwa	are required)					
	Semi-Preparative	9.4 x 250	5	880995-202	880995-206	880995-205	880995-209
	Analytical	4.6 x 250	5	880995-902	880995-906	880995-905	880995-909
	Analytical	4.6 x 150	5	883995-902	883995-906	883995-905	883995-909
	Analytical	4.6 x 50	5	860950-902	860950-906	860950-905	860950-909
	Rapid Resolution	4.6 x 150	3.5	863973-902	863973-906	863973-905	863973-909
	Rapid Resolution	4.6 x 100	3.5	861973-902	861973-906		
	Rapid Resolution	4.6 x 50	3.5	865973-902	865973-906	865973-905	865973-909
	Solvent Saver Plus	3.0 x 150	3.5	863974-302	863974-306		863974-309
	Solvent Saver Plus	3.0 x 100	3.5		861973-306		
	Narrow Bore	2.1 x 250	5	881750-902			
	Narrow Bore	2.1 x 150	5	883750-902	883750-906	883750-905	883750-909
	Narrow Bore RR	2.1 x 150	3.5		863750-906		
	Narrow Bore RR	2.1 x 100	3.5	861775-902	861775-906		
	Narrow Bore RR	2.1 x 50	3.5	865750-902	865750-906		
	MicroBore	1.0 x 250	5	861630-902			
	MicroBore RR	1.0 x 150	3.5	863630-902	863630-906		
	MicroBore RR	1.0 x 50	3.5	865630-902	865630-906		
	MicroBore Guard, 3/pk	1.0 x 17	5	5185-5920	5185-5920		
Р	Guard Cartridge, 2/pk	9.4 x 15	7	820675-124	820675-124	820675-124	820675-124
660	Guard Cartridge, 4/pk	4.6 x 12.5	5	820950-921	820950-918	820950-923	820950-924
663	Guard Cartridge, 4/pk	2.1 x 12.5	5	821125-918	821125-918	821125-924	821125-924
P	Guard Hardware Kit			840140-901	840140-901	840140-901	840140-901
660	Guard Hardware Kit			820999-901	820999-901	820999-901	820999-901

(Continued)

ZORBAX 300Å StableBond

Hardware	Description	Size (mm)	Particle Size (µm)	300SB-C18 USP L1	300SB-C8 USP L7	300SB-CN USP L10	300SB-C3 USP L56
PrepHT Car	tridge Columns (require endfi	ttings kit 8204	100-901)				
A	PrepHT Cartridge	21.2 x 250	7	897250-102	897250-106	897250-105	897250-109
A	PrepHT Cartridge	21.2 x 150	7	897150-102	897150-106		897150-109
A	PrepHT Cartridge	21.2 x 150	5	895150-902	895150-906		895150-909
A	PrepHT Cartridge	21.2 x 100	5	895100-902	895100-906		895100-909
<u> </u>	PrepHT Cartridge	21.2 x 50	5	895050-902	895050-906		895050-909
<u>A</u>	PrepHT endfittings, 2/pk			820400-901	820400-901	820400-901	820400-901
A	PrepHT Guard Cartridge, 2/pk	17 x 7.5	5	820212-921	820212-918	820212-924	820212-924
A	Guard Cartridge Hardware			820444-901	820444-901	820444-901	820444-901
	lass-lined Columns						
	Capillary	0.5 x 250	5	5064-8266			
	Capillary	0.5 x 150	5	5064-8264			
	Capillary	0.5 x 35	5	5064-8294			
	Capillary RR	0.5 x 150	3.5	5064-8268			
	Capillary RR	0.5 x 35	3.5	5065-4459			
	Capillary	0.3 x 250	5	5064-8265			
	Capillary	0.3 x 150	5	5064-8263			
	Capillary	0.3 x 35	5	5064-8295			
	Capillary RR	0.3 x 150	3.5	5064-8267	5065-4460		
	Capillary RR	0.3 x 100	3.5	5064-8259	5065-4461		
	Capillary RR	0.3 x 35	3.5	5064-8270	5065-4462		
	Capillary RR	0.3 x 50	3.5	5064-8300	5065-4463		
Nano Colur	nns (PEEK fused silica)						
	Nano RR	0.1 x 150	3.5	5065-9910			
	Nano RR	0.075 x 150	3.5	5065-9911			
	Nano RR	0.075 x 50	3.5	5065-9924	5065-9923		
	Trap/Guard, 5/pk	0.3 x 5	5	5065-9913	5065-9914		
	Trap/Guard Hardware kit			5065-9915	5065-9915		

Biosolutions and Columns for Biologic Characterization

Novel Bidentate C18-C18 Bonding for Extend-C18 **Bonded Phase**

ZORBAX 300Å Extend-C18


- Rugged, high and low pH separations of polypeptides and peptides from pH 2-11.5
- Different selectivity possible at high and low pH
- High efficiency and good recovery of hydrophobic peptides at high pH
- Ideal for LC/MS with ammonium-hydroxide-modified mobile phase

Agilent ZORBAX 300Extend C-18 is a wide-pore HPLC column for high efficiency separations of peptides from pH 2-11.5. The unique, bidentate bonded phase provides excellent lifetime and reproducibility at high and low pH. At high pH, retention and selectivity of peptides and polypeptides can change dramatically as a result of changes in charge on molecules. Excellent recoveries of hydrophobic polypeptides have been achieved at room temperature and high pH. LC/MS sensitivity of peptides and polypeptides can also be improved at high pH using a simple ammonium-hydroxide-containing mobile phase.

Column Specifications								
Bonded Phase	Pore Size	Surface Area	Temp. Limits*	pH Range	Endcapped	Carbon Load		
ZORBAX 300Extend-C18	300Å	45 m ² /g	60°C	2.0-11.5	Double	4%		

Specifications represent typical values only.

^{*}Temperature limits are 60°C up to pH 8, 40°C from pH 8-11.5.



Column:

ZORBAX Extend-C18

773450-902 4.6 x 150 mm, 5 µm

Mobile Phase:

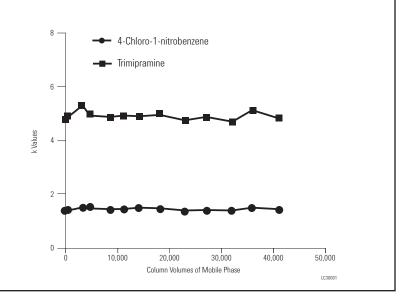
20% 20 mM NH₄OH, pH 10.5

80% Methanol

Flow Rate: Temperature: 1.5 mL/min Aging 24°C

Tests 40°C

Each 10,000 column volume is approximately one working month.



LC/MS Analysis of Angiotensin on Extend-C18 **ZORBAX Extend-C18** Column: 773700-902 2.1 x 150 mm, 5 µm Mobile Phase: Acidic Conditions: Flow Rate: 0.2 mL/min A: 0.1% TFA in water Gradient: 15-50% B in 15 min B: 0.085% TFA in 80% acetonitrile (ACN) Temperature: MS Conditions: Pos. Ion ESI- Vf 70 V, Vcap 4.5 kV, **Basic Conditions:** A: 10 mM NH₄0H in water N2- 35 psi, 12 L/min., 325°C B: 10 mM NH₄OH in 80% ACN Sample: 2.5 µL sample (50 pmol each) Angiotensin I, II, III 5.0E6 -Angiotensin I TIC (200-1500 m/z) 4.0E6 -Max: 10889 AII + AIII Low pH 3.0E6 60 2.0E6 40 20 0 5.0 7.5 10 12.5 1000 Time (min) 5.0E7 100 -Angiotensin I TIC (200-1500 m/z) 4.0E7 80 -Max: 367225 +2 AIII 3.0E7 High pH 60 -AII 433.0 2.0E7 40 -20 -+1 0 m/z

Both small and large peptides demonstrate selectivity changes at high and low pH. At high pH, due to a change in charge, all three Angiotensins can be resolved. In addition, the spectral clarity of Angiotensin I is dramatically improved at high pH with the ammonium hydroxide mobile phase. The Extend-C18 column can be used for the analysis of small peptides at high pH as well.

7.5

Reference: B.E. Boyes. Separation and Analysis of Peptides at High pH Using RP-HPLC/ESI-MS, 4th WCBP, San Francisco, CA, Jan. 2000.

1000

Biosolutions and Columns for Biologic Characterization

ZORBAX 300Å Extend-C18

Hardware	Description	Size (mm)	Particle Size (µm)	Part No.
	Analytical	4.6 x 250	5	770995-902
	Analytical	4.6 x 150	5	773995-902
	Rapid Resolution	4.6 x 150	3.5	763973-902
	Rapid Resolution	4.6 x 100	3.5	761973-902
	Rapid Resolution	4.6 x 50	3.5	765973-902
	Narrow Bore RR	2.1 x 150	3.5	763750-902
	Narrow Bore RR	2.1 x 100	3.5	761775-902
	Narrow Bore RR	2.1 x 50	3.5	765750-902
660	Guard Cartridge, 4/pk	4.6 x 12.5	5	820950-932
6669	Guard Cartridge, 4/pk	2.1 x 12.5	5	821125-932
2009	Guard Hardware Kit		0	820888-901
Capillary C	Glass-lined Columns			
	Capillary RR	0.3 x 150	3.5	5065-4464
	Capillary RR	0.3 x 100	3.5	5065-4465
	Capillary RR	0.3 x 75	3.5	5065-4466
	Capillary RR	0.3 x 50	3.5	5065-4467

Tips & Tools

More information is a click away. We have a variety of educational primers, application notes, maintenance guides, and literature available from Agilent for free.

To learn more, visit www.agilent.com/chem/OnlineLibrary

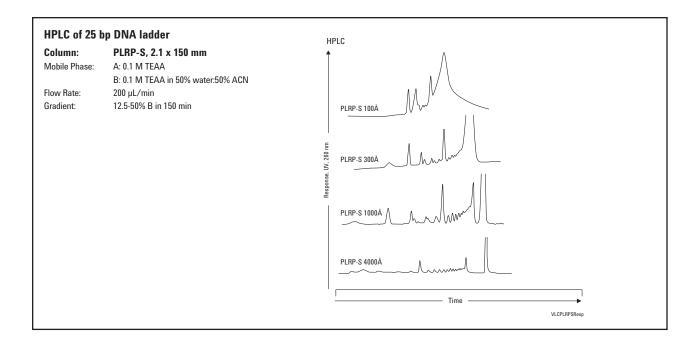
PLRP-S HPLC Columns

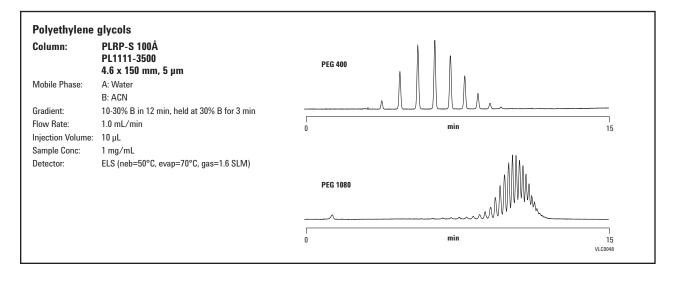
- Contain durable and resilient particles that deliver reproducible results over longer lifetimes
- Thermally and chemically stable
- Comply with USP L21 designation
- Used in bioscience, chemical, clinical research, energy, environmental, food and agriculture, material science and pharmaceutical industries

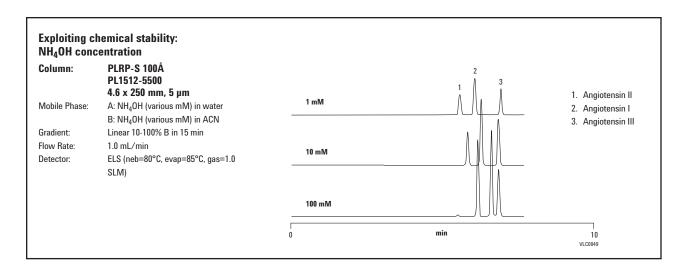
The PLRP-S family of columns consists of a range of pore sizes and particle sizes, all with identical chemistry and fundamental adsorptive characteristics. The particles are inherently hydrophobic, therefore no bonded phase, alkyl ligand is required for reverse phase separations. This gives a highly reproducible material that is free from silanols and heavy metal ions. Columns within the extensive product range are suitable for nano/capillary separations, including both bottom-up and top-down proteomics, analytical separations, and preparative purifications. In addition, process columns can be packed with bulk media.

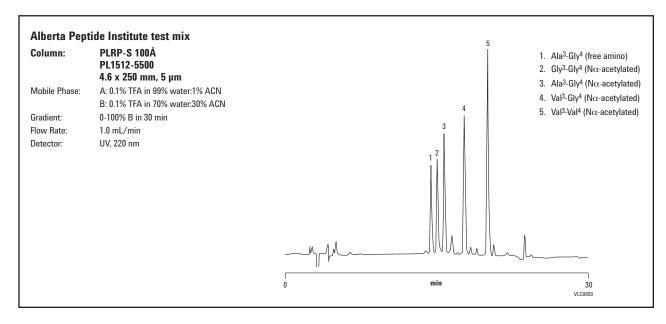
Column Specifications			
pH Range	1-14		
Buffer Content	Unlimited		
Organic Modifier	1-100%		
Temperature Limits	200°C		
Maximum Pressure	5-8 μm: 3000 psi (210 bar)		
	3 μm: 4000 psi (300 bar)		

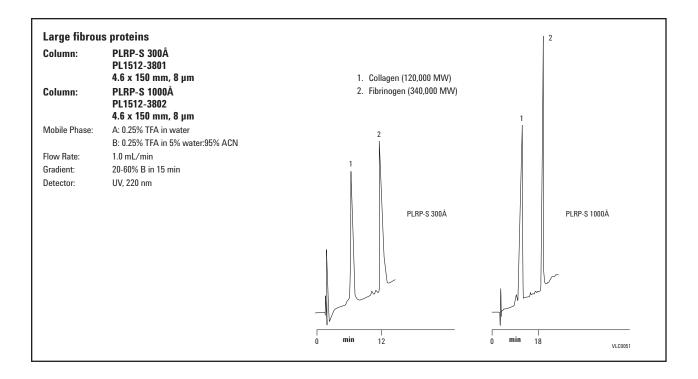
PLRP-S Applications				
Pore Size	Application			
100Å	Small molecules/synthetic biomolecules			
300Å	Recombinant peptides/proteins			
1000Å	Large proteins			
4000Å	DNA/high speed			











PLRP-S HPLC Columns

Size (mm)	Particle Size (µm)	PLRP-S 100Å	PLRP-S 300Å	PLRP-S 1000Å	PLRP-S 4000Å
4.6 x 250	8	PL1512-5800	PL1512-5801	PL1512-5802	
4.6 x 150	8	PL1512-3800	PL1512-3801	PL1512-3802	PL1512-3803
4.6 x 50	8		PL1512-1801	PL1512-1802	PL1512-1803
4.6 x 250	5	PL1512-5500	PL1512-5501		
4.6 x 150	5	PL1111-3500	PL1512-3501		
4.6 x 50	5	PL1512-1500	PL1512-1501	PL1512-1502	PL1512-1503
4.6 x 150	3	PL1512-3300	PL1512-3301		
4.6 x 50	3	PL1512-1300	PL1512-1301		
2.1 x 250	8		PL1912-5801		
2.1 x 150	8		PL1912-3801	PL1912-3802	PL1912-3803
2.1 x 50	8		PL1912-1801	PL1912-1802	PL1912-1803
2.1 x 250	5	PL1912-5500	PL1912-5501		
2.1 x 150	5	PL1912-3500	PL1912-3501		
2.1 x 50	5	PL1912-1500	PL1912-1501	PL1912-1502	PL1912-1503
2.1 x 150	3	PL1912-3300	PL1912-3301		
2.1 x 50	3	PL1912-1300	PL1912-1301		
PLRP-S Guard Cartridges for 5 x 3 mm, 2/pk	}	PL1612-1801	PL1612-1801	PL1612-1801	PL1612-1801
Guard cartridge holder for 5 x 3 mm cartridges		PL1310-0016	PL1310-0016	PL1310-0016	PL1310-0016



Capillary, Nano and MicroBore Columns

ZORBAX Capillary and Nano

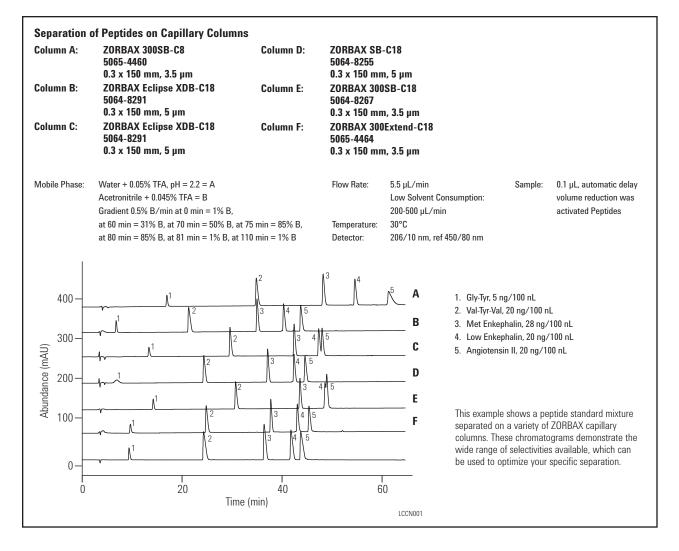
- · Highest sensitivity for your smallest sample sizes
- Compatible with all LC/MS interfaces
- Internal diameters of 0.5, 0.3, 0.1, and 0.075 mm
- Packings/phases for both small and large molecules (80Å and 300Å pore sizes, respectively)
- Ideal for 1-D and 2-D (proteomics) applications

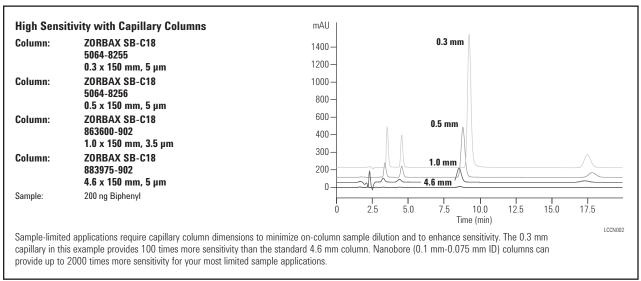
Agilent ZORBAX Capillary (0.5 and 0.3 mm ID) and Nano (0.1 and 0.075 mm ID) columns are now available in a wide variety of phases, pore sizes, and dimensions. These columns are ideal for very sample-limited applications because they provide enhanced sensitivity by reducing on-column sample dilution. This high sensitivity can be provided with exceptional reproducibility using Agilent columns and low dispersion HPLC instruments. The fastest growing application for capillary and nano columns is 2-D LC/MS for complex proteomics samples. Agilent provides all the columns needed for the 2-D separation — the SCX columns for the first dimension, the reversed-phase trapping column, and the reversed-phase column for the second dimension.

Tips & Tools

Agilent offers a variety of e-Seminars and on-site training to help you learn how to be a more effective chromatographer.

For more information, visit www.agilent.com/chem/education





Excellent Column-to-Column Reproducibility with Agilent Capillary Columns

Column: ZORBAX SB-C18

5064-8256

0.5 x 150 mm, 5 μm

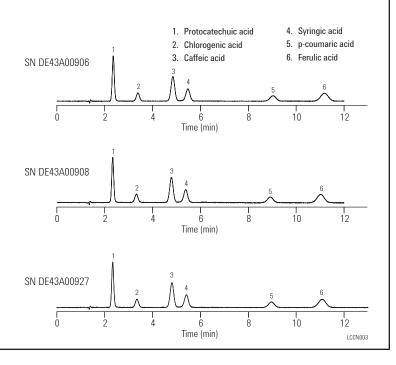
 $\label{eq:mobile Phase: A: 75\% H_20 with 0.4\% formic acid} A: 75\% H_20 \ with 0.4\% \ formic acid$

B: 25% MeOH with 0.4% formic acid

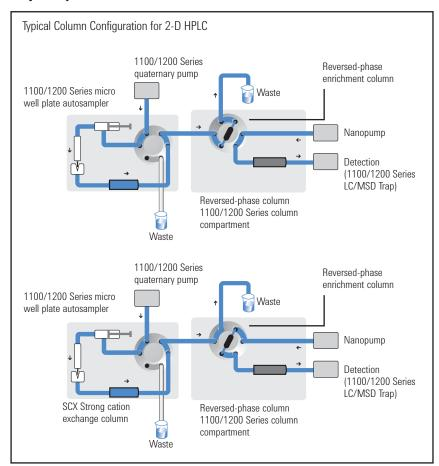
Flow Rate: 20 μ L/min Temperature: 25°C Sample: 0.1 μ L

Polar organic acids

Excellent reproducibility is seen for a separation of polar organic acids on three different StableBond-C18, 0.5 x 150 mm, 5 μ m columns. Retention (k) varied less than 0.8% RSD and selectivity (α) varied less than 0.4% RSD.



2-D LC/MS Analyses Using ZORBAX **Capillary and Nano LC Columns**



Flow path of the Agilent 1100 Series Nanoflow Proteomics Solution system.

- 1. Sample loading, elution from SCX and trapping on enrichment column
- 2. Valve switch in column compartment, elution from enrichment column; separation on RP, and MS anaylsis

Proteins in a Complex Sample by 2-D HPLC with Nano HPLC Columns

Column: ZORBAX 300SB-C18

5065-9913

0.3 x 5 mm, 5 μm

Column: ZORBAX 300SB-C18

5065-9911

0.075 x 150 mm, 3.5 μm

Mobile Phase: Quaternary Pump: 3% Acetonitrile/0.1% Formic Acid

Nanopump: A = Water, 0.1% Formic Acid, B = ACN,

0.1% Formic Acid

Flow Rate: Quaternary Pump: 30 µL/min

Nanopump: 300 nL/min

Gradient: Quaternary Pump: Isocratic

Nanopump:

6 min = 3% B, 120 min = 60% B, 125 min = 80% B, 130 min = 80% B, 131 min = 3% B, 140 min = 3% B

MS Conditions: Source: Nano ESI, drying gas flow: 5 L/min, drying gas temp: 225°C

Ion Trap: Skim: 1:35 V, cap exit offset: 115 V, octopole 1:12 V, octopole 2:3.5 V,

trap drive: 80 V. ICC: on, averages: 4, max accu time: 150 ms; target 60.000,

ion mode positive, MS/MS mode. Tryptic Digest of bovine serum albumin

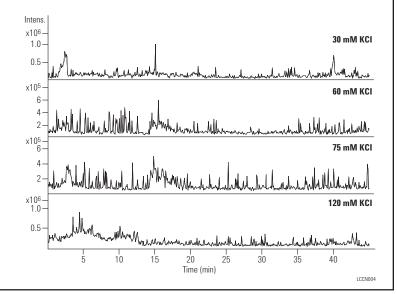
Volume: 1 to 8 µL

Sample:

Salt Step Elution: 8 mL of 10 mM-100 mM KCI (10 mM increments), 125 mM,

150 mM, 200 mM, 300 mM, 500 mM, 1 M.

Tryptic digest of bovine serum albumin (BSA). The base peak chromatograms show a selection of fractions from a 2-D HPLC separation. Single chromatograms represent peptides from BSA eluting at a given salt concentration followed by enrichment and reversed-phase chromatography.



Biosolutions and Columns for Biologic Characterization

ZORBAX HPLC Capillary Columns (glass-lined stainless steel)

Description	Size (mm)	Particle Size (µm)	SB-C18	Eclipse XDB-C18	300SB-C18	300SB-C8	Poroshell 300SB-C8	300Extend C18	Bio-SCX Series II
Capillary	0.8 x 50	3.5							5065-9942
Capillary	0.5 x 250	5	5064-8258	5064-8286	5064-8266				
Capillary	0.5 x 150	5	5064-8256	5064-8287	5064-8264				
Capillary	0.5 x 75	5					5065-4468		
Capillary	0.5 x 35	5	5064-8254	5064-8296	5064-8294				
Capillary RR	0.5 x 35	3.5	5064-8260	5064-8298	5065-4459				
Capillary	0.3 x 250	5	5064-8257	5064-8269	5064-8265				
Capillary	0.3 x 150	5	5064-8255	5064-8291	5064-8263				
Capillary	0.3 x 35	5	5064-8253	5064-8297	5064-8295				
Capillary	0.3 x 35	3.5							5065-9912
Capillary RR	0.3 x 150	3.5	5064-8261	5064-8271	5064-8267	5065-4460		5065-4464	
Capillary RR	0.3 x 100	3.5			5064-8259	5065-4461		5065-4465	
Capillary RR	0.3 x 75	3.5			5064-8270	5065-4462		5065-4466	
Capillary RR	0.3 x 50	3.5			5064-8300	5065-4463		5065-4467	
Replacement Screens, 10/pk			5065-4427	5065-4427	5065-4427	5065-4427	5065-4427	5065-4427	

ZORBAX Nano HPLC Columns (PEEK)

Description	Size (mm)	Particle Size (µm)	300SB-C18 USP L1	300SB-C8 USP L7
Nano RR	0.1 x 150	3.5	5065-9910	
Nano RR	0.075 x 150	3.5	5065-9911	
Nano RR	0.075 x 50	3.5	5065-9924	5065-9923
Trap/Guard, 5/pk	0.3 x 5	5	5065-9913	5065-9914
Trap/Guard Hardware kit			5065-9915	5065-9915

1036

ZORBAX MicroBore (1.0 mm ID)

- High sensitivity for small sample sizes
- Compatible with LC/MS interfaces
- · Wide variety of bonded phases

Agilent ZORBAX MicroBore (1.0 mm ID) columns are often a good choice when sample sizes are limited. They can improve detection limits 5 times over 2.1 mm ID columns when the same sample mass is used. This increase in sensitivity can be critical. MicroBore columns use low flow rates (typically $\sim 50~\mu\text{L/min}$). Therefore, these columns are ideal for use with detectors requiring low flow rates such as some mass spectrometers and with capillary LC systems.

MicroBore columns perform optimally with HPLC systems purchased or modified for microbore use. A wide variety of bonded phases is available for use up to 400 bar including StableBond SB-C18, SB-C8, 300SB-C18; Eclipse XDB-C18 and XDB-C8; Bonus RP, Extend C-18; and Poroshell columns. Guard columns are also now available with an adjustable tube stop depth to provide a perfect zero dead volume connection every time.

Separation of a Tryptic Digest on ZORBAX MicroBore 300SB-C18

Column: ZORBAX 300SB-C18

863630-902

1.0 x 150 mm, 3.5 µm

Mobile Phase: Gradient: 2-60% B in 60 Min.

A: 0.1% TFA

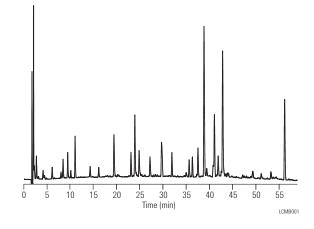
B: 0.075% TFA/80% ACN

Flow Rate: $50 \,\mu\text{L/min}$ Temperature: 50°C

Detector: 215 nm Sample: 2 μL

Tryptic Digest of rhGH

This example of a tryptic digest separated on a MicroBore column demonstrates the high sensitivity and resolution possible with 1.0 mm ID columns.



Biosolutions and Columns for Biologic Characterization

ZORBAX MicroBore (1.0 mm ID)

Description	Size (mm)	Particle Size (µm)	SB-C18 USP L1	SB-C8 USP L7	300SB-C18 USP L1	300SB-C8 USP L7
MicroBore	1.0 x 250	5	USF LI	USF L7	861630-902	03F L7
MicroBore RR	1.0 x 150	3.5	863600-902	863600-906	863630-902	863630-906
MicroBore RR	1.0 x 50	3.5	865600-902	865600-906	865630-902	865630-906
MicroBore RR	1.0 x 30	3.5	861600-902	861600-906		
MicroBore Guard, 3/pk	1.0 x 17	5	5185-5920	5185-5920	5185-5920	5185-5920
Description	Size (mm)	Particle Size (µm)	Eclipse XDB-C18 USP L1	Eclipse XDB-C8 USP L7	Bonus-RP USP L60	Extend-C18 USP L1
MicroBore RR	1.0 x 150	3.5	963600-902	963600-906	863608-901	763600-902
MicroBore RR	1.0 x 50	3.5	965600-902	965600-906	865608-901	765600-902
MicroBore RR	1.0 x 30	3.5	961600-902	961600-906	861608-901	761600-902
MicroBore Guard, 3/pk	1.0 x 17	5	5185-5921	5185-5921	5185-5922	5185-5923
			Poroshell	Poroshell	Poroshell	Poroshell
Description	Size (mm)	Particle Size (µm)	300SB-C18	300SB-C8	300SB-C3	300Extend-C18
MicroBore	1.0 x 75	5	661750-902	661750-906	661750-909	671750-902
MicroBore Guard, 3/pk	1.0 x 17	5	5185-5968	5185-5968	5185-5968	

Preparative HPLC Columns

PLRP-S for Reverse Phase Prep to Process

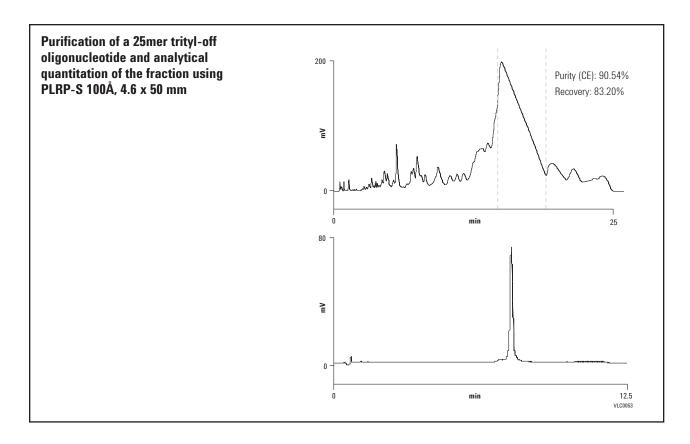
- Discovery stage to multi-kg cGMP production reduces method development time
- Chemical stability for separations, sanitation and regeneration increases selectivity and column lifetime
- Single batch packing of multiple columns reduces system down time and validation costs

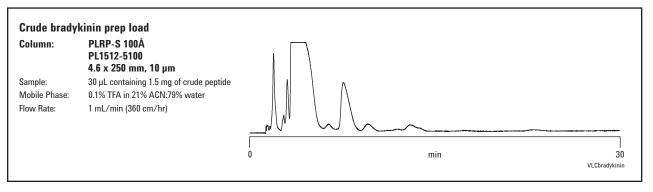
The PLRP-S media, rigid poly(styrene/divinylbenzene) particles, are available in a range of pore sizes for small molecule, synthetic biomolecule and macromolecule purification. Their thermal and chemical stability makes them ideal for purifications that require extreme conditions for sample preparation, compound elution and column regeneration.

Capacity and resolution are two key parameters for maximizing the throughput of a purification. With a wide choice of pore sizes and extended range of operating conditions, PLRP-S provides more options to achieve the optimum process. Particle sizes range from 3 μ m to 50 μ m for scale-up from the μ g/mg discovery stage to multi-kg cGMP production. Excellent chemical stability, up to 1 M NaOH, permits sanitation and regeneration that increase column lifetime. Finished product batch sizes of up to 600 L are available, providing single batch packing of multiple columns.

As part of our commitment to quality and continuity of supply, all manufacturing is carried out under a fully documented process. A Type II Drug Master File and regulatory support files are available for process materials, and facility audits are routinely conducted.

PLRP-S Prep to Process Application Guide					
	PLRP-S Media Pore Size				
Application	100Å	300Å	1000Å	4000Å	
Synthetic biomolecules, peptides and oligonucleotides	•	*			
Recombinant biomolecules, peptides and proteins	•	♦			
Large biomolecules, antibodies, DNA fragments			•	*	
Small molecules, unstable compounds including metal sensitivity	•				





1040

Prep to Process PLRP-S

Size (mm)	Particle Size (µm)	PLRP-S 100Å	PLRP-S 300Å	PLRP-S 1000Å	PLRP-S 4000Å
50 x 300	8	PL1712-6800	PL1712-6801		
50 x 150	30			PL1712-3702	PL1712-3703
50 x 150	15-20	PL1712-3200	PL1712-3201		
50 x 150	10-15	PL1712-3400	PL1712-3401		
50 x 150	10	PL1712-3100	PL1712-3101	PL1712-3102	PL1712-3103
50 x 150	8	PL1712-3800	PL1712-3801		
25 x 300	15-20	PL1212-6200	PL1212-6201		
25 x 300	10-15	PL1212-6400	PL1212-6401		
25 x 300	10	PL1212-6100	PL1212-6101		
25 x 300	8	PL1212-6800	PL1212-6801		
25 x 150	30			PL1212-3702	PL1212-3703
25 x 150	10	PL1212-3100	PL1212-3101	PL1712-3102	PL1712-3103
25 x 150	8	PL1212-3800	PL1212-3801		
25 x 50	10			PL1212-1102	PL1212-1103
Prep to Proces	ss Evaluation PLRP	-S			
4.6 x 250	30			PL1512-5702	PL1512-5703
4.6 x 250	15-20	PL1512-5200	PL1512-5201		
4.6 x 250	10-15	PL1512-5400	PL1512-5401		
4.6 x 250	10	PL1512-5100	PL1512-5101	PL1512-5102	PL1512-5103
4.6 x 250	8	PL1512-5800	PL1512-5801		
4.6 x 150	30			PL1512-3702	PL1512-3703
4.6 x 150	15-20	PL1512-3200	PL1512-3201		
4.6 x 150	10-15		PL1512-3401		
4.6 x 150	10	PL1512-3100	PL1512-3101	PL1512-3102	PL1512-3103
4.6 x 150	8	PL1512-3800	PL1512-3801		

PLRP-S Bulk Media

Particle Size (µm)	Unit	PLRP-S 100Å	PLRP-S 200Å	PLRP-S 300Å	PLRP-S 1000Å	PLRP-S 4000Å
50	1 kg	PL1412-6K00	PL1412-6K05	PL1412-6K01	PL1412-6K02	
	100 g	PL1412-4K00	PL1412-4K05	PL1412-4K01	PL1412-4K02	
30	1 kg				PL1412-6702	PL1412-6703
	100 g				PL1412-4702	PL1412-4703
15-20	1 kg	PL1412-6200		PL1412-6201		
	100 g	PL1412-4200		PL1412-4201		
10-15	1 kg	PL1412-6400		PL1412-6401		
	100 g	PL1412-4400		PL1412-4401		
10	1 kg	PL1412-6100		PL1412-6101	PL1412-6102	PL1412-6103
	100 g	PL1412-4100		PL1412-4101	PL1412-4102	PL1412-4103
8	1 kg	PL1412-6800		PL1412-6801		

PL-SAX and PL-SCX for Prep to Process

- Ion exchange purifications over a wider pH range extend applications
- HPLC flow rates and rapid equilibration reduce purification cycle times
- · Large pore size for improved mass transfer delivers high speed, high resolution purifications

These rigid, strong ion exchange materials are extremely hydrophilic and are designed for purification of biomolecules. The PL-SAX and PL-SCX materials are totally polymeric and are chemically and thermally stable over a full range of HPLC conditions. The strong ion exchange functionalities, covalently linked to a chemically stable polymer, facilitate ion exchange purifications over a wider pH range. This stability can be exploited for column sanitation and clean-up. Thermal stability also enables the use of denaturing conditions and stabilizing/solubilizing agents for the purification of target compounds that may associate or degrade under the purification conditions, such as the purification of synthetic oligonucleotides with self-complementary sequences.

Both the 1000Å and 4000Å wide-pore materials are mechanically stable and robust and can be operated over a wide range of linear velocities, with fast loading of dilute solutions and wash cycles. HPLC flow rates and rapid equilibration reduces purification cycle times.

Packing in dynamic axial compression (DAC) column hardware is straightforward and high efficiency columns are achieved with excellent reproducibility and lifetimes. The 1000Å pore size is for high-capacity purifications and the 4000Å gigaporous particles with improved mass transfer are intended for large biomolecules and high-speed, high-resolution purifications.

Column Specifications		
	PL-SAX	PL-SCX
Matrix	Fully polymeric	Fully polymeric
Pore Sizes	1000Å, 4000Å	1000Å, 4000Å
Particle Sizes	10 μm, 30 μm	10 μm, 30 μm
Bead Form	Rigid spherical	Rigid spherical
Functionality	Quaternary amine	Sulfonic acid
Pressure Stability	3000 psi	3000 psi
Temperature Stability	80°C	80°C
pH Range	1 to 14	1 to 14
Eluent Compatibility	All anion exchange buffers	All cation exchange buffers
Packed Bed Density	0.39 g/mL	0.39 g/mL

Purification of a large oligonucleotide

Column: PL-SAX 1000Å, 8 μm

Mobile Phase: A: 93% 0.1 M TEAA, pH 7:7% ACN

B: 93% 0.1 M TEAA, 3.24 M ammonium

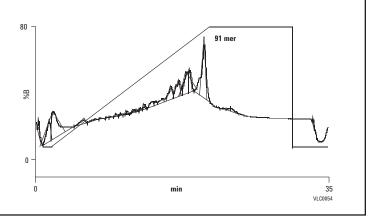
acetate, pH 7:7% ACN

 Gradient:
 0-100% B in 20 min

 Flow Rate:
 1.5 mL/min

 Temperature:
 60°C

 Detector:
 UV, 290 nm



Prep to Process PL-SAX and PL-SCX

Dimensions	Particle Size (µm)	PL-SAX 1000Å	PL-SAX 4000Å	PL-SCX 1000Å	PL-SCX 4000Å
100 x 300	30	PL1851-3102	PL1851-3103	PL1845-3102	PL1845-3103
100 x 300	10	PL1851-2102	PL1851-2103	PL1845-2102	PL1845-2103
50 x 150	30	PL1751-3702	PL1751-3703	PL1745-3702	PL1745-3703
50 x 150	10	PL1751-3102	PL1751-3103	PL1745-3102	PL1745-3103
25 x 150	30	PL1251-3702	PL1251-3703	PL1245-3702	PL1245-3703
25 x 150	10	PL1251-3102	PL1251-3103	PL1245-3102	PL1245-3103
25 x 50	10	PL1251-1102	PL1251-1103	PL1245-1102	PL1245-1103
7.5 x 150	8	PL1151-3802	PL1151-3803		
7.5 x 50	8	PL1151-1802	PL1151-1803	PL1145-1802	PL1145-1803
4.6 x 250	30	PL1551-5702	PL1551-5703	PL1545-5702	PL1545-5703
4.6 x 250	10	PL1551-5102	PL1551-5103	PL1545-5102	PL1545-5103
4.6 x 150	30	PL1551-3702	PL1551-3703	PL1545-3702	PL1545-3703
4.6 x 150	10	PL1551-3102	PL1551-3103	PL1545-3102	PL1545-3103

PL-SAX and PL-SCX Bulk Media

Particle Size (µm)	Unit	PL-SAX 1000Å	PL-SAX 4000Å	PL-SCX 1000Å	PL-SCX 4000Å
30	1 kg	PL1451-6702	PL1451-6703	PL1445-6702	PL1445-6703
	100 g	PL1451-4702	PL1451-4703	PL1445-4702	PL1445-4703
10	1 kg	PL1451-6102	PL1451-6103	PL1445-6102	PL1445-6103
	100 g	PL1451-4102	PL1451-4103	PL1445-4102	PL1445-4103

High Efficiency Purification for Biomolecule Separations

- Small column sizes for high-speed media selection, method development and purification
- Comprehensive range of selectivities
- · Packed columns and bulk media

Agilent offers a range of high-efficiency, small-particle polymeric HPLC materials. These are prepacked preparative columns and bulk media for reverse phase, normal phase and ion exchange purification. A range of pore sizes is available that provides maximum capacity for all applications, from small molecules through biological macromolecules.

Biomolecule Separations

Sample	Separation	Column
Synthetic Peptides	Reverse Phase	VariTide RPC
		PLRP-S 100Å, 10 μm
		PLRP-S 300Å, 8 μm
Synthetic Peptides	Anion Exchange	PL-SAX 1000Å, 8 μm
Recombinant Peptides and Proteins	Reverse Phase	PLRP-S 100Å, 10 μm
		PLRP-S 300Å, 8 μm
		PLRP-S 1000Å, 8 μm
	Anion Exchange	PL-SAX 1000Å, 8 μm
	Cation Exchange	PL-SCX 1000Å, 8 μm
Macromolecular Plasmids	Reverse Phase	PLRP-S 4000Å, 8 μm
	Anion Exchange	PL-SAX 4000Å, 8 μm

High Efficiency Purification for Biomolecule Separations

Size (mm)	Particle Size (µm)	PLRP-S 100Å	PLRP-S 300Å	PL-SAX 1000Å	PL-SAX 4000Å	PL-SCX 1000Å	PL-SCX 4000Å	VariTide RPC
100 x 300	10			PL1851-2102	PL1851-2103	PL1845-2102	PL1845-2103	
100 x 300	8	PL1812-6800	PL1812-6801					
50 x 300	8	PL1712-6800	PL1712-6801					
25 x 300	8	PL1212-6800	PL1212-6801					
7.5 x 300	8	PL1112-6800	PL1112-6801	PL1112-6802				
7.5 x 150	8			PL1112-3802				
7.5 x 50	8			PL1112-1802	PL1112-1803			
21.2 x 250								PL1E12-5A05
10 x 250								PL1012-5A05
High Efficiency	Bulk Media							
100 g	10	PL1412-4100	PL1412-4101	PL1451-4102	PL1451-4103	PL1445-4102	PL1445-4103	PL1412-4A05
1 kg	10	PL1412-6100	PL1412-6101	PL1451-6102	PL1451-6103	PL1445-6102	PL1445-6103	PL1412-6A05

Peptide Solutions

VariPep Peptide Solutions

VariPep is a cost-effective solution for the production of synthetic peptides. This portfolio of products lets you manage the cost and efficiency of high-volume synthetic peptide production, from µg to g scale. These products provide a solution for peptide houses that manufacture small quantities of hundreds/thousands of peptides where manufacturing time is the economic driving force. VariPep includes the following products:

- StratoSpheres: Highest quality supports for peptide synthesis
- VariTide RPC: A universal RP-HPLC column for synthetic peptide purification
- VariPure IPE: A unique material for ion-pair extraction

Tips & Tools

More information is a click away. We have a variety of educational primers, application notes, maintenance guides, and literature available from Agilent for free.

To learn more, visit www.agilent.com/chem/OnlineLibrary

StratoSpheres

- Very high yields maximize productivity
- Reduce cost of raw materials
- High reproducibility, batch after batch

From the extensive range of StratoSpheres resins, those designed specifically for solid phase synthesis of peptides have been selected for inclusion in the VariPep portfolio. StratoSpheres particles are manufactured using a proprietary technique, which ensures exceptional control and reproducibility of loading. This has the benefit of giving exceptional yields of peptide product and reducing raw material costs.

Resins are available for producing both peptide acids and peptide amides using Fmocand Bmoc-chemistries. To simplify the synthesis, some Stratospheres products can be purchased with the first amino acid pre-attached.

StratoSpheres

	Loading	-	
Description	(mmol/g: µm)	Unit	Part No.
Peptide Acids			
Boc-chemistry, PL-CMS	1.0: 75-150	5 g	PL1461-1799*
		25 g	PL1461-3799*
Fmoc-chemistry, PL-Wang	0.9: 75-150	5 g	PL1463-1799*
		25 g	PL1463-3799*
Fmoc-chemistry (mild cleavage), PL CI-Trt-CI	1.4: 75-150	5 g	PL3473-1799
		25 g	PL3473-3799
Peptide Amides			
Boc-chemistry, PL-MBHA	1.1: 75-150	5 g	PL3484-1799*
		25 g	PL3484-3799*
Fmoc-chemistry, PL-Rink	0.7: 75-150	5 g	PL1467-1799*
		25 g	PL1467-3799*
Fmoc-chemistry (mild cleavage), PL-Sieber	0.6: 75-150	5 g	PL3483-1799
		25 g	PL3483-3799

^{*}Also available with first amino acid attached

VariTide RPC Columns

- A single column to cover the full range of synthetic peptides
- Small particle size for maximum efficiency, even with 1 and 2 in. prep columns
- Bulk media to pack 1 and 2 in. prep columns for the purification of mg to g quantities

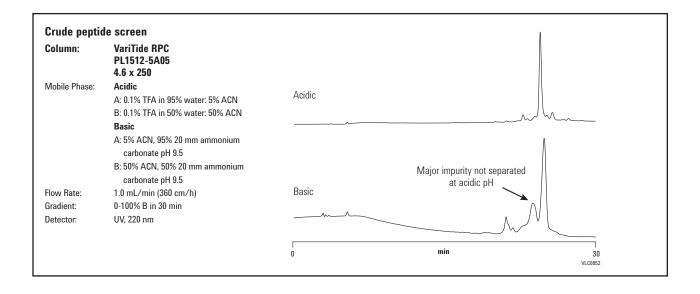
VariTide RPC columns and media are part of the VariPep Peptide Solution. This is the recommended option for cost-effective separation and purification of synthetic peptides using generic methods.

VariTide RPC Columns

Size (mm)	Part No.
21.2 x 250	PL1E12-5A05
10 x 250	PL1012-5A05
4.6 x 250	PL1512-5A05

VariTide RPC Bulk Media

Description	Part No.
100 g	PL1412-4A05
1 kg	PL1412-6A05



Biosolutions and Columns for Biologic Characterization

VariPure IPE

- Pre-packed for convenience
- Removal of ion-pairing agents for improved productivity
- High performance and economy for excellent efficiency

VariPure IPE is a polymer-supported quaternary-amine resin with a bicarbonate counter ion, designed for removing acidic ion-pair reagents, such as trifluoracetic acid (TFA), formic acid or acetic acid. VariPure IPE is a high performance and economical acid removal material conveniently supplied as pre-packed SPE type devices. The particle size, capacity and device geometry are matched to provide sufficient residence time to achieve effective ion-air extraction under gravity flow. For acid labile peptides, removal of the ion-pairing agent prevents acid degradation of the peptide during post-HPLC work-up, and increases the yield of purified product.

VariPure IPE

Loading	Counter-ion Removal Capacity	Unit	Part No.
100 mg per 3 mL tube	~ 5 mL 0.1% TFA	50/pk	PL3540-D603VP
500 mg per 6 mL tube	~ 25 mL 0.1% TFA	50/pk	PL3540-C603VP
1 g per 20 mL tube	~ 50 mL 0.1% TFA	25/pk	PL3540-P603VP
25 g			PL3549-3603VP



Oligo Solutions

StratoSpheres DNA Synthesis Cartridges

- Greater yields of full length products than controlled-pore glass
- Inert support prevents side reactions and improves quality of the end product
- 1000Å pore size permits synthesis of longer oligonucleotide sequences, up to 70mer
- · Certificate of Analysis offered for every batch

StratoSpheres DNA Synthesis Cartridges make it easy to obtain high-quality synthetic DNA oligonucleotides. The high-yielding polystyrene packing delivers more full-length product than conventional controlled-pore glass supports. In addition, the hydrophobic nature of the polystyrene promotes coupling and minimizes non-specific binding to maximize production efficiency. These high-throughput cartridges deliver very economical oligonucleotide synthesis, and provide the high performance expected from macroporous polystyrene supports. StratoSpheres DNA synthesis cartridges deliver maximum flexibility in high-throughput environments.

StratoSpheres DNA Cartridges

	Size	,
Description	(nmol)	Part No.
StratoSpheres DNA DMT bz dA	40	PL3554-1602dAbz
	200	PL3554-4602dAbz
StratoSpheres DNA DMT bz dC	40	PL3554-1602dCbz
	200	PL3554-4602dCbz
StratoSpheres DNA DMT ac dC	40	PL3554-1602dCac
	200	PL3554-4602dCac
StratoSpheres DNA DMT ibu dG	40	PL3554-1602dGibu
	200	PL3554-4602dGibu
StratoSpheres DNA DMT dmf dG	40	PL3554-1602dGdmf
	200	PL3554-4602dGdmf
StratoSpheres DNA DMT dT	40	PL3554-1602dT
	200	PL3554-4602dT

Biosolutions and Columns for Biologic Characterization



TOP Cartridges

- Superior yield and purity come from proprietary polymeric resins and optimized buffers
- Typical yield is more than 85% and typical purity is over 90%, eliminating the need for multiple sample-loading steps
- Agilent TOP cartridges use up to two thirds less reagent than products from other vendors

TOP, TOP-DNA and TOP-RNA cartridges provide a high-throughput, simple, cost-effective solution for DNA and RNA oligonucleotide purification. The TOP product range incorporates a unique 96-well plate with removable tubes, streamlined gravity flow or vacuum procedure, and proprietary polymeric resin. Agilent's innovative technology delivers superior yield and purity for standard oligos up to 1 µmol synthesis scale and up to 150mer in length. Flexibility is assured from a choice of simple gravity flow (for walk-away and low initial setup cost) or vacuum procedure (for fast turnaround – less than 15 minutes for the entire purification process). Up to 10 minutes drying time between each step is permissible with no effect on purification results (drying time after the acetonitrile conditioning step should be kept to a minimum).

TOP-DNA Cartridges

- Fast throughput improves production efficiency
- Pre-HPLC "sample prep" ability maximizes utility
- Gravity (TOP) or vacuum flow (TOP-DNA) ensures flexibility

TOP-DNA is a high-throughput, simple, fast, cost-effective solution that purifies oligos up to 150mer in length. Its high binding capacity can purify DNA oligos from 200 nmol to 1 µmol synthesis scales. TOP-DNA can also be used for sample preparation before HPLC purification for very high quality oligos in large-scale analysis. The proprietary polymeric resin is compatible with direct loading of AMA deprotected oligo solutions.

Tips & Tools

Don't forget, we have special offers throughout the year.

To learn more, visit www.agilent.com/chem/specialoffers

TOP-RNA Cartridges

- A complete solution for RNA oligo purification to enhance productivity
- High throughput and automation friendly, freeing up operator time
- Less reagent use reduces operating costs

With TOP-RNA you can purify short and long RNA oligos, siRNA to 21-mer and long RNA to 60-80 mer. The high binding capacity purifies RNA oligos up to 1 μ mol. The proprietary polymeric resin and validated protocol allow deprotection of 2'hydroxyl group without removal of the 5' trityl group.

TOP, TOP-DNA and TOP-RNA Cartridges

	Sorbent			
Description	Mass (mg)	Volume (mL)	Unit	Part No.
TOP-RNA well plate tubes for 1 µmol scale	100	1.8	96/pk	7573915C
TOP-DNA well plate tubes for 1 µmol scale	150	1.8	96/pk	7572915C
TOP-DNA well plate tubes for 1 µmol scale	150	1.8	20 x 96/pk	7572915B
TOP well plate tubes for 50 nmol scale	25	1.8	96/pk	75719025
TOP well plate tubes for 200 nmol scale	50	1.8	96/pk	75719050
TOP well plate tubes for 200 nmol scale, high capacity	100	1.8	96/pk	7571901C
TOP well plate tubes for 200 nmol scale, vacuum compatible	150	1.8	96/pk	7561915C
TOP well plate tubes for 200 nmol scale, vacuum compatible	150	1.8	15 x 96/pk	7571915B
96-well collection plate		2.0	25/pk	WA77015200
96-well collection plate		750 μL	25/pk	WA77015750
96-well plate sealing mat			50/pk	5133005
Disposable waste tray			25/pk	5133001
TOP reusable base plate				75400001

■ LC AND LC/MS TROUBLESHOOTING

Symptom Type	Possible Cause	Solution
Baseline disturbance at void time	Positive/negative — Difference in refractive index of injection solvent	Use mobile phase for sample solvent
Detector leaks	Plugged inlet frit	Replace seals/gaskets
Drifting baseline	Positive direction — Contaminant buildup/elution	Flush column, cleanup sample, use pure solvents
	Positive/negative — Difference in refractive index of injection solvent	Use mobile phase for sample solvent
	Negative direction (gradient) — Absorbance of "A" mobile phase solvent	Use non-absorbing or HPLC-grade or better solvent
	Positive direction (gradient) — Absorbance of "B" mobile phase solvent	Use non-absorbing or HPLC-grade or better solvent
	Random — Temperature changes	Insulate column and tubing
	Random — Temperature changes	Thermostat column and tubing
	Wavy or undulating — Temperature changes in room	Monitor room temperature and control
Ghost peaks	Peaks from previous injection	Flush column to remove contaminants
	Contamination	Sample cleanup or pre-fractionation
	Unknown interferences in samples	Sample cleanup or pre-fractionation
	Ion pair — Upset equilibrium	Prepare sample in actual mobile phase to minimize disturbance
	Peptide mapping — Oxidation of TFA	Prepare fresh daily; use anti-oxidant
	Reversed phase — Contaminated water	Check suitablity of water by running different amount through reversed phase column and measure peak height with elution; use HPLC grade solvents
	Spikes — Bubbles in solvent	De-gas solvents
High column backpressure	Column blockage with irrev, adsorbed sample	Better sample cleanup; use guard column
	Mobile phase viscosity too high	Use lower viscosity solvents or higher temperature
	Particle size too small	Use larger d _p packing
	Plugged inlet frit	Replace column
	Plugged inlet frit	Reverse solvent flow
Leak	Subtle – White powder at fitting/loose fitting	Tighten fitting, cut tubing, or replace ferrule
Leak, injection valve	Catastrophic – Worn valve rotor	Replace rotor in valve
Leak, column or other fittings	Catastrophic – Loose fittings	Tighten or replace fitting
Leak, pump	Catastrophic — Pump seal failure	Replace pump seal

(Continued)

Symptom Type	Possible Cause	Solution
Negative peaks	RI detector — solute refractive index less than solvent	No problem; reverse polarity to make positive
	UV detector — solute absorbance less than mobile phase	Use mobile phase with lower UV absorbance; do not recycle solvent too long
Noisy baseline	Random — Contaminant buildup	Flush column; cleanup sample; use HPLC-grade solvent
	Continuous — Detector lamp problem	Replace UV lamp (lasts 1000 hrs)
	Occasional – External electrical interference	Use voltage stabilizer for LC system
	Sample volume too large	Injection volume should be 1/6 when mobile phase used for injection
Peak doubling	Injection solvent too strong	Use weaker injection solvent or mobile phase
	Blocked frit	Replace and use 0.5 µm porosity in-line filter
	Column void or channeling	Replace column; for some columns, fill in void with packing
	Unswept injector flowpath	Replace injector rotor
	Void at head of column	Replace column, top off column with packing
	Column overloaded with sample	Use higher capacity stationary phase
		Increase column diameter
		Decrease sample size
	Single peak – interfering components	Sample cleanup; prefractionation
Peak tailing	Beginning of peak doubling	See "peak doubling"
	Unswept dead volumes	Minimize number of connections
		Ensure injector seal is tight
		Ensure fittings are properly seated
	Basic compounds — Silanol interactions	Choose endcapped bonded phase
	Basic substances — Silanol interactions	Switch to polymeric phase
		Use stronger mobile phase or add competing base (e.g. TMA)
	Silica-based — Column degradation	Use speciality column; polymeric column or sterically protected

(Continued)

Symptom Type	Possible Cause	Solution
Peaks are broad	Injection volume too large	Decrease solvent strength of injection solvent to focus solute
	Peak dispersion in injector valve	Introduce air bubble in front/back of sample to decrease dispersion
	Sampling rate of data system too slow	Increase frequency of sampling
	Slow detector time constant	Adjust time constant to match peak width
	Mobile phase viscosity too high	Increase column temperature
	Detector cell volume too large	Use smallest possible cell volume with no heat exchanger in system
	Injector volume too large	Decrease injection volume
	Long retention times	Use gradient elution or stronger mobile phase
Pressure fluctuation	Leaky check valve	Replace check valve
	Pump seal leaks	Replace pump seals
	Buildup of particulates	Filter sample; in-line filter; filter mobile phase
Pressure increasing	Buildup of particulates	Filter sample; in-line filter; filter mobile phase
	Water/organic systems – buffer precipitation	Test buffer-organic mixtures; ensure compatibilty
Retention beyond total permeation volume	Size exclusion — Specific interactions	Add mobile phase modifiers or change solvent
Retention times changing	Column temperature varying	Thermostat column; insulate column; ensure lab temperature constant
	Equilibration time insufficient with gradient run or changes in isocratic mobile phase	Make sure at least 10 column volumes pass through column after solvent change or gradient conclusion
	Selective evaporation of mobile phase component	Less vigorous helium sparging; keep solvent reservoirs covered; prepare fresh mobile phase
	Buffer capacity insufficient	Use >20 mM concentration of buffer
	Inconsistent on-line mobile phase mixing	Ensure gradient system delivering constant composition; check vs. manual prep of mobile phase
	Contamination buildup	Occasionally flush column with strong solvent to remove contaminants
	First few injections – Adsorption on active sites	Condition column by initial injection of concentrated sample

(Continued)

Symptom Type	Possible Cause	Solution
Retention times decreasing	Flow rate increasing	Check pump to make sure correct; if not, reset
	Column overloaded with sample	Decrease sample size
	Loss of bonded stationary phase	Keep mobile phase pH between 2 and 8.5
Retention times increasing	Flow rate is slowing	Fix leaks in liquid lines, replace pump seals, check for pump cavitation or air bubbles
	Active sites on silica packing	Use mobile phase modifier
	Loss of bonded stationary phase	Keep mobile phase pH between 2 and 8.5
	Mobile phase composition changing	Make sure mobile phase container is covered
	Active sites on silica packing	Add competing base to mobile phase
	Active sites on silica packing	Use higher coverage packing for stationary phase
Sensitivity problem	Peaks are outside of linear range of detector	Dilute/concentrate to bring into linear region
	First few sample injections — Absorption of sample in loop or column	Condition loop/column with concentrated sample
	Autosampler flow lines blocked	Check flow and make sure no blockages
	Injector sample loop underfilled	Make sure that loop is overfilled with sample
	Sample-related losses during preparation	Use internal standard during sample prep; optimize sample prep method
Slow column equilibration times (ion pairing)	Equilibration time slow for long-chain ion pairing reagents	Use shorter alkyl chain ion-pair reagent

Symptom Type	Solution
No peaks	Spray from the nebulizer
	Make sure capillary voltage is set correctly
	Make sure LC/MSD is tuned correctly
	Make sure LC/MSD pressures are within normal ranges
	Check drying gas flow and temperature
	Make sure fragmentor is set correctly
Poor mass accuracy	Recalibrate the mass axis
	Make sure ions used for tuning span mass range of sample ions and show strong stable signals
Low signal	Check the solution chemistry; make sure solvent is appropriate for sample
	Make sure sample is fresh and has been stored correctly
	Make sure LC/MSD is tuned correctly
	Check the nebulizer condition
	Clean the capillary entrance
	Check the capillary for damage and contamination
Unstable signal	Make sure drying gas flow and temperature are correct for the solvent flow
	Make sure solvent is throroughly degassed
	Make sure LC backpressure is steady; this indicates a steady solvent flow

(Continued)

Tips & Tools

More information is a click away. We have a variety of educational primers, application notes, maintenance guides, and literature available from Agilent for free.

To learn more, visit www.agilent.com/chem/OnlineLibrary

Symptom Type	Solution
High spectral noise	Use appropriate mass filter values
	Check spray shape; nebulizer may be damaged or set incorrectly
	Make sure drying gas flow and temperature are correct for the solvent flow
	Make sure solvent is throroughly degassed
	Make sure LC backpressure is steady; this indicates a steady solvent flow
	If you are using water as part of the mobile phase, make sure it is de-ionized (>18MW
Droplets, not spray, exiting the nebulizer	Make sure nebulizing gas pressure is set high enough for the LC flow
	Check position of needle in nebulizer
	Stop solvent flow and remove nebulizer assembly
	Examine end of nebulizer for damage
No flow	Make sure LC is on and there is sufficient solvent in correct bottle
	Check for LC error messages
	Check for blockages
	Repair or replace any blocked components
	Check for leaks
	Make sure MS stream selector valve is set to LC to MSD
Undesired fragmentation	(APCI vs. Electrospray)
	APCI temperature is too high
	Fragmentor voltage is set too high

Tips & Tools

Agilent offers a variety of e-Seminars and on-site training to help you learn how to be a more effective chromatographer.

For more information, visit www.agilent.com/chem/education



This information is subject to change without notice. © Agilent Technologies, Inc. 2011

