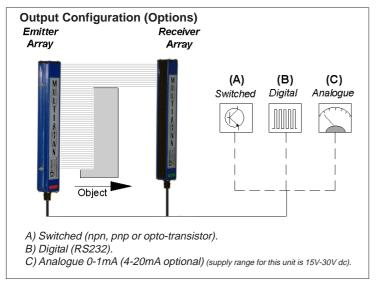


SPECIFICATION - GENERAL	
Supply	10-30V dc (15-30V dc analogue o/p units)
Output	Optional choice of: switched (npn, pnp or
	opto-transistor, digital RS232, analogue
	0-1mA or 4-20mA
Indication	Output state LED
Operating Range	100mm upto 2M max.
Beam Pitch	3mm
No. of Beams	30 standard, may be increased in multiples of 30
Mounting	M4 x 12mm adjustable fixing studs (supplied)

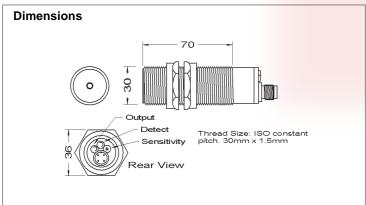


PB1TS2/C Sensor

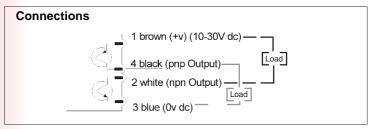
This is a broad beam sensor and is typically used on bottling lines, and will work with either glass or plastic containers.

The sensor will ignore small gaps between bottles etc.





SPECIFICATION -	GENERAL
Supply	10-30V dc
Output	1 npn Rated @ 30V dc
	1 pnp / 100mA max.
Indication	Output state and Detect LED's
Sensitivity	Adjustable 0-100%
Weight	120g



Accessories: Connector

ACCESSORIES

A range of ancillary items for use with specified synatel units.

