JNIT 42 – CROSSGATE ROAD – PARK FARM INDUSTRIAL ESTATE – REDDITCH – WORCS – B987SN

tel 01527 503 303 - fax 01527 503 325 - web www.treblerfabrications.co.uk

BAR / TRASH SCREENS

Many inlets or indeed sewage treatment plants call for a simple bar screen or better known as a trash screen.

In addition to these plants, bar screens may be installed at the mouth of a river.

These screens will prevent unwanted debris entering the downstream area and can easily be racked from time to time manually.

Generally Bar / Trash screens are supplied in mild steel which are treated to BS 1461 hot dipped galvanized.

Alternatives are grade 304ss and 316ss in aggressive environments.

All manufacture is bespoke and each installation will call for a special size and shape. This can be offered by providing a detailed drawing. The alternative is a site survey.



BAR / TRASH SCREENS

Bar Trash Screens

Operating Duty

Application: Debris Restriction

Type of Mounting: Side and invert rebates

Type of Media: Water and Sewage

Direction of Flow: On seat

Options

Mounting: Side wall mounted in channel

Size Range: Any size from 150mm to 2000mm

in square or rectangular format

Construction Materials

ITEM DESCRIPTION MATERIAL

1 Bar Screen Mild Steel, BS 4360 Gr 43A

Stainless Steel, BS 970 Gr 304 Stainless Steel, BS 970 Gr 316

2 Fasteners Stainless Steel BS 6105, Gr A4

BAR TRASH SCREENS

STANDARDS AVAILABLE ARE

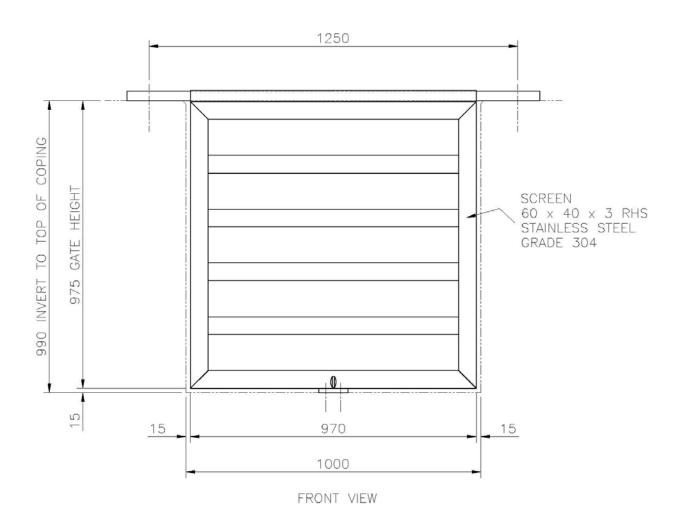
SMALL RANGE	MEDIUM RANGE	LARGE RANGE
Ø10	Ø12	Ø15 B

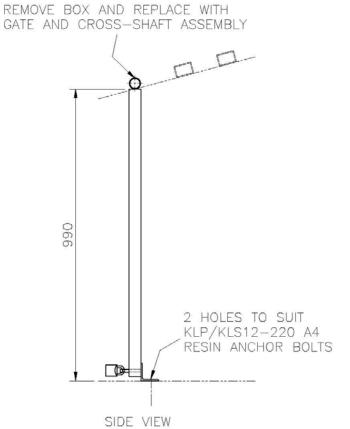
MATERIAL AVAILABILITY : MILD STEEL

STAINLESS STEEL GRADE 304 STAINLESS STEEL GRADE 316

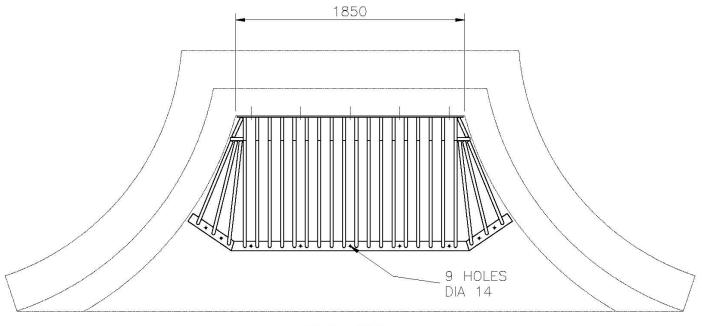
	OPTIONS
PART A	ANGLE, CHANNEL, FLAT OR ROUND BAR
PART B	ROUND BAR OR FLAT

TYPICAL DRAWING OF SWING TYPE BAR TRASH SCREEN

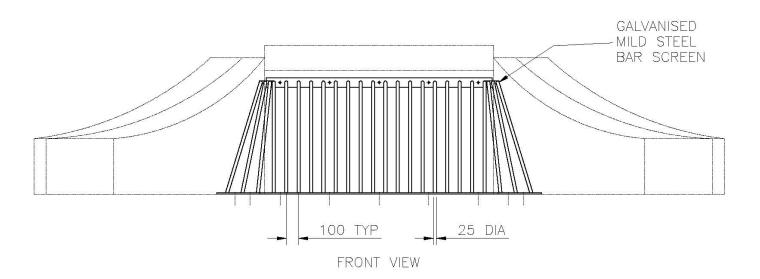


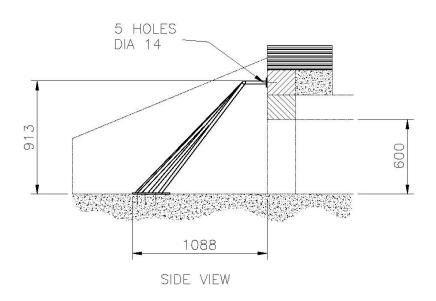


TYPICAL DRAWING OF FIXED TYPE BAR TRASH SCREEN

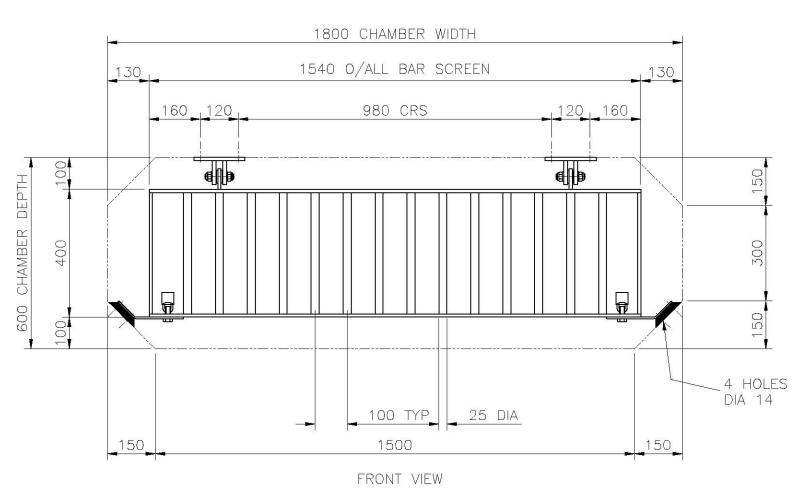


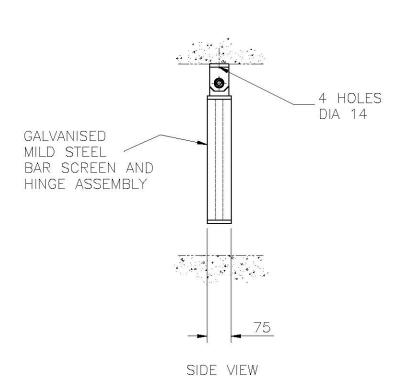
PLAN VIEW



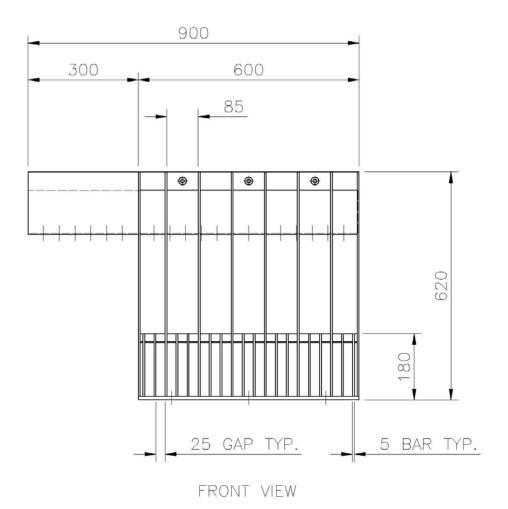


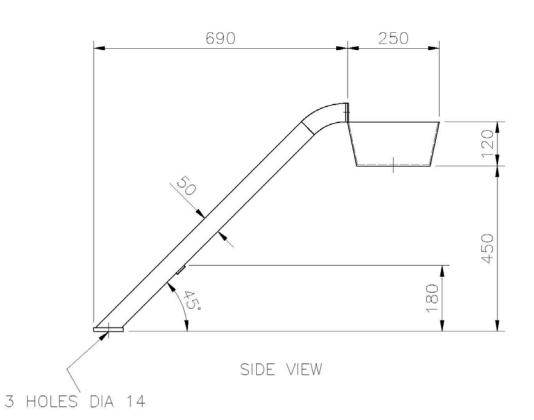
TYPICAL DRAWING OF HINGED TYPE BAR TRASH SCREEN



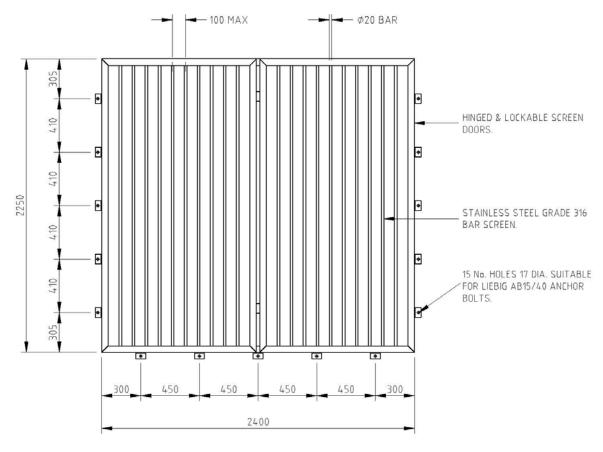


TYPICAL DRAWING OF FIXED TYPE c/w TROUGH BAR TRASH SCREEN

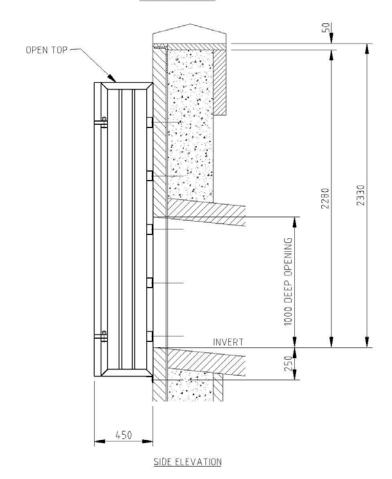




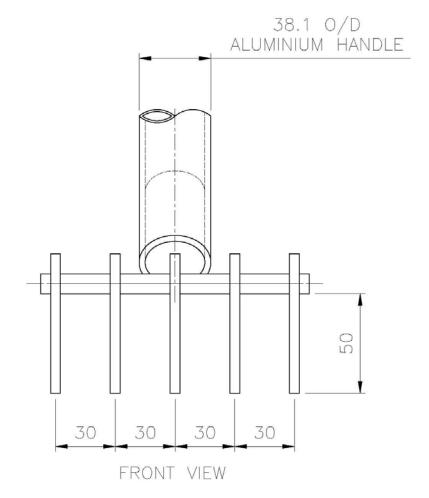
TYPICAL DRAWING OF SIDE HINGED FRONT OPENING BAR TRASH SCREEN

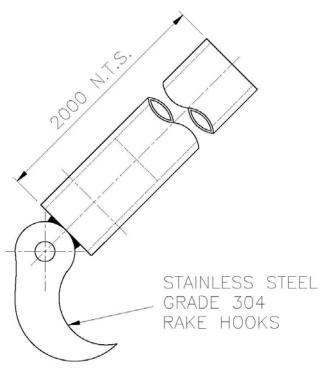


FRONT ELEVATION



TYPICAL DRAWING OF RAKE TO SUIT BAR TRASH SCREEN





SIDE VIEW