PRESSURE TECH

HYD 690 SERIES

'Low Flow' Hydraulic Reducing Regulator Piston Sensed for outlet control to 690bar / 10000psi



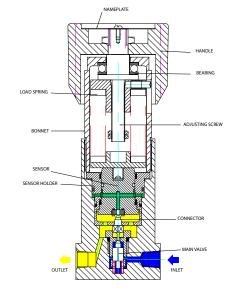
The HYD 690 is the compact version of the highly successful LF-690 series regulator, it has been designed as an economical alternative to the LF-690, yet still incorporates all the key features of the larger regulator including ceramic seats. The ceramic ball has a 'glass like' finish to provide a positive shut-off and is also fully supported to ensure fixed travel in the 'Y' axis. The regulator is self-relieving with a segregated captured vent as standard.

APPLICATIONS:

- Wellhead logic and control systems
- Subsea valve actuator control
- Valve test rigs
- Liquid sampling
- Hydraulic power packs

FEATURES:

Compact economical design 690bar / 10000psi inlet pressure Precision machined sensing elements Load bearings and large handwheel for low torque adjustment SS Panel Mounting Ring



STANDARD MATERIALS OF CONSTRUCTION

Regulator part	Material
Bodies and Bonnets	316SS
Main valve pin	Ceramic TX2000
Seat	Ceramic TX3000
Valve spring	Inconel
Sensor and Holder	316SS
Handwheel	Nylon
Spring rests	316SS
'O' ring seals	NBR, Viton or EPDM
Adjusting screw	Ali Bronze
Loading Spring	Spring Steel
Lubricant	Krytox GPL 205

NOTE: Product availability and specifications contained herein are subject to change without notice. Consult local distributor or factory for potential revisions and/or service related issues. // pg 1 of 2

PRESSURE TECH LTD, Unit 24, Graphite Way, Hadfield, Glossop, Derbyshire SK13 1QH Tel: +44 (0)1457 899307 Fax: +44 (0)1457 899308 e-mail: info@pressure-tech.com

www.pressure-tech.com

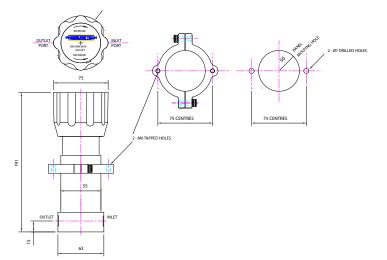




HYD 690 SERIES

'Low Flow' Hydraulic Reducing Regulator Piston Sensed for outlet control to 690bar / 10000psi

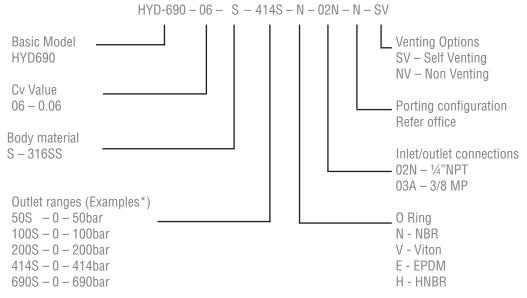
INSTALLATION DIMENSIONS:



SPECIFICATION :

Max rated inlet pressure690bar (10,000psi)	
Outlet ranges up to 690bar (10000psi)	
Design Proof pressure150% max WP	
LeakageZero drops of water at max inlet pressure	
Weight2.5 kg	

ORDERING INFORMATION:



• SS Panel Mounting Ring: PT-C-061-005 (optional extra)

• Maximum outlet pressure can be set to specific requirements

NOTE: Product availability and specifications contained herein are subject to change without notice. Consult local distributor or factory for potential revisions and/or service related issues. // pg 2 of 2

PRESSURE TECH LTD, Unit 24, Graphite Way, Hadfield, Glossop, Derbyshire SK13 1QH Tel: +44 (0)1457 899307 Fax: +44 (0)1457 899308 e-mail: info@pressure-tech.com

www.pressure-tech.com



