Intrinsically Safe Field Display for use with Easidew I.S. and Easidew PRO I.S.





The Intrinsically Safe Field Display is a 4-digit loop-powered local monitor for the Easidew PRO I.S. and Easidew I.S. transmitters. It is certified with ATEX, IECEx, UKCA and FM and housed in an IP66 enclosure with a terminal compartment for wiring. The measurement unit can be labelled as $ppm_{v'}$ $ppm_{w'}$ °C dp or °F dp.

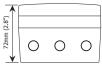
Highlights

- Loop powered 4-20mA indicator. Intrinsically safe certified with ATEX, IECEx, UKCA and FM
- Operating temperature between -40 and +70°C
- Bold 34mm high 4 digit display with optional backlight
- Robust GRP enclosure providing IP66 protection. Can be mounted by itself or inside a sampling system enclosure
- Built-in terminal compartment for easy wiring
- Two optional galvanically isolated solid state alarm outputs

Dimensions







(Plain, unthreaded 22.25mm diameter entries for FM and cFM version)

Technical Specifications			
Input			
Current	4 to 20mA		
Voltage drop	Less than 1.2V at 20°C Less than 1.3V at -40°C Less than 5V with optional loop powered backlight		
Display			
Туре	Liquid crystal, non-multiplexed 4 digits 34mm high		
Resolution	Dewpoint: 0.1 °C/°F ppm _v /ppm _w : 1 for 1000 – 9999 0.1 for 100.0 – 999.9 0.01 for 10.00 – 99.99 0.001 for 0.000 – 9.999		
Span	Adjustable between 0 & ± 9999 with a 20mA input		
Zero	Adjustable between 0 & ± 9999 with 4mA input		
Over-range/Under-range	9999 or –9999 with all decimal points flashing		
Certification (Display Only)			
ATEX/UKCA	Group II Category 1GD Ex ia IIC T5 Ga Ta = -40 to +70°C		
IECEx	Ex ia IIC T5 Ga Tamb = -40 to 70°C		
FM	CL I, II, III: Div 1: GP A, B, C, D, E, F & G T4 @ 70°C		
Environmental			
Operating temperature	-40 to +70°C (-20 to +60°C for FM version)		
Storage temp	-40 to +85°C		
Humidity	to 95% at 40°C non-condensing		
Enclosure	IP66		
Mechanical			
Terminals	Screw clamp for 0.5 to 1.5mm² conductors		
Weight	1.7kg		
Accessories			
Backlight	Green, loop powered. Voltage drop of indicator plus backlight less than 5V		
Alarms	Two alarm outputs each of which may be independently configured. Isolated solid state switch complying with requirements for simple apparatus. $R_{\text{on}} 5\Omega + 0.7 \text{V max} \\ R_{\text{off}} 1 \text{M}\Omega \text{min}$		
External keypad	Membrane keypad enables indicator to be configured without removing cover.		
Stainless steel legend plate	Etched legend plate with tag number or application attached to front of the instrument		
Pipe mount kit	Stainless steel bracket secured by two stainless steel worm drive hose clips for 60 to 80mm outside diameter vertical or		

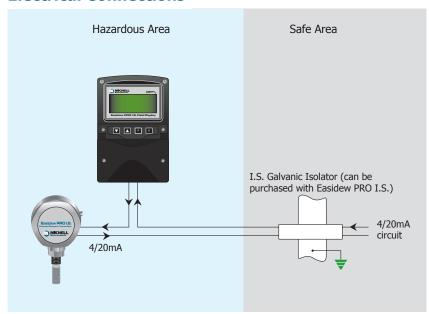


60 to 80mm outside diameter vertical or

horizontal pipe

Intrinsically Safe Field Display

Electrical Connections



Accessories

Pipe mount kit	EPD-PMK
Connection kit (including 2 cable glands and 0.5 meter cable BS5308, crimped)	EPD-CAB

Ordering Codes

To construct the order code, select the relevant feature from the tables below, starting with the base model, which is {Feature A} and then add on option to create a string: {Feature A}+{Feature B}+{Feature D}+{Feature E}+{Feature F}+{Feature G}

Order example: EPD + BX(0/100P) + C1 + D2 + E1 + F1 + G1

Facility PDO I C Field Display 0 to 100 ppm and packlight tographer and packets

Easidew PRO I.S. Field Display, 0 to 100 ppm_v , no backlight, tag plate, no alarms and no keypad, ATEX+IECEx certification.

