
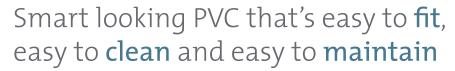
PanelStyle



PVC panelling for walls and ceilings

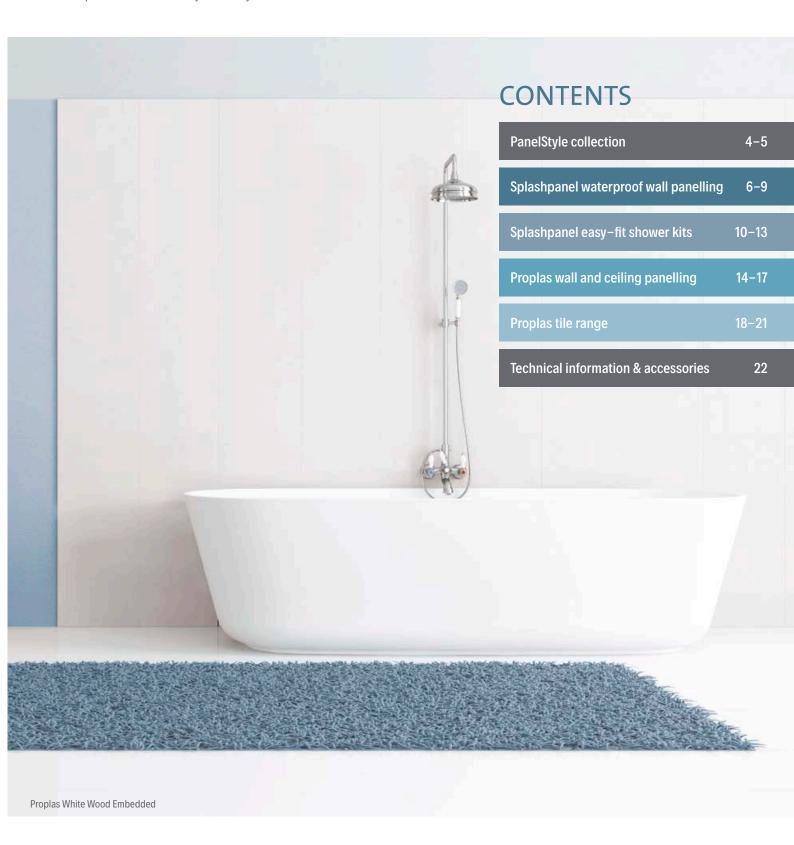
COVER EVERY SURFACE IN STYLE







Give your home the wow factor with smart PVC panels. Choose from various ranges of fabulous contemporary designs and do it in style with PanelStyle. Our PVC wall and ceiling panelling is an attractive, cost effective alternative to tiles, paint or wallpaper. It is 100% waterproof, quick and easy to fit and comes in a range of thicknesses to suit every budget and application – and with so many designs to choose from, it's the perfect solution for any and every room.



SURROUND YOURSELF IN

PanelStyle





















Superb collections of stylish wall and ceiling panels for every room in your home



Designed for walls, Splashpanel is a stylish and cost effective alternative to tiles. Panels are 100% waterproof – making them perfect for showers, bathrooms and wetrooms.



proplas

Fast and easy to fit, with 13 stylish decors to choose from – Proplas panels are ideal for the walls or ceiling of any room. Pick the patterns and textures that suit your style and create the design you're looking for.







Our new easy-fit shower kits are designed for two sided shower enclosures – making it quick, convenient and easy with everything required for assembly supplied in a handy 1250mm square box.






of matt or satin finish, providing all the great looks of traditional tiling without the mess and maintenance – simply perfect!



WELCOME TO WALL TO WALL Waterproof Style





The 10mm thick cellular PVC structure of Splashpanel ensures the panels are hardwearing yet lightweight. The 100% waterproof panels create a fashionable and functional wall covering that's ideal for shower enclosures, bathrooms and wetrooms. Smooth and easy to clean, with no grout lines, the Splashpanel hygienic, non–porous surface provides excellent protection against bacteria and stains and is mould resistant too.

















The 10mm thick panels are 2400mm high and available in both 1000mm and 1200mm widths. They are easy to cut to size and fit by simply bonding to a flat subsurface or timber batten frame for a perfect finish.

Samples can be ordered at www.panelstyle.co.uk or by emailing info@panelstyle.co.uk



EASY-FIT SHOWER KITS FOR PRACTICAL, ATTRACTIVE





Style



Our NEW easy—fit Splashpanel shower kits are designed for two sided shower enclosures and are suitable for areas up to 1200mm wide and 2532mm tall — the panels can be trimmed to accommodate any size. They're quick and easy to fit with a tongue and groove system and come complete with either a colour matched or silver corner seal and end caps for a professional finish that is 100% waterproof. Choose from 4 different designs, each with a co—ordinating border.

























Splashpanel easy–fit shower kit panels are 10mm thick and come complete with all the trims required for an expert finish every time — everything you need (excluding silicone and adhesive) for assembly is supplied in a handy 1250mm square box that's easy to transport and store.



SANDSTONE (MATT) SPLK01 Colour matched trims



CLASSIC MARBLE (MATT)
SPLK02
Silver trims



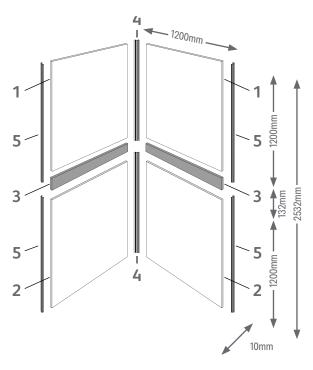
MILANO GREY (MATT) SPLKo₃ Colour matched trims



ARCTIC SPARKLE (GLOSS) SPLK04 Silver trims

Splashpanel shower kit sizes

4 kit designs with co-ordinating border



Each kit includes:

- 1. Top PVC panels x 2
- 2. Bottom PVC panels x 2
- 3. Centre decorative band section x 2
- 4. Internal corner trim x 2
- 5. Panel edge / end caps x 4

TRANSFORM EVERY SURFACE IN Style
















With contemporary designs including sparkles and marbles, plus tactile matt textures and light reflecting high gloss finishes, Proplas creates a stylish look in any setting including bathrooms, kitchens and utility rooms. Proplas panels are ideal for walls and ceilings and can be simply fixed over existing surfaces like tiles or Artex. Note ceiling downlighters are not a problem with Proplas, as the product can withstand up to 60 degrees heat. Renovation and refurbishment made fast and easy.
















Proplas tongue and groove panels measure 8mm thick x 250mm wide x 2700mm long and come in packs of 4 which give a coverage of 2.7m², please note any variations are detailed below. All that's needed for fitting are a few simple joinery skills.

Samples can be ordered at www.panelstyle.co.uk or by emailing info@panelstyle.co.uk



BLACK SPARKLE HIGH GLOSS PR13

Proplas panel sizes



*Available in 4 metre lengths **395mm wide

***10mm thick

CREATE A STUNNING LOOK WITH TILE Style

All the style of tiles – without the cost, fussy fitting, mess and maintenance. The Proplas tile range is a great value, great looking solution that's quick and easy to install. Ideal in wet and dry areas, it is 100% waterproof and available in two styles with a choice of either matt or satin finish. The surface is warmer than tiles and is durable, hygienic and very easy to clean.

The matt panels combine the latest trends for tactile materials, organic colours and natural stones, offering 6 contemporary matt finish decors, all with a realistic grout line.

The satin panels are wider and feature both a small and large format tile design, available in on—trend grey and rich neutral tones. Each panel has a smooth satin finish with a bevelled edge to mirror the appearance of real tiles.


























Proplas matt panels measure 8mm thick x 250mm wide x 2800mm long and come in packs of 4 giving coverage of 2.8m². Due to the staggered effect of the installed product, the average usable panel coverage is between 2.4m² and 2.6m².



Samples can be ordered at www.panelstyle.co.uk **MATT** or by emailing info@panelstyle.co.uk



TRAVERTINE PRT4



GREY MARBLE



SILVER TRAVERTINE



STONE BEIGE



STONE GREY PRT1



STONE GRAPHITE PRT3

Matt panel sizes



Tile size: 400x250mm



Proplas satin panels measure 8mm thick x 400mm wide x 2700mm long and come in packs of 5 giving coverage of $5.4m^2$. Due to the staggered effect of the installed product, the average usable panel coverage is between $5.0m^2$ and $5.2m^2$.



Samples can be ordered at www.panelstyle.co.uk or by emailing info@panelstyle.co.uk





NEW

ANTHRACITE LARGE TILE PRTBAL1

SMOKED GREY SMALL TILE



BEIGE LARGE TILE PRTBAL2



SMOKED GREY LARGE TILE PRTBAL3

Satin panel sizes



TECHNICAL INFORMATION

Fixing Options

PanelStyle PVC waterproof panelling is fixed by adhering the panels to an appropriately sound, flat and plumb subsurface. If the subsurface is uneven then a timber batten frame should be installed to create a suitable subsurface to adhere to. Full installation instructions are supplied with all products and are also available to download from www.panelstyle.co.uk

Care & Maintenance

All PanelStyle PVC waterproof panelling is more hygienic and easier to maintain than tiles. The non-porous surface provides excellent protection against bacteria and stains. PanelStyle anti-bacterial cleaner kills germs and keeps hard surfaces clean without scratching. Please note: abrasive cleaners and bleaches MUST NOT be used on any PanelStyle product.

5 Year Warranty



PanelStyle PVC waterproof panels carry a 5 year residential/domestic warranty against manufacturing defects. A full copy of the warranty is available to download from www.panelstyle.co.uk. Note installation of the product must be in accordance with the fitting instructions supplied as incorrect installation will void the warranty.

Fire Rated



Adhesive/Sealant

Sealant White 310ml

Sealant Clear 310ml

Adhesive 310ml

Fire Rating tested to BS EN 13501-1:2007 achieving and F.R. classification of C,S3,D0.

| | Colour | Length | Splashpanel* | Proplas** inc. Tile |
|----------------------|-----------------------------|--------|-------------------|---------------------|
| | Coloui | Length | Accessory Code | Accessory Code |
| End Cap | | | | |
| | Silver | 2700mm | SPACENDCSILV0000 | PRACENDCSILV00000 |
| | Silver | 4000mm | - | MSIPSILVERZZ08040 |
| | White | 2700mm | SPACENDCWHIT0000 | PRACENDCWHIT00000 |
| | White | 4000mm | - | MSIPWHITEZZZ08040 |
| | Black | 2700mm | SPACENDCBLAC0000 | PRACENDCBLAC00000 |
| Internal Corner | | | | |
| | Silver | 2700mm | SPACINCOSILV0000 | PRACINCOSILV00000 |
| | Silver | 4000mm | - | MSIPSILVINC000040 |
| | White | 2700mm | SPACINCOWHITE0000 | PRACINCOWHIT00000 |
| | White | 4000mm | - | MSIPWHITINC000040 |
| | Black | 2700mm | SPACINCOBLAC0000 | PRACINCOBLAC00000 |
| External Corner | | | | |
| | Silver | 2700mm | SPACEXCOSILV0000 | PRPAEXCOSILV00000 |
| | White | 2700mm | SPACEXCOWHIT0000 | PRACEXCOWHIT00000 |
| | Black | 2700mm | SPACEXCOBLAC0000 | PRACEXCOBLAC00000 |
| H Joint | | | | |
| | Silver | 2700mm | SPACHJOISILV0000 | PRACHJOISILV00000 |
| | White | 2700mm | SPACHJOIWHIT0000 | PRACHJOIWHIT00000 |
| | Black | 2700mm | SPACHJOIBLAC0000 | PRACHJOIBLAC00000 |
| Ceiling Mould/Scotia | | | | |
| | Silver | 2700mm | - | PRACCEMOBLAC00000 |
| | White | 2700mm | - | PRACCEMOSILV00000 |
| | Black | 2700mm | - | PRACCEMOWHIT00000 |
| Cleaner | | | | |
| Parellyin | PanelStyle Superclean 750ml | | | SPACCLE750ML00000 |

MSSWGUNAC3ZZ0000

MSSWSILIWHIT50000 MSSWSILITRAN5000

^{*}Trims are only required for use with standard Splashpanel. Easy-fit shower kits include trims.

^{**}For Proplas Silver Black Embedded Decor, use Splashpanel 2700mm long trims.

PanelStyle



Whilst every care has been taken to ensure that the information included in this document was accurate at the time of printing, we reserve the right to change product specifications at any time without prior notice. The photographs reproduced in this publication are within the constraints of the printing process and are not to be used for matching purposes. All photographs are used for approximate representation only and may not show the actual products on offer. E&OE.

