



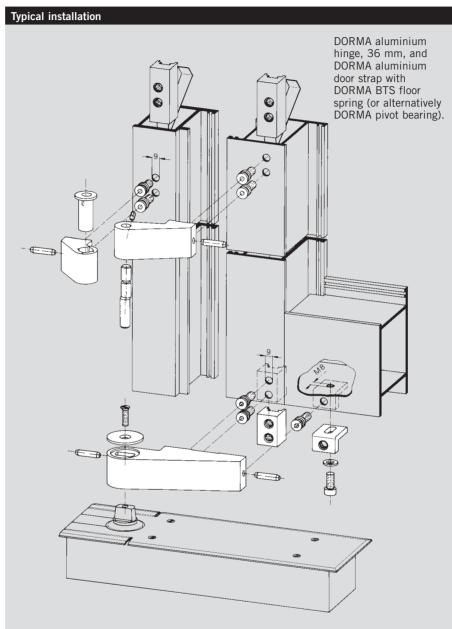
Floor Spring Accessories

DORMA BTS Accessories

For single action aluminium doors

Aluminium door straps

- For flush-closing single action aluminium doors of various types
- Door width up to 1200 mm, door weight up to 120 kg
- Non-handed
- Easy to fix no milling or routing necessary, only 4 holes to drill
- Fast and simple installation with lock-pin arrangement
- Robust and secure installation with backplates and reinforcing angle bracket on door strap
- Steel insert press-fitted in aluminium door strap gives close tolerance connection to spindle.



DORMA aluminium door strap Art. No. 7459

Silver (EV 1, Euras C-0): Order No. 45010409

Dark bronze (DB 4, Euras C-34): Order No. 45010709

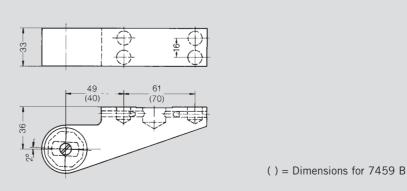
Special colours on request.

DORMA aluminium door strap Art. No. 7459 B

Silver (EV 1, Euras C-0): Order No. 45010482

Dark bronze (DB 4, Euras C-34): Order No. 45010782 Special colours on request.

For further details and aluminium hinges, see our brochure entitled "DORMA LM hinges" with ordering guide.





Drill jig for aluminium hinges

For standard hinges (9 mm dia.), for IK (insulated construction) hinges (11 mm dia.) and also for 2 and 3-part hinges; indicate dimensions x and y or the profile.

Universal drill jig for aluminium door strap

Art. No. 7459 L Adjustable to suit various profile systems; for normal doors (9 mm dia.) and also for insulated doors, external fixing (11 mm dia.). Standard design: Order No. 45090074 B-type: Order No. 45090075

Universal drill jig for direct screw-fixing of aluminium door strap

Art. No. 7459 L/D Adjustable to various profile systems for direct fixing; for normal doors (9 mm dia.) and also for insulated doors, external fixing (11 mm dia.). Standard design: Order No. 45090077 B-type: Order No. 45090078

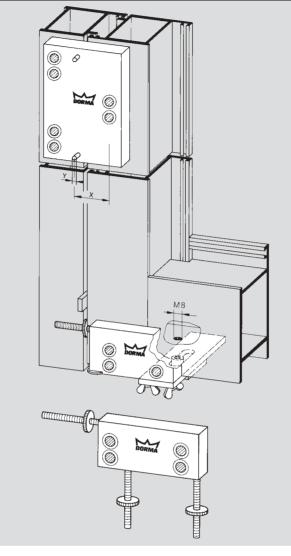
Door strap

Art. No. 7456/1 Drop forged steel; adjustable to various profile systems, non-handed. Order No. 45010006

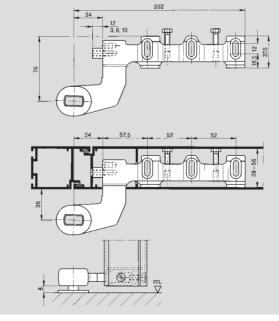
Cover caps

See pages 4 and 5, Art. No. 7481 and 7482.









For flush-closing doors

Top centres

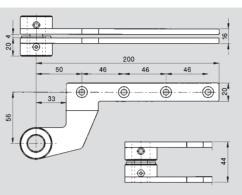
Art. No. 7411 K/56 Zinc-plated steel; with eccentric pin and bush for adjustment after hanging the door; non-handed. Order No. 45300016

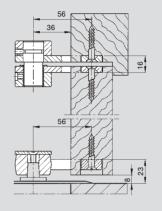
Door strap

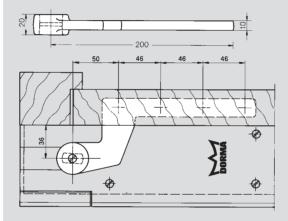
Art. No. 7411/56 Drop forged steel, zinc-plated. Order No. 45010003

Top washer for door strap

Art. No. 7432 Stainless steel Order No. 45090030









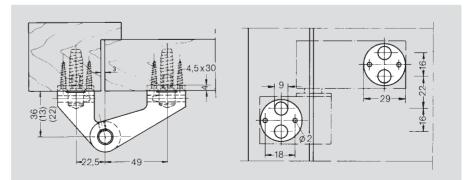
for top centres and door strap

Order No. for cover caps				
for top centres,	for doo	r strap,		
two parts	single			
	LH (ISO 6)	RH (ISO 5)		
45500301	45055300	45051300		
45500401	45055400	45051400		
45500701	45055700	45051700		
	Order No for top centres, two parts 45500301 45500401	Order No. for cover caps for top centres, two parts Sin LH (ISO 6) 45500301 45055300 45055400		

LM pivot hinges with fixing for non-rebated timber doors

Offset in mm	Art. No.
36	A-36.10
22	A-22.10
13	A-36.10 A-22.10 A-13.10

For order number, see LM hinge brochure





For rebated doors

Top centres

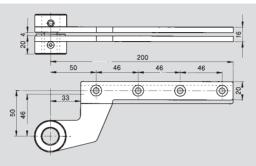
Art. No. 7411 K/46 Zinc-plated steel; with eccentric pin and bush for adjustment after hanging the door; handed. LH (ISO 6) door Order No. 45305015 RH (ISO 5) door Order No. 45301015

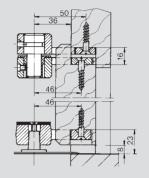
Door strap

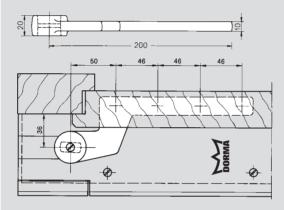
Art. No. 7411/46 Drop forged steel, zinc-plated. Order No. 45010000

Top washer for door strap

Art. No. 7432 Stainless steel Order No. 45090030





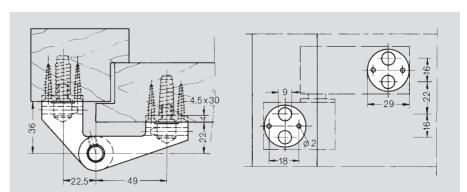


Cover caps for top centres and door strap

Туре	Order No. for cover caps					
	for top c	entres,	for door	r door strap,		
	two p	arts	single			
	LH (ISO 6)	RH (ISO 5)	LH (ISO 6)	RH (ISO 5)		
Die cast aluminium						
Art. No. 7484/7482						
Mill finish	45505300	45501300	45055301	45051301		
Silver (EV 1, Euras C-O)	45505400	45501400	45055401	45051401		
Dark bronze (DB 4, Euras C-34)	45505700	45501700	45055701	45051701		

LM pivot hinges with fixing for over-rebated timber doors For order number, see LM hinge brochure

Drill jig for flush closing and over-rebated doors Dimension x = 50.5 mm, Dimension y = 3 mm



For single action steel doors

Weld-on accessories

Top centres Art. No. 7431 K Steel, primed; with eccentric pin and bush for adjustment after hanging the door; non-handed. Order No. 45300012

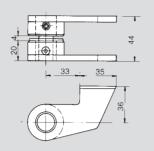
Door strap

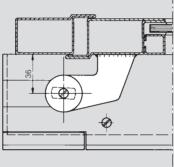
Art. No. 7431 Drop forged steel, primed Order No. 45010005

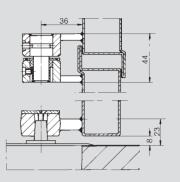
Top washer for door strap Art. No. 7432

Stainless steel Order No. 45090030

Cover caps see pages 4 and 5







Weld-on accessories

Top centres Art. No. 7441 K Steel, primed; with eccentric pin and bush for adjustment after the door is hung; nonhanded. Order No. 45300014

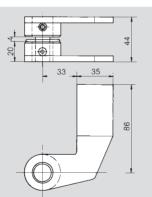
Door strap

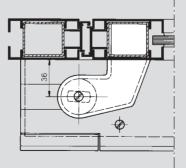
Art. No. 7441 Drop forged steel, primed Order No. 45010007

Top washer for door strap

Art. No. 7432 Stainless steel Order No. 45090030

Cover caps see pages 4 and 5

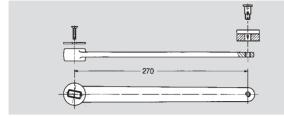








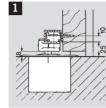
For butt hung doors




Swing lever Art. No. 7451 N Drop forged steel, including top washer 7432. Order No. 45090070

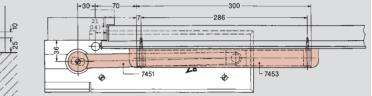


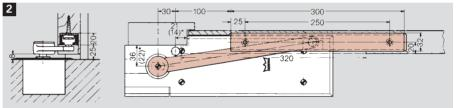
()* = Offset for non-rebated doors

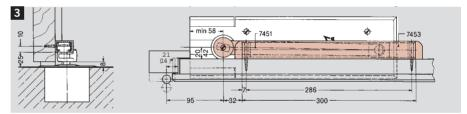


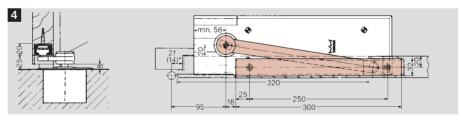


Guide housing Art. No. 7453 N Aluminium, anodised, silver (EV 1, Euras C-0). Order No. 45090053









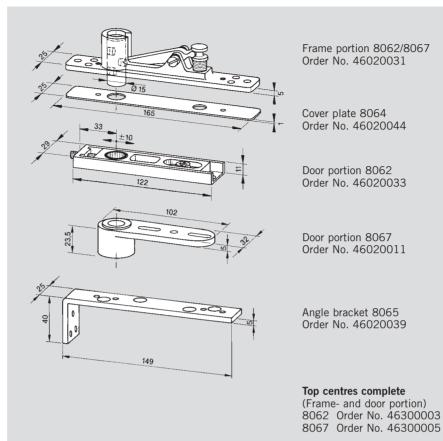
1) Set door stop at maximum door
opening. Owing to the differing
pivot points of the floor spring
and hinges, the backcheck is
activated earlier, i.e. at an
opening angle less than 85°.
This type of installation reduces
the floor spring's power. To
minimise this effect, make
sure that the door is correctly
hung and free-running on its
hinges. Detailed installation
drawing available on request.

Max. opening angle, backcheck activation angle and hold-open angle										
Instal-			Door thickr			ness in mm				
lation			Over-rebated door			Flush closing door				
			39	50	60	70	39	50	60	70
1			100				100			
2	Door opening ¹) in °, max.		100				100			
3	Door opening 7 in , max.		125	116	108	102	114	105	98	92
4			135	137	140	140	132	135	135	120
1	Hold-open for BTS 80, and backcheck for BTS 75 and BTS 80 in °		78			78				
2			85			85				
3			60			60				
4			52			52				
1	Hold-open for BTS 75 in °	105		(95			10	00	
2	for following settings in °			ç	90			ç	90	
3	for following settings in	105	83	85	87	90	86	90	92	95
		120	102	105	107	112	108	111	115	120
4		105	73	75	77	79	76	78	80	83
		120	90	93	95	98	95	100	102	105

For steel, aluminium and timber doors

Adjustable top centres

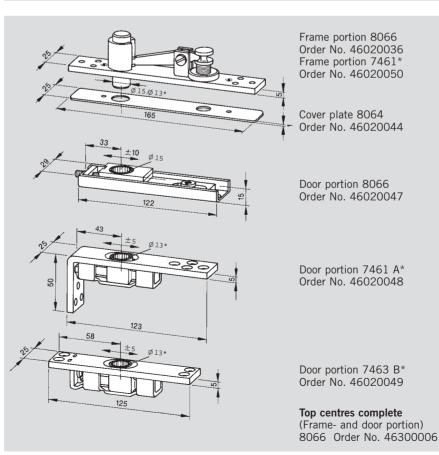
(die cast aluminium) comprising an frame portion with adjustable pin for deep profiles up to max. 20 mm, and door portion with needle bearing (8067 with plastics bearing). For deeper profiles, the top centre assembly can be supplied with pins extended by 10 mm or 20 mm.



Adjustable top centres (steel)

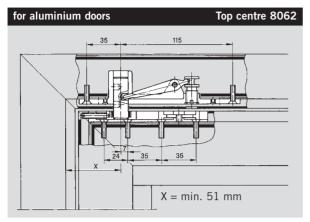
comprising an frame portion with adjustable pin for deep profiles up to max. 16 mm, and door portion with needle bearing. For deeper profiles, the top centre assembly can be supplied with pins extended by 10 mm or 20 mm.

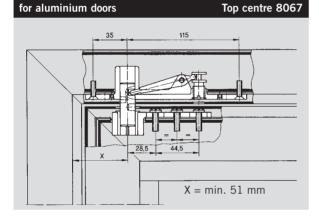
* For door portions 7461 A and 7463 B, use frame portion 7461 with 13 mm dia. pin.

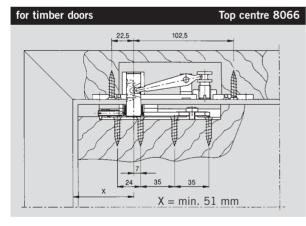


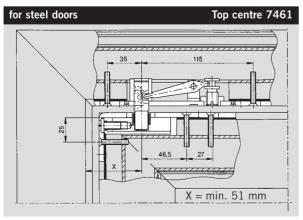


Typical installations

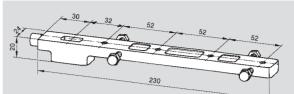






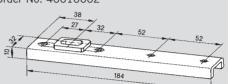


Bottom straps



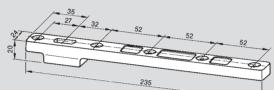
Universal bottom strap

Art. No. 7422 Drop forged steel, zinc-plated; adjustable to various frame profiles. Order No. 46010002



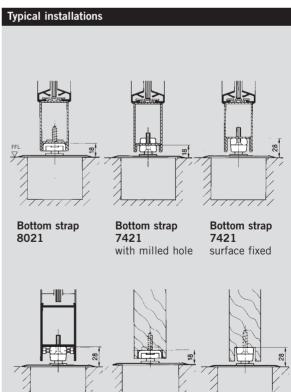
Bottom strap

Art. No. 8021 Zinc-plated steel; for door weights up to 100 kg. Order No. 45010410



Bottom strap

Art. No. 7421 Drop forged steel, zinc-plated for door weights up to 300 kg. Order No. 46010001



Bottom strap 7422 8021 7421 **Pivot bearings**

Pivot bearings

Floor pivot bearing

Floor pivot beairng Art. No. 7471 K with thrust roller bearing, load capacity max. 200 kg. Order No. 45070001

Also available to special order with extended spindles in increments of 5 mm up to max. 50 mm.

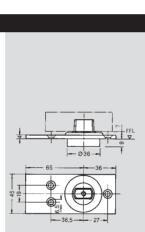
Art. No. 7471 AX with angular contact roller bearing, load capacity max. 300 kg. Order No. 45070002

Cover plate 7471 K/AX

Floor pivot bearing

Floor pivot bearing Art. No. 7475 AX with angular contact roller bearing, load capacity max. 300 kg. Order No. 45070003

Also available in stainless steel. Art. No 8560 GE Order No. 65540059



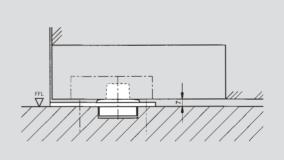
85

 (\bullet)

85

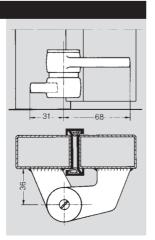
Typical installation

Typical installation



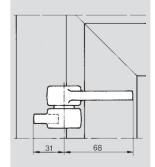
Weld-on hinge

Weld-on hinge Art. No. 7472 K with thrust roller bearing, load capacity max. 200 kg, and door strap 7431 (see page 6) non-handed, bearing can be inserted from either side. Order No. 45070011



Weld-on hinge

Weld-on hinge Art. No. 7472 M Used as intermediate pivot and upper hinge; with eccentric pin and bush for adjustment after hanging the door; non-handed bearing can be inserted from either side. Order No. 45900008

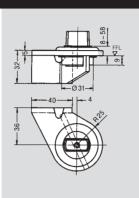




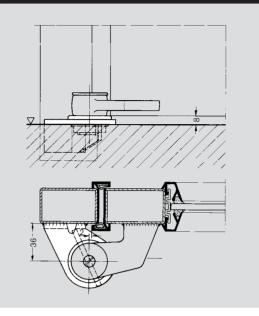
Weld-on pivot bearing

Weld-on pivot bearing Art. No. 7474 K with thrust roller bearing, load capacity max. 200 kg, and welded-on reinforcing plate. LH (ISO 6) door: Order No. 45075007 RH (ISO 5) door: Order No. 45071007 AX model available on request (300 kg capacity)

Also available to special order with extended spindles in increments of 5 mm up to max. 50 mm.



Typical installation



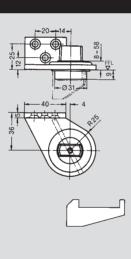
Screw-on pivot bearing

Screw-on pivot bearing Art. No. 7473 K with thrust roller bearing, load capacity max. 200 kg, and reinforcement plate supplied loose. Suitable for timber, steel and aluminium doors. LH (ISO 6) door: Order No. 45075005 RH (ISO 5) door: Order No. 45071005

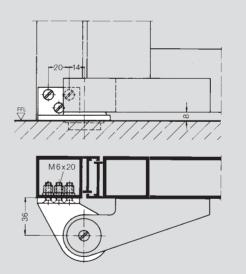
Also available to special order with extended spindles in increments of 5 mm up to max. 50 mm.

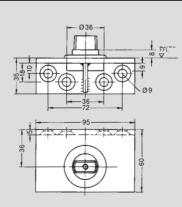
Screw-on pivot bearing

Screw-on pivot bearing Art. No. 7476 AX with angular-contact roller bearing, load capacity max. 300 kg. Order No. 45070012



Typical installation







DORMA

Spindle inserts

Spindle inserts, zinc-plated, for DORMA BTS floor springs

Length in mm	Order No.
Standard	45200401
+ 5	45200402
+ 7.5	45200403
+ 10	45200404
+ 12.5	45200419
+ 15	45200405
+ 20	45200406
+ 25	45200407
+ 28	45200414
+ 30	45200408
+ 35	45200409
+ 40	45200410
+ 45	45200411
+ 50	45200412

Special types available on request:

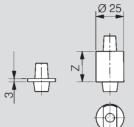
e.g. flat-tapered with 3° offset. Square spindle and other spindle inserts for non DORMA accessories.

Sealing compound

DORMA sealing compound 2300 0.5 kg Order No. 45090011

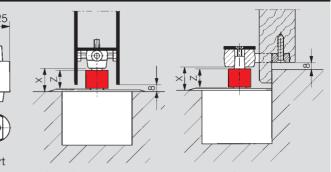
Cement boxes

for floor springs	Order No.
DORMA BTS 80	45090056
DORMA BTS 75	45090057
DORMA BTS 84	81000001



Typical applications

Extended spindle insert Spindle Extension Dimension "**X**" – (standard 8 mm) (Door clearance) **Z** – 3 mm



NOTE: Closer and bottom strap must be installed per fixing instructions for door clearances shown to be valid. Closers with extended spindle inserts are used with thresholds, carpeted floors, terazzo pans or in cases where more clearance between door and floor is required. Surface finish: Zinc plaed.

