



CMR Electrical Ltd Bolton House Five Chimneys Lane Hadlow Down East Sussex TN22 4DX Tel: 01825 733600

BREEAM WAT 03 compliant Automatic PIR based WC water shutoff system Type BPIR

The system consists of an infra-red controller and one or more motorised ball valve. The BPIR is designed to turn off the water flow during non-occupied periods in areas such as changing rooms, WC, or any wet area thereby limiting the risk of water damage or wasted water due to leaks, taps being left On or toilet system overflow. The system operates by opening a water valve, allowing water to flow into the protected area when a person enters the room and turned off when the system senses that the room has been empty for a set period of time. Valve sizes between 15mm to 32mm can be fitted and up to three valves can be controlled. Any number sensors can be used to ensure full coverage.

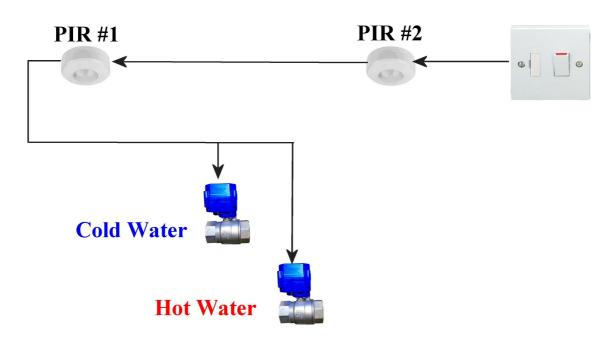


Features


- ▲ 230VAC PIR no need for external power supplies or equipment
- Wall or ceiling PIR sensors are available
- Non occupancy valve turnoff periods settable between 5 second and 15 minutes
- Any number of PIR sensors can be connected together
- betection range 6m at a height of 2.5m
- A PIR can also be used to turn of the lighting
- ▲ Efficient Low power shutoff valves
- Shutoff valves only run warm, some other solenoid valves can reach 95°C
- Shutoff valves can be fitted to the pipe in any direction or orientation.
- A Zero flow or water pressure loss, suitable for power showers

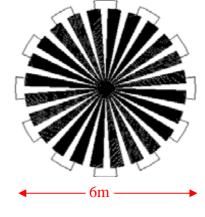


Connection Detail



Coverage per PIR Sensor





Specification

Mounting Size Colour Input power Detection Range Power termination Available Water shutoff Valve sizes Water valve voltage Minimum / Maximum valve water pressure Water flow and pressure loss through water valve Delay period to water shutoff IP Rating Ceiling and wall 105mm diameter x 50mm White 50 Hz single phase 230VAC +/- 10% Up to 6, diameter at 2.5m mounting height L, E & N terminal block ½, ¾, 1, 1 ¼ & 1 ½ 230VAC normally closed powered open. ½", ¾", 1"= 0 bar– 20 bar , 1 ¼" & 1 ½" = 16 bar None 5 second to 15 minutes IP 44