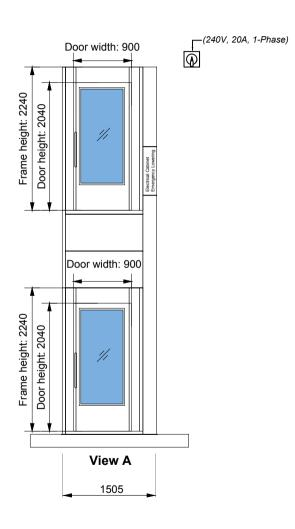
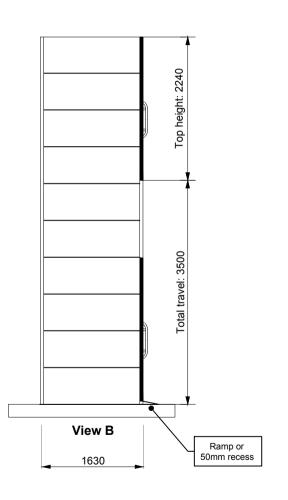
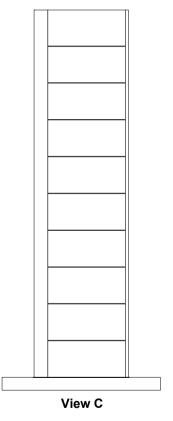

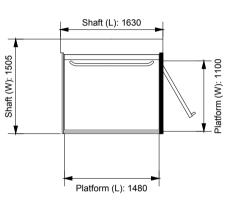
# TYPICAL DRAWING FOR INFORMATION ONLY

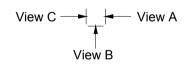












## **Generic Drawing of Commercial Platform Lift**

Arrangement drawing, open front configuration, 2 floor

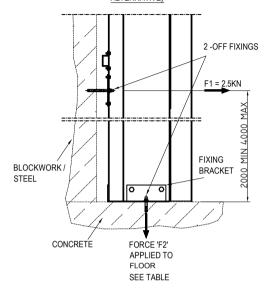
Revision:	Initial Issue	Model:	Commercial
Date:	01/04/2020	Status:	Generic Drawing

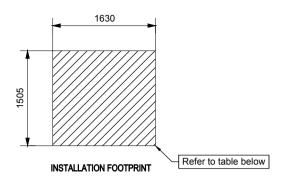
Invalifts Limited 6 Falcon Park, Claymore Tame Valley Ind Est Tamworth, B77 5DQ

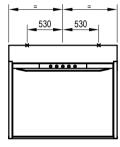


# BUILDING REQUIREMENTS AND LOADINGS INFORMATION

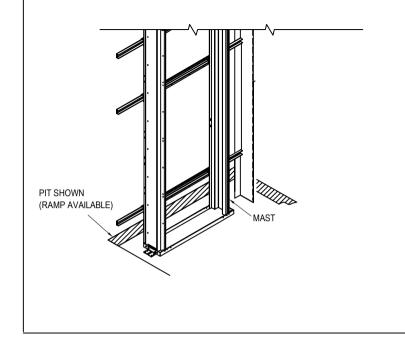
FIXING OF SUPPORTING MAST TO WALL (ELSE L-BRACKET FIXING IS AVAILABLE AS AN ALTERNATIVE)





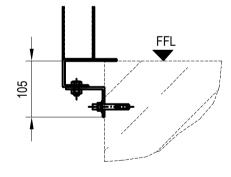


MAST FIXING POSITIONS

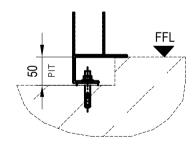


#### MAXIMUM FORCES BY TRAVEL

TRAVEL (m)	FLOOR LOADING F2 (kN)	
1	7.8	
2	8.5	
3	9.2	
4	9.9	
5	10.7	
6	11.5	
7	12.0	
8	12.8	
9	13.4	
10	14.2	
11	14.9	
12	15.6	



FIXING OF DOOR FRAME AT UPPER LEVELS



FIXING OF DOOR FRAME AT GROUND FLOOR LEVEL

### **Generic Drawing of Commercial Platform Lift**

Building works & loading detail

Revision:	Initial Issue	Model:	Commercial
Date:	01/04/2020	Status:	Generic Drawing

Invalifts Limited 6 Falcon Park, Claymore Tame Valley Ind Est Tamworth, B77 5DQ

