RWM Glass Crusher

Glass is one of the easiest material streams to recycle, but still UK recycling rates stand at only the 50% mark. Segregation of glass 'waste' at source does of course help the country's green agenda, but organisations can go one step further – and achieve significant cost savings in the process – by crushing their glass on site.

The RWM Glass Crusher with 5:1 compaction ratio can tackle bottles of varying sizes and reduce them to cullet. This quick, easy and safe spacesaving technique reduces the required frequency of glass bottle collections, and therefore keeps more money in our clients' back pockets.

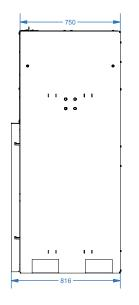
Suitable for 140l and 220l wheelie bins, this is a popular machine with pubs and clubs, restaurants, hotels and even larger recycling centres.

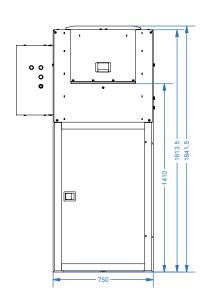
Key Features:

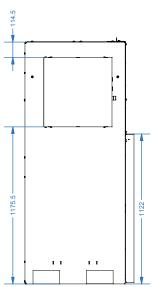
- ▼ Tidy footprint, ideal for size-constrained sites
- ✓ Perfect for handling a wide variety of glass bottles
- ✓ Compatible with 140 and 220 litre wheelie bins
- ✓ Safe and easy to operate
- ✓ A 5:1 compaction ratio means significant space and cost savings.
- ✓ Helps clients improve the UK's glass recycling rates
- ✓ Full operator training provided
- ✓ CE certified
- ✓ Suitable for indoor and outdoor use.

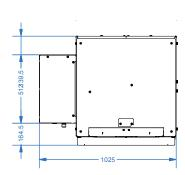






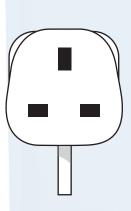






Machine weight	195kg
Compaction ratio	5:1
Compatible with	140l & 220l bins
Power Supply (kW-V-Hz)	13amp 1.5kW-230V-50Hz
Overall Dimensions (H x W x D)	2191 x 1031 x 832mm





Operating Voltage - 220 - 240v.

Frequency - 50hz.

Connector plug fitted – 13amp single phase, standard three pin plug. MCB (Miniature circuit breaker) if fitted – Cat C or above.

Riverside Waste Machinery Ltd

Unit A, 2 Jubilee Court, Wath Lane, Copgrove, Harrogate, North Yorkshire HG3 3TB

T 01423 325 038

F 01423 329 182

W www.wastemachinery.co.uk

E sales@wastemachinery.co.uk

Telephone 01423 325 038

