


# **Ex Enclosure Series (GUBH)**



The JCE range of GUBH explosion proof, windowed enclosures are intended for use in areas made potentially hazardous by the presence of flammable liquids, gases, vapours and dusts (Zones 1, 2, 21 and 22).

Their function is to house a wide range of electrical equipment and devices including terminals, relays, contactors, ammeters, variable speed drives, PLCs and other transmitting/receiving instruments. They can be custom built to exact specification.

#### **Materials and Finish**

**Body & Cover -**

Aluminium alloy, EN AC-42000 (LM25) to BS EN 1706:1998 with less than 0.2% copper content. GUBH3 also available in stainless steel 316 to BS3146 (1975):Pt2:

ANC4BFC.

**Mounting Plate -**Mild steel zinc plated (passivated)

**Locking Screw -**Stainless steel (304)

Window -Heat resistant toughened glass

Finish -Natural. A corrosion resistant

finish is also available.

Earthing -All enclosures are supplied with a 6mm

stainless steel (304) internal and external earth stud as standard. Larger internal

earths can be fitted on request.

# **Ratings and Approvals**

Categories -

Codes -

Ex d IIC T4 / T5 / T6 Gb Ex tb IIIC T130°C / T95°C / T80°C Db

Protection Grade - IP66

Certificate Nos -TRAC12ATEX0013X

IECEx TRC 12.0005X

-40°C to +60°C Temperature -

# **Certification:**







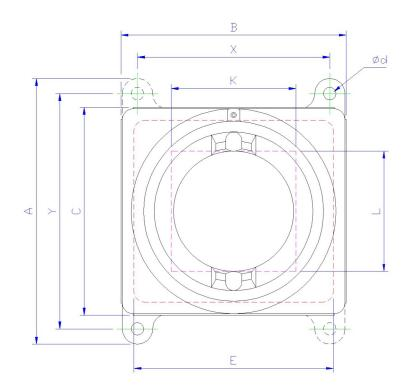


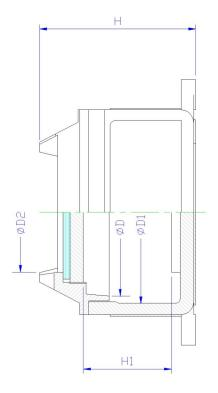






#### **Dimensions**





Enclosure	Overall Dimensions					Internal Dimensions					Mounting			No.	Mtg. Plate		Wt.
Cat. No.	Α	В	С	Н	ØD2	ØD	ØD1	Е	F	H1	Χ	Υ	Ød	Lugs	K	L	Kg
GUBH1	165	125	125	110	60	79	92	96	96	59	100	145	8.5	2	60	65	1.86
GUBH3	220	176	176	130	86	135	142	146	146	70	145	200	10	2	100	105	4.35
GUBH4	298	253	233	175	135	185	197	224	204	93	216	264	14	2	140	135	7.90
GUBH5	353	310	285	240	180	220	240	280	256	150	270	318	14	4	175	160	13.25

### **Entries and Thread Standards**

- Each side of an enclosure will accommodate a varying number of tapped entries.
- Please provide a sketch indicating enclosure required with size and location of each entry.
- Standard thread forms available are ISO Metric M20-M90 and 1/2"- 3" NPT. Restrictions for enclosure type apply.

# **Options**

 Primed and polyester powder coated for added protection against corrosion - available on request.



JCE (Europe) Ltd, East Way, Lee Mill Industrial Estate, Ivybridge, PL21 9LL Tel. +44 (0) 1752 690530

E-Mail: info@jcegroup.com

JCE Group (UK) Ltd, Blackburn Business Park, Aberdeen, AB21 0PS Tel: +44 (0) 1224 798600 E-Mail: info@jcegroup.com

- Details of certification and conformity can be provided on request.
- All products sold subject to our terms and conditions of business.
- Health and Safety at Work Act 1974. In the UK all equipment must be installed and disposed of (as required) within the legislative requirements of the Health & Safety at Work Act 1974.
- We reserve the right to make alterations to the technical data dimensions, weights, designs and product available without notice.
- The illustrations should not be considered legally binding.